

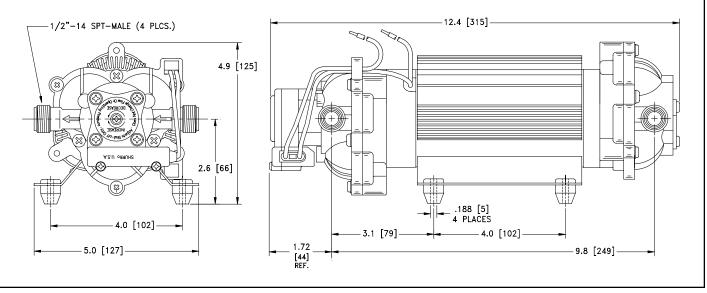
## PRODUCT DATA SHEET MODEL: 4211-035

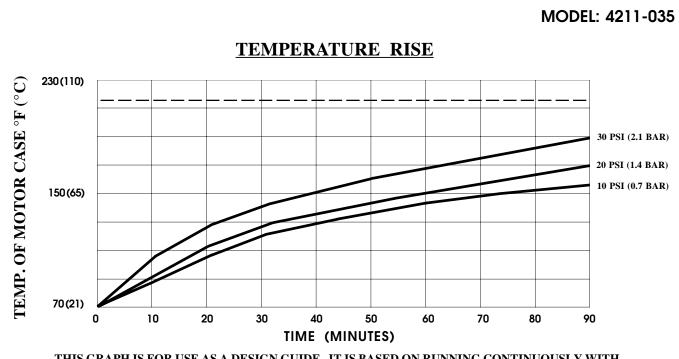
## **SPECIFICATIONS:**

**MODEL NUMBER: 4211-035** PUMP DESIGN: Positive Displacement 3 Chamber Diaphragm Pump CHECKVALVE: (1-Way Operation) Prevents Reverse Flow CAM: 3.0 Degree MOTOR: Permanent Magnet, P/N 11-253-06 **VOLTAGE:** 12 VDC Nominal **PRESSURE SWITCH:** Splash Proof, Adjustable from 30 to 45 PSI (2.1 - 3.1 Bar). Factory Set @ 42 PSI (2.9 Bar) Shut-Off; Turn-On 32 PSI ±5 PSI (2.2 ± .35 Bar) LIQUID TEMPERATURE: 130 Degrees Fahrenheit (54°Centigrade) Max. PRIME: Self-Priming Up To 7 Ft. (2.1 Meters) Vertical, Max. Inlet Pressure 30 PSI (2.1 Bar) **PORTS:** 1/2"-14 Male Parallel Thread and 5/8" Manifolds (shown). **MATERIAL OF CONSTRUCTION: PLASTICS-** Polypropylene VALVES- Viton **DIAPHRAGM-Santoprene** FASTENERS- Stainless Steel **NET WEIGHT:** 7.89 Lbs (3.58 Kg) DUTY CYCLE: Intermittent (See Temperature Rise Chart) TYPICAL APPLICATIONS: Agricultural Transfer/Sprayer

## **DIMENSIONS:**

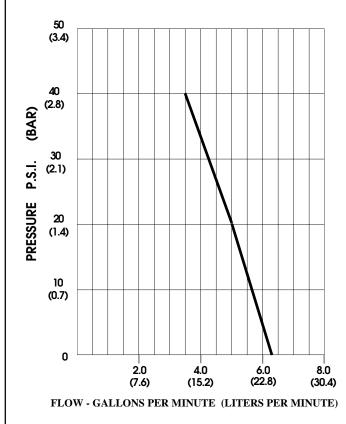
Inches (mm)





THIS GRAPH IS FOR USE AS A DESIGN GUIDE. IT IS BASED ON RUNNING CONTINUOUSLY WITH AN AMBIENT TEMPERATURE OF 70°F (21°C) IN STILL AIR. --- OPERATIONAL LIMIT.

## **TYPICAL PERFORMANCE**



PRESSURE (PSI/BAR)	FLOW (GPM/LIT)	CURRENT (AMPS)	VOLTAGE (VOLTS)
OPEN	6.25/23.5	8.7	12 VDC
10/0.7	5.7/21.6	12.2	"
20/1.4	5.0/19.0	14.5	"
30/2.1	4.3/16.2	16.1	"
40/2.8	3.5/13.2	17.2	

-SPECIFICATIONS SUBJECT TO CHANGE WITHOUT NOTICE. -ALL DATA BASED ON TESTING WITH WATER.