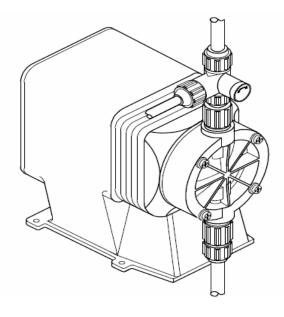


### **Electronic Metering Pumps**

# PARTS IDENTIFICATION SCHEDULE

- Wetted Component Assemblies
- Drive Assemblies
- Control Panel Assemblies
- New Wet End Parts Sheets

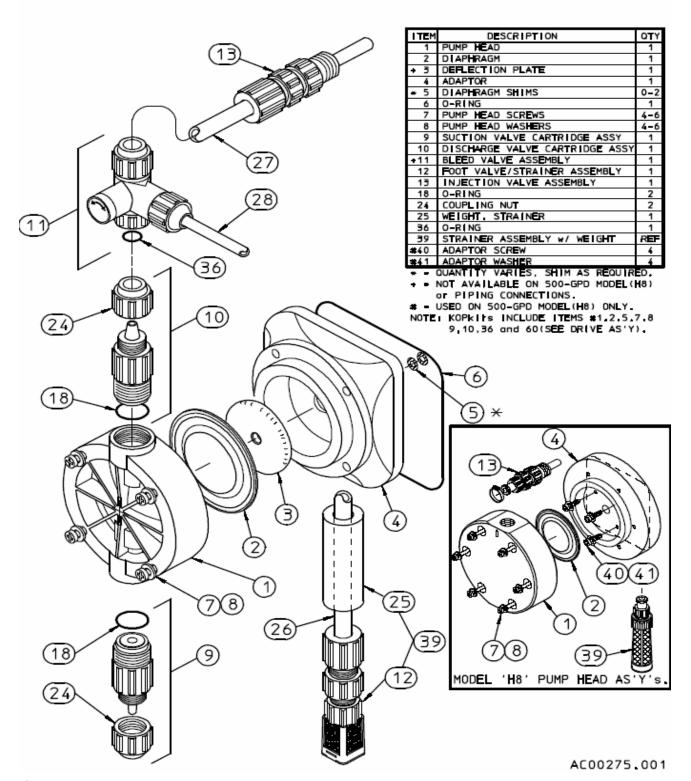




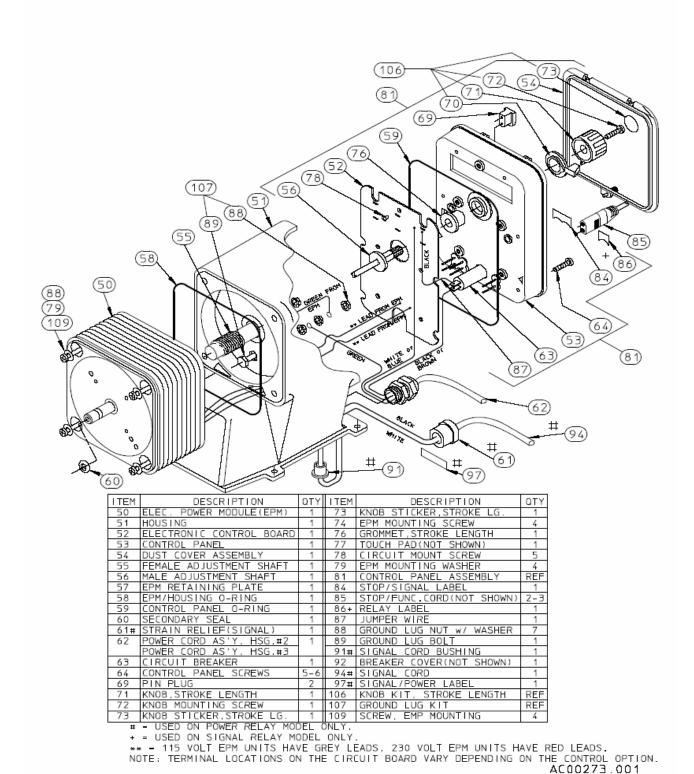
### Parts Identification Schedule Table of Contents

E-Plus, MP, HV and Series E wetted parts Drawing	Page 1
Series MP drive assembly Drawing	Page 2
E-Plus, MP, HV and Series E drive assembly Drawing	Page 3
E-Plus, MP, HV and Series E Parts Lists	Page 4
Series A-Plus, C-Plus, C, E, And E-DC wetted parts Drawing	.Page 10
Series A-Plus, C-Plus, C, E, And E-DC drive assembly Drawing	Page 11
Series A-Plus, C-Plus, C, drive assembly Drawing (external pace)	Page 12
Series A-Plus, C-Plus, C, E, And E-DC Parts Lists	Page 13
Five Function Valve Parts	Page 18
Five Function De-Gas Valve Parts	. Page 20
Parts for the J connection (EXAMPLE: LB64SA-VTCJ-XXX)	Page 21
Wet End Parts Sheets	. Page 23

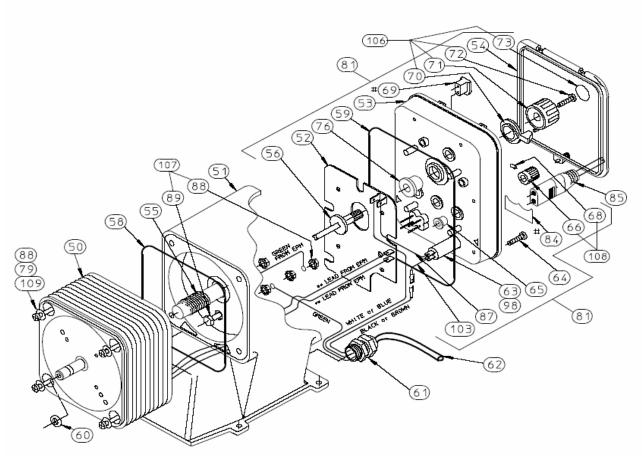
# SERIES MP, E PLUS, HV AND SERIES E WETTED COMPONENT ASSEMBLIES PARTS IDENTIFICATION



## SERIES MP DRIVE ASSEMBLY AND CONTROL PANEL PARTS IDENTIFICATION



### SERIES E PLUS, HV AND SERIES E DRIVE ASSEMBLY AND CONTROL PANEL PARTS IDENTIFICATION



ITEM	DESCRIPTION	QTY	ITEM	DESCRIPTION	OTY
50	ELEC. POWER MODULE(EPM)	1	70	LOCKING TAB	1
51	HOUSING	1	71	KNOB.STROKE LENGTH	1
52	ELECTRONIC CONTROL BOARD	1	72	KNOB MOUNTING SCREW	1
53	CONTROL PANEL	1	73	KNOB STICKER, STROKE LG.	1
54	DUST COVER ASSEMBLY	1	74	EPM MOUNTING SCREW	4
55	FEMALE ADJUSTMENT SHAFT	1	76	GROMMET, STROKE LENGTH	1
	MALE ADJUSTMENT SHAFT	1	77	PANEL LABEL(NOT SHOWN)	1
57	EPM RETAINING PLATE	1	79	EPM MOUNTING WASHER	4
58	EPM/HOUSING O-RING	1	81	CONTROL PANEL ASSEMBLY	REF
59	CONTROL PANEL O-RING	1	#84	STOP/FCTN LABEL	1
60	SECONDARY SEAL	1	#85	STOP/FUNCT.CORD(NOT SHOWN)	2
61	STRAIN RELIEF	1	87	JUMPER WIRE	1
62	POWER CORD AS'Y, HSG.#2	1	88	GROUND LUG NUT w/ WASHER	3
	POWER CORD AS'Y, HSG.#3		89	GROUND LUG BOLT	1
63	FUSE HOLDER	1	98	FUSE	1
	CONTROL PANEL SCREW	5-6	103	LEAD ASS'Y, PWR.CONNECTION	1
65	GROMMET,STROKE RATE/SWITCH	2	106	KNOB KIT, STROKE LENGTH	REF
66	KNOB,STROKE RATE/SWITCH	2	107	GROUND LUG KIT	REF
	KNOB SET SCREW	2	108	STROKE RATE KNOB KIT	REF
	PIN PLUG		109	SCREW, EPM MOUNTING	4

# - THESE ITEMS USED ON EXTERNAL PACING, STOP & 4-20mg/STOP OPTIONS. NOTE: TERMINAL LOCATIONS ON THE CIRCUIT BOARD VARY DEPENDING ON THE CONTROL OPTION.

AC00276.001 14-E-04

### SERIES MP, E PLUS, HV AND SERIES E WETTED COMPONENT ASSEMBLIES PARTS IDENTIFICATION

- \* Digits 3 & 4 are provided in charts for proper model Identification.
- \* More Series E models are shown beginning on page 10

\* Complete model information is published in the price schedule.

Complete model		is published in the price schedule.
PART NO.	QUANTIT	Y MODEL LM, LV, LP, LE (DIGITS 3, 4)
ITEM NO. 1: PUMI	P HEAD (GFPP	PL)
L0200200-FPP	1	Á2, B2, K2 (STANDARD)
L0200300-FPP	1	A3, B3, D3, K3 (STANDARD)
L0200400-FPP	1	B4, D4, E4, F4, G4, H4
L0200500-FPP	1	G5, H5, K5
L0200600-FPP	1	H6
L0200700-FPP	1	H7, K7
L0200800-PPL	1	H8
L0200900-FPP	1	A2, B2, K2 ("J" HEAD OPTION)
L0201000-FPP	1	A3, B3, D3, K3 ("J" HEAD OPTION)
ITEM NO. 1: PUMI	P HEAD (PVC)	
L0200300-PVC	1	A3, B3, K3 (STANDARD)
L0200400-PVC	1	B4, D4, G4, E4
L0200500-PVC	1	G5, H5, K5
L0200600-PVC	1	H6
L0200700-HPV	1	H7, K7
L0200800-HPV	1	H8
L0200900-PVC	1	A2 (STANDARD AND "J" HEAD OPTION)
L0201000-PVC	1	A3, B3, K3 ("J" HEAD OPTION)
ITEM NO. 1: PUMP	HEAD (SAN)	
L0200300-SAN	1	A3
L0200400-SAN	1	B4, E4
L0200500-SAN	1	G5
L0200600-HSN	1	H6
L0200700-HSN	1	H7, K7
L0200800-HSN	1	H8
ITEM NO. 1: PUMI	P HEAD (S.S. 3	
L0200200-316	1	A2, B2, K2
L0200300-316	1	A3, B3, D3
L0200400-316	1	B4, D4, E4, F4, G4, H4
L0200500-316	1	G5, H5
L0200600-316	1	H6
L0200700-316	1	H7, K7
ITEM NO. 1: PUMI	<u>P HEAD (PVDF</u>	
L0200200-PVD	1	A2, B2, K2 (STANDARD)
L0200300-PVD	1	A3, B3, D3, K3 (STANDARD)
L0200400-PVD	1	B4, D4, E4
L0200500-PVD	1	G5, H5, K5
L0200600-PVD	1	H6
L0200700-PVD	1	H7, K7
L0200900-PVD	1	A2, B2, K2 ("J" HEAD OPTION)
L0201000-PVD	1	A3, B3, D3, K3 ("J" HEAD OPTION)
ITEM NO. 2: DIAP		La pa va
L0300900-THY	1	A2, B2, K2
L0301000-THY	1	A3, B3, D3, K3
L0301100-THY	1	B4, D4, E4, F4, G4, H4
L0301200-THY	1	G5, H5, K5
L0301300-THY	1	H6
L0301400-THY	1	H7, K7
L0301600-THY	1	H8

### SERIES MP, E PLUS, HV, AND SERIES E WETTED COMPONENT ASSEMBLIES (CONT.) PARTS IDENTIFICATION

More Series E models	are showr	n beginning on page 10
PART NO.	QUANTITY	MODEL LM, LV, LP, LE (DIGITS 3, 4)
<b>ITEM NO. 3: DEFLECTIO</b>	N PLATE	
L2100200-FPP	1	A2, B2, K2
L2100300-FPP	1	A3, B3, D3, K3
L2100400-FPP	1	B4, D4, E4, F4, G4, H4
L2100500-FPP	1	G5, H5, K5
L2100600-FPP	1	H6
L2100700-FPP	1	H7, K7
	Requires P.	/N: L980800-000 EPM Mounting Conversion kit)
L0400200-FPP	1	A2, B2, K2
L0400300-FPP	1	A3, B3, D3, K3
L0400400-FPP	1	B4, D4, E4, F4, G4, H4
L0400500-FPP	1	G5, K5
L0400600-FPP	1	H4
L0400700-FPP	1	H5
L0400800-FPP	1	H6
L0400900-FPP	1	H7, K7
L0401400-PPL	1	[H8
ITEM NO. 5: DIAPHRAGI	· · · · · · · · · · · · · · · · · · ·	
L3900100-000	0-2	ALL MODELS
ITEM NO. 6: EPM/ADAPT	ER O-RING	3
L1500400-NTR	1	A2, A3, B2, B3, B4, D3, D4, E4, F4, G4, G5, K2, K3, K5
L1500600-NTR	1	H4, H5, H6, H7, H8, K7
ITEM NO. 7 & 8: PUMP H	IEAD SCRE	WS AND WASHERS KIT (CONTAINS BOLTS AND WASHERS)
L3900200-000	4	A2, A3, B2, B3, B4, D3, D4, E4, F4, G4, H4, K2, K3
L3900300-000	4	G5, H5, H6, H7, K5, K7
L3900400-000	6	H8
L3900500-000 (S.S. Head Only)	4	A3, B3, D3, B4, D4, E4, F4, G4, H4, K2, K3
L3900600-000 (S.S. Head Only)	4	G5, H5, H6,H7, K5, K7
ITEM NO. 9: SUCTION V		
Refer to the liquid end parts she	ets that begin	on page 23 for the wet end code of your pump or the price schedule
ITEM NO. 10: DISCHARG	E VALVE	ASSEMBLY
Refer to the liquid end parts she	ets that begin	on page 23 for the wet end code of your pump or the price schedule
ITEM NO. 11: BLEED VA	LVE ASSEI	MBLY (STANDARD)
		on page 23 for the wet end code of your pump or the price schedule
<b>ITEM NO. 12: FOOT VAL</b>		
		on page 23 for the wet end code of your pump or the price schedule
		ESSURE VALVE ASSEMBLY
		on page 23 for the wet end code of your pump or the price schedule
ITEM NO. 18: SUCTION/I		
		ALL MODELS
L1501300-HTF L1501300-TFE	1 EACH	ALL MODELS  ALL MODELS
L1501300-1FE L1501300-VTN	1 EACH	ALL MODELS  ALL MODELS
ITEM NO. 24: COUPLING		INCOLLO
		an name 20 for the wat and eads of your number the price ashedule
		on page 23 for the wet end code of your pump or the price schedule
	I OBE WEI	GHT (INCLUDED WITH 39)  MODELS WITH SUCTION TUBING ≤ 1/2" OD
L9906700-000		
ITEM NO. 36: BLEED VA	Т	
L1501200-TFE	1	ALL MODELS
		IER ASSEMBLY WITH WEIGHT
Refer to the liquid end parts shee	ets that begin	on page 23 for the wet end code of your pump or the price schedule

<sup>\*</sup>For pumps with the J head option refer to page 21

### SERIES MP,E PLUS, HV, AND SERIES E DRIVE ASSEMBLY AND CONTROL PANEL PARTS IDENTIFICATION

	E models are show		
PART NO.		VOLTAGE	MODEL LM, LP, LE, LV (DIGITS 3, 4)
	ADAPTER SCREW		
L9802600-188	4	H8 ONLY	
	ADAPTER WASHER	LIO ONIL V	
L9802800-188 ITEM NO. 50:	EDM 4	H8 ONLY	
L0100100-115	1	115V	A2, A3, B2, B3, B4, K2, K3
L0100100-113	1	230V	A2, A3, B2, B3, B4, K2, K3 A2, A3, B2, B3, B4, K2, K3
L0100200-115	1	115V	D3, D4, E4
L0100200-230	1	230V	D3, D4, E4
L0100300-115	1	115V	F4, G4, G5, K5
L0100300-230 L0100400-115	1 1	230V	F4, G4, G5, K5 H4, H5, H6, H7 <b>(EXCEPT LVH7)</b> , K7
L0100400-115 L0100400-230	1	115V 230V	H4, H5, H6, H7 (EXCEPT LVH7), K7
L0100700-115	1	115V	LVH7, H8
L0100700-230	1	230V	LVH7, H8
ITEM NO. 51:	HOUSING		
L0500100-080	1	-	H4, H5, H6, H7, H8, K7
L0501100-040	1	-	A2, A3, B2, B3, B4, D3, D4, F4, K2, K3
L0501100-080	1	-	E4, G4, G5, K5
ITEM NO. 52: L0700701-125	ELECTRONIC CONT		
L0700701-125 L0700702-125	1 1	115V 230V	K2, K3
L0707501-150	1	115V	F4, G4, K5, G5
L0707502-150	1	230V	F4, G4, K5, G5
L0707601-200	1	115V	H4, H5, H6, H7,, K7
L0707602-200	1	230V	H4, H5, H6, H7, K7
L0709401-220 L0709402-220	1 1	115V 230V	H8
			ANDARD (LP & LV ONLY)
L0700101-125	1	115V	A2, A3, B2, B3, B4, D3, D4, E4, K2, K3
L0700102-125	1	230V	A2, A3, B2, B3, B4, D3, D4, E4, K2, K3
L0700501-150	1	115V	F4, G4, G5, K5
L0700502-150	1	230V	F4, G4, G5, K5
L0700501-200	1	115V	H4, H5, H6, H7,(EXCEPT LVH7), K7
L0700502-200 L0709101-220	1	230V 115V	H4, H5, H6, H7,(EXCEPT LVH7), K7
L0709101-220	1	230V	LVH7, H8
	ELECTRONIC CONT		T/STOP (LP & LV ONLY)
L0700201-125	1	115V	A2, A3, B2, B3, B4, D3, D4, E4, K2, K3
L0700202-125	1	230V	A2, A3, B2, B3, B4, D3, D4, E4, K2, K3
L0700801-150	1	115V	F4, G4, G5, K5
L0700802-150 L0700801-200	1	230V	F4, G4, G5, K5
L0700801-200		115\/	
	1 1	115V 230V	H4, H5, H6, H7,(EXCEPT LVH7), K7
	1 1	230V	H4, H5, H6, H7,(EXCEPT LVH7), K7
L0709301-220 L0709302-220	1 1	230V 115V 230V	H4, H5, H6, H7, (EXCEPT LVH7), K7 LVH7, H8 LVH7, H8
L0709301-220 L0709302-220 ITEM NO. 52:	1 1	230V 115V 230V ROL BOARD - 4-2	H4, H5, H6, H7, (EXCEPT LVH7), K7 LVH7, H8 LVH7, H8 20mA/STOP (LP & LV ONLY)
L0709301-220 L0709302-220 <b>ITEM NO. 52:</b> L0700401-125	1 1	230V 115V 230V <b>ROL BOARD - 4-2</b> 115V	H4, H5, H6, H7, (EXCEPT LVH7), K7 LVH7, H8 LVH7, H8 20mA/STOP (LP & LV ONLY) A2, A3, B2, B3, B4, D3, D4, E4, K2, K3
L0709301-220 L0709302-220 <b>ITEM NO. 52:</b> L0700401-125 L0700402-125	1 1	230V 115V 230V <b>ROL BOARD - 4-2</b> 115V 230V	H4, H5, H6, H7, (EXCEPT LVH7), K7 LVH7, H8 LVH7, H8 20mA/STOP (LP & LV ONLY) A2, A3, B2, B3, B4, D3, D4, E4, K2, K3 A2, A3, B2, B3, B4, D3, D4, E4, K2, K3
L0709301-220 L0709302-220 <b>ITEM NO. 52:</b> L0700401-125 L0700402-125 L0700901-150	1 1 ELECTRONIC CONT 1 1 1	230V 115V 230V <b>ROL BOARD - 4-2</b> 115V 230V 115V	H4, H5, H6, H7, (EXCEPT LVH7), K7 LVH7, H8 LVH7, H8 20mA/STOP (LP & LV ONLY) A2, A3, B2, B3, B4, D3, D4, E4, K2, K3 A2, A3, B2, B3, B4, D3, D4, E4, K2, K3 F4, G4, G5, K5
L0709301-220 L0709302-220 <b>ITEM NO. 52:</b> L0700401-125 L0700402-125 L0700901-150 L0700902-150	1 1	230V 115V 230V <b>ROL BOARD - 4-2</b> 115V 230V 115V 230V	H4, H5, H6, H7, (EXCEPT LVH7), K7 LVH7, H8 LVH7, H8 20mA/STOP (LP & LV ONLY) A2, A3, B2, B3, B4, D3, D4, E4, K2, K3 A2, A3, B2, B3, B4, D3, D4, E4, K2, K3 F4, G4, G5, K5 F4, G4, G5, K5
L0709301-220 L0709302-220 <b>ITEM NO. 52:</b> L0700401-125 L0700402-125 L0700901-150 L0700901-200	1 1 ELECTRONIC CONT 1 1 1 1	230V 115V 230V <b>ROL BOARD - 4-2</b> 115V 230V 115V	H4, H5, H6, H7, (EXCEPT LVH7), K7 LVH7, H8 LVH7, H8 20mA/STOP (LP & LV ONLY) A2, A3, B2, B3, B4, D3, D4, E4, K2, K3 A2, A3, B2, B3, B4, D3, D4, E4, K2, K3 F4, G4, G5, K5
L0709301-220 L0709302-220 <b>ITEM NO. 52:</b> L0700401-125 L0700402-125 L0700901-150 L0700902-150 L0700901-200 L0700902-200 L0709201-220	1 1 ELECTRONIC CONT 1 1 1 1 1	230V 115V 230V ROL BOARD - 4-2 115V 230V 115V 230V 115V 230V 115V	H4, H5, H6, H7, (EXCEPT LVH7), K7 LVH7, H8 LVH7, H8 EOMA/STOP (LP & LV ONLY) A2, A3, B2, B3, B4, D3, D4, E4, K2, K3 A2, A3, B2, B3, B4, D3, D4, E4, K2, K3 F4, G4, G5, K5 F4, G4, G5, K5 H4, H5, H6, H7, (EXCEPT LVH7), K7 H4, H5, H6, H7, (EXCEPT LVH7), K7 LVH7, H8
L0709301-220 L0709302-220 <b>ITEM NO. 52:</b> L0700401-125 L0700901-150 L0700902-150 L0700901-200 L0700902-200 L0709201-220 L0709202-220	1 ELECTRONIC CONT 1 1 1 1 1 1 1 1 1	230V 115V 230V ROL BOARD - 4-2 115V 230V 115V 230V 115V 230V 115V 230V 115V 230V	H4, H5, H6, H7, (EXCEPT LVH7), K7 LVH7, H8 LVH7, H8 20mA/STOP (LP & LV ONLY) A2, A3, B2, B3, B4, D3, D4, E4, K2, K3 A2, A3, B2, B3, B4, D3, D4, E4, K2, K3 F4, G4, G5, K5 F4, G4, G5, K5 H4, H5, H6, H7, (EXCEPT LVH7), K7 H4, H5, H6, H7, (EXCEPT LVH7), K7 LVH7, H8 LVH7, H8
L0709301-220 L0709302-220 ITEM NO. 52: L0700401-125 L0700901-150 L0700902-150 L0700902-200 L0709201-220 L0709202-220 ITEM NO. 52:	1 ELECTRONIC CONT 1 1 1 1 1 1 1 1 1	230V 115V 230V ROL BOARD - 4-2 115V 230V 115V 230V 115V 230V 115V 230V 115V 230V	H4, H5, H6, H7, (EXCEPT LVH7), K7 LVH7, H8 GNAL LEVEL (LM ONLY)
L0709301-220 L0709302-220 <b>ITEM NO. 52:</b> L0700401-125 L0700402-125 L0700901-150 L0700901-200 L0700902-200 L0709201-220 L0709202-220 <b>ITEM NO. 52:</b> L0702701-125	1	230V 115V 230V ROL BOARD - 4-2 115V 230V 115V 230V 115V 230V 115V 230V 115V 230V 115V	H4, H5, H6, H7, (EXCEPT LVH7), K7 LVH7, H8 LVH7, H8 20mA/STOP (LP & LV ONLY) A2, A3, B2, B3, B4, D3, D4, E4, K2, K3 A2, A3, B2, B3, B4, D3, D4, E4, K2, K3 F4, G4, G5, K5 F4, G4, G5, K5 H4, H5, H6, H7, (EXCEPT LVH7), K7 H4, H5, H6, H7, (EXCEPT LVH7), K7 LVH7, H8 LVH7, H8 SNAL LEVEL (LM ONLY) A2, A3, B2, B3, B4, D3, D4, E4, K2, K3
L0709301-220 L0709302-220 <b>ITEM NO. 52:</b> L0700401-125 L0700902-125 L0700902-150 L0700901-200 L0700902-200 L0709201-220 L0709202-220 <b>ITEM NO. 52:</b> L0702701-125 L0702702-125	1 1	230V 115V 230V ROL BOARD - 4-2 115V 230V 115V 230V 115V 230V 115V 230V 115V 230V 115V 230V	H4, H5, H6, H7, (EXCEPT LVH7), K7 LVH7, H8 LVH7, H8 20mA/STOP (LP & LV ONLY) A2, A3, B2, B3, B4, D3, D4, E4, K2, K3 A2, A3, B2, B3, B4, D3, D4, E4, K2, K3 F4, G4, G5, K5 F4, G4, G5, K5 H4, H5, H6, H7, (EXCEPT LVH7), K7 H4, H5, H6, H7, (EXCEPT LVH7), K7 LVH7, H8 LVH7, H8 SNAL LEVEL (LM ONLY) A2, A3, B2, B3, B4, D3, D4, E4, K2, K3 A2, A3, B2, B3, B4, D3, D4, E4, K2, K3
L0709301-220 L0709302-220 ITEM NO. 52: L0700401-125 L0700402-125 L0700901-150 L0700902-150 L0700902-200 L0709901-220 L0709201-220 ITEM NO. 52: L0702701-125 L0702702-125 L0703801-150	1	230V 115V 230V ROL BOARD - 4-2 115V 230V 115V 230V 115V 230V 115V 230V 115V 230V 115V 230V 115V 230V	H4, H5, H6, H7, (EXCEPT LVH7), K7 LVH7, H8 LVH7, H3, H3, H4, H4, H5, H6, H7, (EXCEPT LVH7), K7 LVH7, H8 LVH7, H8 LVH7, H8 LVH7, H8 LVH7, H8 A2, A3, B2, B3, B4, D3, D4, E4, K2, K3 A2, A3, B2, B3, B4, D3, D4, E4, K2, K3 A2, A3, B2, B3, B4, D3, D4, E4, K2, K3 A2, A3, B2, B3, B4, D3, D4, E4, K2, K3 A2, A3, B2, B3, B4, D3, D4, E4, K2, K3 F4, G4, G5, K5
L0709301-220 L0709302-220 ITEM NO. 52: L0700401-125 L0700402-125 L0700901-150 L0700902-150 L0700902-200 L0709201-220 L0709202-220 ITEM NO. 52: L0702701-125 L0702702-125 L0703801-150 L0703802-150	1 1	230V 115V 230V ROL BOARD - 4-2 115V 230V 115V 230V 115V 230V 115V 230V 115V 230V 115V 230V	H4, H5, H6, H7, (EXCEPT LVH7), K7 LVH7, H8 LVH7, H8 20mA/STOP (LP & LV ONLY) A2, A3, B2, B3, B4, D3, D4, E4, K2, K3 A2, A3, B2, B3, B4, D3, D4, E4, K2, K3 F4, G4, G5, K5 F4, G4, G5, K5 H4, H5, H6, H7, (EXCEPT LVH7), K7 H4, H5, H6, H7, (EXCEPT LVH7), K7 LVH7, H8 LVH7, H8 SNAL LEVEL (LM ONLY) A2, A3, B2, B3, B4, D3, D4, E4, K2, K3 A2, A3, B2, B3, B4, D3, D4, E4, K2, K3
L0709301-220 L0709302-220 ITEM NO. 52: L0700401-125 L0700402-125 L0700901-150 L0700902-150 L0700902-200 L070902-200 L0709201-220 L0709201-220 L0702701-125 L0702701-125 L0703801-150 L0703802-150 L0702801-190 L0702802-190	1	230V 115V 230V ROL BOARD - 4-2 115V 230V 115V 230V 115V 230V 115V 230V ROL BOARD - SIO 115V 230V 115V 230V 115V 230V	H4, H5, H6, H7, (EXCEPT LVH7), K7 LVH7, H8 LVH7, H8 LVH7, H8 ROMA/STOP (LP & LV ONLY) A2, A3, B2, B3, B4, D3, D4, E4, K2, K3 A2, A3, B2, B3, B4, D3, D4, E4, K2, K3 F4, G4, G5, K5 F4, G4, G5, K5 H4, H5, H6, H7, (EXCEPT LVH7), K7 H4, H5, H6, H7, (EXCEPT LVH7), K7 LVH7, H8 LVH7, H8 SNAL LEVEL (LM ONLY) A2, A3, B2, B3, B4, D3, D4, E4, K2, K3 F4, G4, G5, K5 F4, G4, G5, K5 H4, H5, H6, H7, H8 K7 H4, H5, H6, H7, H8 K7 H4, H5, H6, H7, H8 K7
L0709301-220 L0709302-220 ITEM NO. 52: L0700401-125 L0700402-125 L0700901-150 L0700902-150 L0700902-200 L070902-200 L0709201-220 L0709201-220 L0702701-125 L0702701-125 L0703801-150 L0703802-150 L0702801-190 L0702802-190	1	230V 115V 230V ROL BOARD - 4-2 115V 230V 115V 230V 115V 230V 115V 230V ROL BOARD - SIO 115V 230V 115V 230V 115V 230V	H4, H5, H6, H7, (EXCEPT LVH7), K7 LVH7, H8 LVH7, H8 LVH7, H8 LOMA/STOP (LP & LV ONLY) A2, A3, B2, B3, B4, D3, D4, E4, K2, K3 A2, A3, B2, B3, B4, D3, D4, E4, K2, K3 F4, G4, G5, K5 F4, G4, G5, K5 H4, H5, H6, H7, (EXCEPT LVH7), K7 LVH7, H8 LVH7, H8 LVH7, H8 SNAL LEVEL (LM ONLY) A2, A3, B2, B3, B4, D3, D4, E4, K2, K3 A2, A3, B2, B3, B4, D3, D4, E4, K2, K3 A2, A3, B2, B3, B4, D3, D4, E4, K2, K3 F4, G4, G5, K5 F4, G4, G5, K5 H4, H5, H6, H7, H8 K7 H4, H5, H6, H7, H8 K7
L0709301-220 L0709302-220 ITEM NO. 52: L0700401-125 L0700402-125 L0700902-150 L0700902-200 L070902-200 L0709201-220 L0709202-220 ITEM NO. 52: L0702701-125 L0702701-150 L0703802-150 L0702802-190 ITEM NO. 52: L0702801-190 L0702802-190 ITEM NO. 52: L0702801-190 L0702802-190 ITEM NO. 52:	1	230V 115V 230V ROL BOARD - 4-2 115V 230V 115V 230V 115V 230V 115V 230V 115V 230V 115V 230V ROL BOARD - SIO 115V 230V 115V 230V 115V 230V 115V 230V 115V 230V 115V 230V ROL BOARD - PO 115V	H4, H5, H6, H7, (EXCEPT LVH7), K7 LVH7, H8 LVH7, H8 LVH7, H8 POMA/STOP (LP & LV ONLY) A2, A3, B2, B3, B4, D3, D4, E4, K2, K3 A2, A3, B2, B3, B4, D3, D4, E4, K2, K3 F4, G4, G5, K5 F4, G4, G5, K5 H4, H5, H6, H7, (EXCEPT LVH7), K7 H4, H5, H6, H7, (EXCEPT LVH7), K7 LVH7, H8 LVH7, H8 LVH7, H8 SINAL LEVEL (LM ONLY) A2, A3, B2, B3, B4, D3, D4, E4, K2, K3 F4, G4, G5, K5 F4, G4, G5, K5 H4, H5, H6, H7, H8 K7 WER LEVEL (LM ONLY) A2, A3, B2, B3, B4, D3, D4, E4, K2, K3
L0709301-220 L0709302-220 ITEM NO. 52: L0700401-125 L0700902-125 L0700902-150 L0700902-200 L0709201-220 L0709201-220 L0709201-25 L0702701-125 L0702701-125 L0702801-150 L0702802-190 ITEM NO. 52: L0702801-190 L0702801-190 L0702802-190 ITEM NO. 52: L0702801-190 L0702801-190 L0702801-125 L0702901-125 L0702901-125	1	230V 115V 230V ROL BOARD - 4-2 115V 230V 115V 230V 115V 230V 115V 230V 115V 230V ROL BOARD - SIO 115V 230V	H4, H5, H6, H7, (EXCEPT LVH7), K7 LVH7, H8 LVH7, H8 LVH7, H8 ROMA/STOP (LP & LV ONLY) A2, A3, B2, B3, B4, D3, D4, E4, K2, K3 F4, G4, G5, K5 F4, G4, G5, K5 H4, H5, H6, H7, (EXCEPT LVH7), K7 H4, H5, H6, H7, (EXCEPT LVH7), K7 LVH7, H8 LVH7, H8 SNAL LEVEL (LM ONLY) A2, A3, B2, B3, B4, D3, D4, E4, K2, K3 F4, G4, G5, K5 F4, G4, G5, K5 H4, H5, H6, H7, H8 K7 WER LEVEL (LM ONLY) A2, A3, B2, B3, B4, D3, D4, E4, K2, K3 A2, A3, B2, B3, B4, D3, D4, E4, K2, K3
L0709301-220 L0709302-220 ITEM NO. 52: L0700401-125 L0700901-150 L0700902-150 L0700902-200 L0709201-220 L0709201-220 L0709201-25 L0702701-125 L0702701-125 L0702802-190 ITEM NO. 52: L0702802-190 ITEM NO. 52: L0702802-190 L0702802-190 L0702802-190 L0702901-125 L0702901-125 L0702901-125	1	230V 115V 230V ROL BOARD - 4-2 115V 230V	H4, H5, H6, H7, (EXCEPT LVH7), K7 LVH7, H8 LVH7, H8 LVH7, H8 ROMA/STOP (LP & LV ONLY) A2, A3, B2, B3, B4, D3, D4, E4, K2, K3 F4, G4, G5, K5 F4, G4, G5, K5 H4, H5, H6, H7, (EXCEPT LVH7), K7 LVH7, H8 LVH7, H8 SNAL LEVEL (LM ONLY) A2, A3, B2, B3, B4, D3, D4, E4, K2, K3 F4, G4, G5, K5 H4, H5, H6, H7, (EXCEPT LVH7), K7 LVH7, H8 SNAL LEVEL (LM ONLY) A2, A3, B2, B3, B4, D3, D4, E4, K2, K3 F4, G4, G5, K5 F4, G4, G5, K5 F4, G4, G5, K5 F4, G4, G5, K5 H4, H5, H6, H7, H8 K7 H4, H5, H6, H7, H8 K7 H4, H5, H6, H7, H8 K7 WER LEVEL (LM ONLY) A2, A3, B2, B3, B4, D3, D4, E4, K2, K3 A2, A3, B2, B3, B4, D3, D4, E4, K2, K3 F4, G4, G5, K5
L0709301-220 L0709302-220 ITEM NO. 52: L0700401-125 L0700901-150 L0700902-150 L0700902-200 L0709201-220 L0709201-220 L0709201-25 L0702701-125 L0702701-125 L0702801-150 L0702802-190 ITEM NO. 52: L0702801-190 L0702801-190 L0702801-190 L0702801-125 L0702901-125 L0702901-125	1	230V 115V 230V ROL BOARD - 4-2 115V 230V 115V 230V 115V 230V 115V 230V 115V 230V ROL BOARD - SIO 115V 230V	H4, H5, H6, H7, (EXCEPT LVH7), K7 LVH7, H8 LVH7, H8 LVH7, H8 ROMA/STOP (LP & LV ONLY) A2, A3, B2, B3, B4, D3, D4, E4, K2, K3 F4, G4, G5, K5 F4, G4, G5, K5 H4, H5, H6, H7, (EXCEPT LVH7), K7 H4, H5, H6, H7, (EXCEPT LVH7), K7 LVH7, H8 LVH7, H8 SNAL LEVEL (LM ONLY) A2, A3, B2, B3, B4, D3, D4, E4, K2, K3 F4, G4, G5, K5 F4, G4, G5, K5 H4, H5, H6, H7, H8 K7 WER LEVEL (LM ONLY) A2, A3, B2, B3, B4, D3, D4, E4, K2, K3 A2, A3, B2, B3, B4, D3, D4, E4, K2, K3

### SERIES MP, E PLUS, HV AND SERIES E DRIVE ASSEMBLY AND CONTROL PANEL (CONT.) PARTS IDENTIFICATION

More Series E models are shown beginning on page 10					
PART NO.	QUANTITY	VOLTAGE	MODEL (DIGITS 3, 4)		
ITEM NO. 53: CONTRO	OL PANEL -	STANDARD (LE O	NLY)		
SEE ITEM #81	1	-			
ITEM NO. 53: CONTRO	OL PANEL -	STANDARD (LP &	HV ONLY)		
SEE ITEM #81	1	-			
ITEM NO. 53: CONTRO	OL PANEL -	EXT/STOP AND 4-	20mA/STOP (LP & HV ONLY)		
SEE ITEM #81	1	-			
ITEM NO. 53: CONTRO	OL PANEL -	SIGNAL LEVEL (L	M ONLY)		
SEE ITEM #81	1	-			
ITEM NO. 53: CONTRO	OL PANEL -	POWER LEVEL (L	M ONLY)		
SEE ITEM #81	1	-			
ITEM NO. 54: DUST C	OVER ASSE	EMBLY (LM, HV, AN	ID LP ONLY)		
L1600500-000	1	-	A2, A3, B2, B3, B4, D3, D4, E4, F4, G4, G5, K2, K3, K5		
L1600400-000	1	-	H4, H5, H6, H7, H8, K7		
ITEM NO. 55: FEMALE	<b>ADJUSTM</b>	ENT SHAFT			
L2000100-040	1	-	A2, A3, B2, B3, B4, D3, D4, F4, K2, K3		
L2000100-080 ITEM NO. 56: MALE A	DUISTMEN	T CUAET	E4, G4, G5, H4, H5, H6, H7, H8, K5, K7		
L2000300-PBT		<u> </u>	ALL MODELS		
ITEM NO. 58: O-RING	EPM/HOUS	ING	<u> </u>		
L1500400-NTR	1	-	A2, A3, B2, B3, B4, D3, D4, E4, F4, G4, G5, K2, K3, K5		
L1500500-NTR	1	-	H4, H5, H6, H7, H8, K7		
ITEM NO. 59: CONTRO	OL PANEL (	D-RING			
L1500300-NTR	1	-	A2, A3, B2, B3, B4, D3, D4, E4, F4, G4, G5, K2, K3, K5		
L1500500-NTR	1	-	H4, H5, H6, H7, H8, K7		
ITEM NO. 60: SECON	DARY SEAL	ı T			
L1500700-NTR	1	-	ALL MODELS		
ITEM NO. 62: POWER		T	I		
L9701200-000	1	115V	H4, H5, H6, H7, H8, K7		
L9701300-000	1	230V	H4, H5, H6, H7, H8, K7		
L9700301-000	1	115V	K2, B2, A2, D3, B3, A3, K3, F4, D4, B4, G4, E4, K5,		
L9700401-000	1	230V	K2, B2, A2, D3, B3, A3, K3, F4, D4, B4, G4, E4, K5,		
ITEM NO. 63: OVERLO	OAD DEVIC	E (CIRCUIT BREAK	ER) OR FUSE HOLDER		
L9700700-250	1	115V/230V	ALL MODELS WITH CIRCUIT BREAKER		
L9707500-000	OL DANEL G	115V/230V	ALL MODELS WITH FUSE HOLDER		
ITEM NO. 64: CONTROL L9800200-188	OL PANEL S		ALL LM, HV, AND LP MODELS		
L9800300-188	5	- -	ALL LE MODELS		
ITEM NO. 65: GROMN		E RATE/SWITCH			
L1500800-NTR	2	-	ALL MODELS		

### SERIES MP, E PLUS, HV, AND SERIES E DRIVE ASSEMBLY AND CONTROL PANEL (CONT.) PARTS IDENTIFICATION

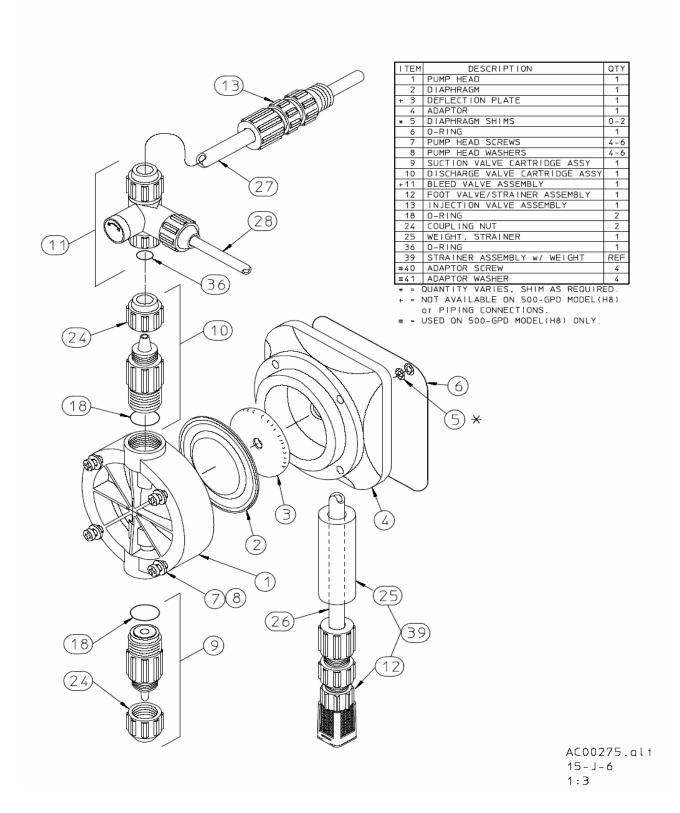
* More Series	E models are sho	own beginning or	n page 10
PART NO.	QUANTITY	VOLTAGE	MODEL (DIGITS 3, 4)
			P (LP, LM & LV ONLY)
L9700900-000	2 - 3		ALL MODELS
		IT (Kit includes /l.s	screws, 4 washers, and 4 nuts)
L9808000-000	1		A2, A3, B2, B3, B4, K2, K3
L9808000-000	1	-	D3, D4, E4, H4, H5, H6, H7, H8, K7
L9808000-000	1		F4, G4, G5, K5
	GROMMET STROK	E I ENGTH	ji +, d+, d0, N0
L1500900-NTR	1	LENGIII	ALL MODELS
	· · · · · · · · · · · · · · · · · · ·	O A DD MOUNTING	
	SCREW, CIRCUIT E	J -	
L9805300-STL	5		ALL MODELS
	1		NDARD (DUAL FUNCTION) (LE ONLY)
L5024700-115	1	115V	K3
L5024700-230	1	230V	K3
L5024800-115	1 1	115V	F4, G4, G5
L5024800-230	1	230V	F4, G4, G5
L5025000-115	1	115V	H4, H5, H6, H7,
L5025000-230 L5024600-115	1 1	230V 115V	H4, H5, H6, H7, K2
L5024600-115	1	230V	K2
L5024900-115	1	115V	K5
L5024900-230	1	230V	K5
L5025100-115	1	115V	K7
L5025100-230	1	230V	K7
L5028500-115	1	115V	H8
L5028500-230	1	230V	H8
	CONTROL PANEL		NDARD (DUAL FUNCTION) (LP & LV ONLY)
L5000801-115	1 1	115V	A2, A3, B2, B3, B4, D3, D4, E4, K3
L5000801-230	1	230V	A2, A3, B2, B3, B4, D3, D4, E4, K3
L5000301-115	1	115V	F4, G4, G5
L5000301-230	1	230V	F4, G4, G5
L5001301-115	1	115V	H4, H5, H6, H7, (EXCEPT LVH7)
L5001301-230	1	230V	H4, H5, H6, H7,( <b>EXCEPT LVH7</b> )
L5028201-115	1	115V	LVH7, H8
L5028201-230	1	230V	LVH7, H8
L5003011-115	1	115V	K2
L5003011-230	1	230V	K2
L5003012-115	1	115V	K5
L5003012-230	1	230V	K5
L5003701-115 L5003701-230	1 1	115V 230V	K7 K7
			ERNAL/STOP (LP & LV ONLY)
L5000901-115 L5000901-230	1	115V 230V	A2, A3, B2, B3, B4, D3, D4, E4, K3
L5000901-230 L5000401-115	1 1	115V	A2, A3, B2, B3, B4, D3, D4, E4, K3 F4, G4, G5
L5000401-113	1 1	230V	F4, G4, G5
L5001401-115	1	115V	H4, H5, H6, H7,(EXCEPT LVH7)
L5001401-113	1	230V	H4, H5, H6, H7, (EXCEPT LVH7)
L5028301-115	1	115V	LVH7, H8
L5028301-230	1	230V	LVH7, H8
L5003013-115	1	115V	K2
L5003013-230	1	230V	K2
L5003014-115	1	115V	K5
L5003014-230	1	230V	K5
L5003801-115	1	115V	K7
L5003801-230	1	230V	K7
	·	·	

### SERIES MP, E PLUS, HV AND SERIES E DRIVE ASSEMBLY AND CONTROL PANEL (CONT.) PARTS IDENTIFICATION

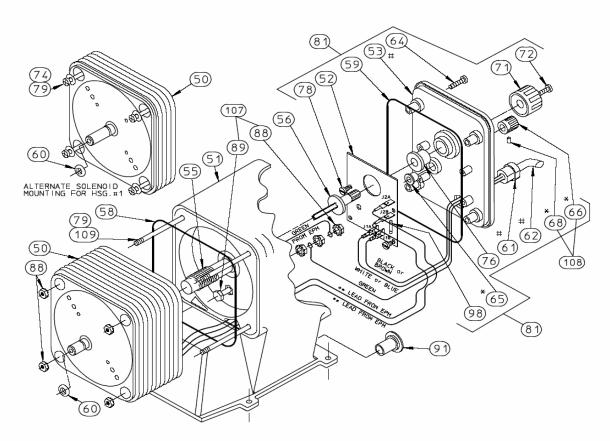
*	More Series	E mode	ls are sho	wn begin	ning on	page 10
---	-------------	--------	------------	----------	---------	---------

PART NO.	QUANTITY		MODEL (DIGITS 3, 4)
			, ,
			nA/STOP (LP & LV ONLY)
L5001001-115	1	115V	A2, A3, B2, B3, B4, D3, D4, E4, K3
L5001001-230	1	230V	A2, A3, B2, B3, B4, D3, D4, E4, K3
L5000501-115	1	115V	F4, G4, G5
L5000501-230	1	230V	F4, G4, G5
L5001501-115	1	115V	H4, H5, H6, H7, (EXCEPT LVH7)
L5001501-230	1	230V	H4, H5, H6, H7, (EXCEPT LVH7)
L5028401-115	1	115V	LVH7, H8
L5028401-230	1	230V	LVH7, H8
L5003015-115	1	115V	K2
L5003015-230	1	230V	K2
L5003016-115	1	115V	K5
L5003016-230	1	230V	K5
L5003903-115	1	115V	K7
L5003903-230	1	230V	K7
	<u>CONTROL PANEL A</u>	<u> ISSEMBLY - SIGN</u>	AL LEVEL (LM ONLY)
L5007301-115	1	115V	A2, A3, B2, B3, B4, D3, D4, E4, K3
L5007301-230	1	230V	A2, A3, B2, B3, B4, D3, D4, E4, K3
L5007501-115	1	115V	K2
L5007501-230	1	230V	K2
L5007101-115	1	115V	F4, G4, G5
L5007101-230	1	230V	F4, G4, G5
L5007701-115	1	115V	K5
L5007701-230	1	230V	K5
L5006901-115	1	115V	H4, H5, H6, H7, H8
L5006901-230	1	230V	H4, H5, H6, H7, H8
L5007901-115	1	115V	K7
L5007901-230	1	230V	K7
	CONTROL PANEL A	SSEMBLY - POW	ER LEVEL (LM ONLY)
L5007401-115	1	115V	A2, A3, B2, B3, B4, D3, D4, E4, K3
L5007401-230	1	230V	A2, A3, B2, B3, B4, D3, D4, E4, K3
L5007601-115	1	115V	K2
L5007601-230	1	230V	K2
L5007201-115	1	115V	F4, G4, G5
L5007201-230	1	230V	F4, G4, G5
L5007801-115	1	115V	K5
L5007801-230	1	230V	K5
L5007001-115	1	115V	H4, H5, H6, H7, H8
L5007001-230	1	230V	H4, H5, H6, H7, H8
L5008001-115	1	115V	K7
L5008001-230	1	230V	K7
	STOP/FUNC. CORD		T
L9700200-000	2 - 3	<u>.</u>	ALL MODELS
	BREAKER COVER		NEE MOBELO
L9700800-000	1	_	ALL MODELS WITH CIRCUIT BREAKER
	STROKE LENGTH	VNOD VIT	INCL MODELO WITH ORIGON BILANEN
		KIYUD KI I	ALL MODELS
L3900900-000	1		ALL MODELS
	GROUND LUG KIT	•	· · · · · · · · · · · · · · · · · · ·
L3901000-000	1	-	ALL MODELS
<b>ITEM NO. 108:</b>	KNOB, STROKE R	ATE/SWITCH WITH	
L1900800-000	2	-	ALL MODELS

# SERIES A PLUS, C, C PLUS, E AND E-DC WETTED COMPONENT ASSEMBLIES PARTS IDENTIFICATION



### SERIES A PLUS, C, C PLUS, E AND E-DC **DRIVE ASSEMBLY AND CONTROL PANEL PARTS IDENTIFICATION**



ITEM	PART NAME	QTY	ITEM	PART NAME	QTY
50	ELECTRONIC POWER MODULE	1	72	SCREW, KNOB MOUNTING	1
51	HOUSING	1	74	SCREW, EPM MOUNTING(HSG.#1)	4
52	ELECTRONIC CONTROL BOARD	1	76	GROMMET, STROKE LENGTH	1
53#	CONTROL PANEL	1	77#	PANEL LABEL(NOT SHOWN)	1
55	FEMALE ADJUSTMENT SHAFT	1	78	SCREW, ELECTRONIC CONTROL BOARD	2
56	MALE ADJUSTMENT SHAFT	1	79	EPM MOUNTING WASHER	4
57	EPM RETAINING PLATE	1	81	CONTROL PANEL ASSEMBLY	REF
58	EPM/HOUSING O-RING	1	88+	GROUND LUG NUT w/ WASHER	3
59	CONTROL PANEL O-RING	1	89+	GROUND LUG BOLT	1
60	SECONDARY SEAL	1	91	PLUG, WIRE ENTRY(#3 HSG. ONLY)	1
61#	STRAIN RELIEF	1	93	CONTROL PANEL SUB-ASSEMBLY	REF
62#	POWER CORD	1	98	FUSE	1
64	CONTROL PANEL SCREW	4-5	107	GROUND LUG KIT	REF
65×	GROMMET, STROKE RATE/SWITCH	1	108	STROKE RATE KNOB KIT	REF
68×	KNOB, SET SCREW	1	109	SCREW, EPM MOUNTING(HSG.#2/3)	4
7 1	KNOB, STROKE LENGTH	1			

- ## COMPONENTS OF ITEM #93.

  # = THESE ITEMS NOT USED ON 'LC' MODEL PUMPS.

  ## = 115 VOLT EPM UNITS HAVE GREY LEADS,

  ## = 230 VOLT EPM UNITS HAVE RED LEADS,

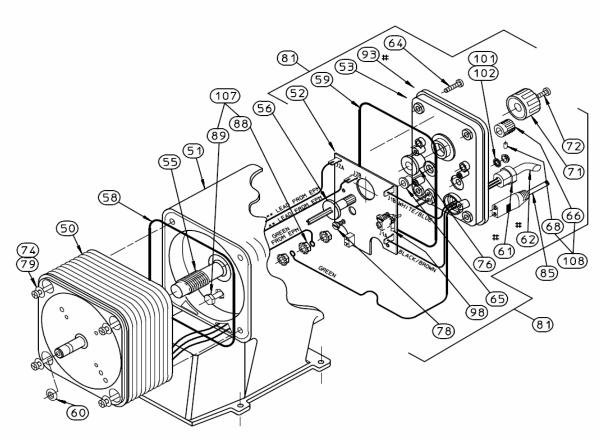
  ## = 12 VDC EPM UNITS HAVE WHITE LEADS.

  ## = THESE ITEMS ARE NOT USED ON 12VDC POWERED UNITS.

AC00277.001

15-E-04

# SERIES A PLUS, C AND C PLUS (EXTERNAL PACE) DRIVE ASSEMBLY AND CONTROL PANEL PARTS IDENTIFICATION



ITEM	DESCRIPTION	QTY	ITEM	DESCRIPTION	QTY
50	ELEC. POWER MODULE(EPM)	1	72	SCREW, KNOB MOUNTING	1
51	HOUSING	1	74	SCREW, EPM MOUNTING	4
52	ELECTRONIC CONTROL BOARD	1	76	GROMMET, STROKE LENGTH	1
53#	CONTROL PANEL	1	77#	LABEL, PANEL(NOT SHOWN)	1
55	SHAFT, FEMALE ADJUSTMENT	1	78	SCREW, ELEC. CTRL. BOARD	2
56	SHAFT, MALE ADJUSTMENT	1	79	WASHER, EPM MOUNTING	4
58	O-RING, EPM/HOUSING	1	81	CONTROL PANEL ASSEMBLY	1
59	O-RING, CONTROL PANEL	1	88	GROUND LUG NUT w/ WASHER	3
60	SECONDARY SEAL	1	89	GROUND LUG BOLT	1
61#	STRAIN RELIEF	1	93	CONTROL PANEL SUB-ASSEMBLY	1
62#	POWER CORD	1	98	FUSE	1
64	SCREW, CONTROL PANEL	4	101	WASHER, INT. LOCK TOGGLE	1
65	GROMMET, STROKE RATE/SWITCH	1	102	NUT, PANEL TOGGLE	1
66	KNOB, STROKE RATE	1	107	GROUND LUG KIT	REF
68	KNOB MOUNTING SCREW	1	108	STROKE RATE KNOB KIT	REF
71	KNOB, STROKE LENGTH	1			

<sup># =</sup> COMPONENTS OF ITEM #93.

SERIES A+C+ EXT.

DRIVE ASSEMBLY

HMK 14-E-04

10-25-95 AC00291,001

<sup>\*\* = 115</sup> VOLT EPM UNITS HAVE GREY LEADS. 230 VOLT EPM UNITS HAVE RED LEADS.

# SERIES A PLUS, C, C PLUS, E AND E-DC WETTED COMPONENT ASSEMBLIES PARTS IDENTIFICATION

- \* Product Class: Series A-Plus = LB, Series C = LC, Series C-Plus = LD, Series E = LE Series E-DC = LS
- \* Digits 3 & 4 are provided in charts for proper model Identification.
- \* Complete model information is published in the price schedule.

\* When X appears under product class it signifies part is not used or is not available.

Wilch X appears		IC ID MODELS	LB, LE, LS MODELS
PART NO.	QUANTITY	(DIGIT 3, 4)	(DIGIT 3, 4)
ITEM NO. 1: PUM	D HEAD (CEDD)	<u> </u>	(DIGIT 3, 4)
L0200200-FPP	T HEAD (GEPP)	02 (STANDARD)	02, 12 (STANDARD)
L0200300-FPP	1 1	03, (STANDARD)	03, C3, 13, 33 (STANDARD)
L0200300-FPP	1	04, 54	04, 14, 34, 44, 64, C4
L0200900-FPP	1	02 ("J" HEAD OPTION)	02, 12 ("J" HEAD OPTION)
L0201000-FPP	1	03, ("J" HEAD OPTION)	03, C3, 13, 33 ("J" HEAD OPTION)
ITEM NO. 1: PUM		103, ( 3 TILAD OF TION)	[03, C3, 13, 33 ( 3 TILAD OF TION)
L0200300-PVC	1	03, (STANDARD)	03, C3, 13 (STANDARD)
L0200400-PVC	1	04, 54	04, 14, 34, 44, 64, C4
L0200900-PVC	1	02 (STD & "J" HEAD OPTION)	02 (STD & "J" HEAD OPTION)
L0201000-PVC	1	03, ("J" HEAD OPTION)	03, C3, 13 ("J" HEAD OPTION)
ITEM NO. 1: PUM		100, (0 112/12 01 11014)	00, 00, 10 (0 112/12 01 110/1)
L0200200-SAN	1	02	TX
L0200300-SAN	1	03.	03, (LE ONLY)
L0200400-SAN	1	04. 54	04. 14. 44. 64. C4
ITEM NO. 1: PUM	P HEAD (PVDF)	- , -	
L0200200-PVD	1 1	02 (STANDARD)	02, 12 (STANDARD)
L0200300-PVD	1	03, (STANDARD)	03, C3, 13, 33 (STANDARD)
L0200400-PVD	1	04, 54	04, 14, 34, 44, 64, C4
L0200900-PVD	1	02 ("J" HEAD OPTION)	02, 12 ("J" HEAD)
L0201000-PVD	1	03, ("J" HEAD OPTION)	03, C3, 13, 33 ("J" HEAD)
ITEM NO. 1: PUM	P HEAD (S.S. 3		
L0200200-316	1	02	02, 12
L0200300-316	1	03,	03, C3, 13, 33
L0200400-316	1	04, 54	04, 14, 34, 44, 64, C4
ITEM NO. 2: DIAP	HRAGM		
L0300900-THY	1	02	02, 12
L0301000-THY	1	03,	03, C3, 13, 33
L0301100-THY	1	04, 54	04, 14, 34, 44, 64, C4
ITEM NO. 3: DEFI	LECTION PLAT	E	
L2100200-FPP	1	02	02, 12
L2100300-FPP	1	03,	03, C3, 13, 33
L2100400-FPP	1	04, 54	04, 14, 34, 44, 64, C4
ITEM NO. 4: ADA	PTOR		•
L0401100-FPP	1	02	02, 12
L0401200-FPP	1	03.	03, C3, 13
L0401300-FPP	1	04, 54	04, 14, 64, C4
L0400300-FPP	1	X	33
L0400400-FPP	1	X	34, 44
ITEM NO. 5: DIAP	HRAGM SHIMS	(KIT)	
L3900100-000	0-2	ALL MODELS	ALL MODELS
ITEM NO. 6: EPM	ADAPTER O-R		
L1502000-EPB	1	ALL MODELS	02, 03, C3, 04, 12, 13, 14, 64, C4
L1500400-NTR	1	X	33, 34, 44

# SERIES A PLUS, C, C PLUS, E AND E-DC WETTED COMPONENT ASSEMBLIES (CONT.) PARTS IDENTIFICATION

PART NO.	QUANTITY	LC, LD MODELS (DIGIT 3, 4)	LB, LE, LS MODELS (DIGIT 3, 4)		
ITEM NO. 7 & 8: PUMP HEAD SCREWS AND WASHERS KIT (CONTAINS 4 BOLTS AND 4 WASHERS)					
L3900200-000	4	ALL MODELS	ALL MODELS		
L3900500-000 (316 HEAD)	4	ALL MODELS	ALL MODELS		
ITEM NO. 9: SUCTION VALVE ASSEMBLY					

Refer to the liquid end parts sheets that begin on page 23 for the wet end code of your pump or the price schedule

#### ITEM NO. 10: DISCHARGE VALVE ASSEMBLY

Refer to the liquid end parts sheets that begin on page 23 for the wet end code of your pump or the price schedule

#### ITEM NO. 11: BLEED VALVE ASSEMBLY

Refer to the liquid end parts sheets that begin on page 23 for the wet end code of your pump or the price schedule

#### ITEM NO. 12: FOOT VALVE/STRAINER ASSEMBLY

Refer to the liquid end parts sheets that begin on page 23 for the wet end code of your pump or the price schedule

#### ITEM NO. 13: INJECTION/BACK PRESSURE VALVE

Refer to the liquid end parts sheets that begin on page 23 for the wet end code of your pump or the price schedule

ITEM NO. 18: SUCTION/DISCHARGE O-RING					
L1501300-HYP	1 EACH	ALL MODELS	ALL MODELS		
L1501300-TFE	1 EACH	ALL MODELS	ALL MODELS		
L1501300-VTN	1 EACH	ALL MODELS	ALL MODELS		

#### **ITEM NO. 24: COUPLING NUT**

Refer to the liquid end parts sheets that begin on page 23 for the wet end code of your pump or the price schedule

ITEM NO. 25: CERAN	IIC TUBE W	EIGHT(INCLUDED WITH 39)	
L9906700-000	1	SEE WET END PARTS SHEETS B	EGINNING ON PAGE 23
ITEM NO. 36: BLEED VALVE O-RING			
L1501200-TFE	1	ALL MODELS	ALL MODELS
ITEM NO. 39: FOOT VALVE/STRAINER ASSEMBLY WITH WEIGHT			
Refer to the liquid end parts	sheets that be	gin on page 23 for the wet end code of	of your pump or the price schedule

<sup>\*</sup> FOR PUMPS WITH THE HEAD START OPTION (J HEAD), REFER TO PAGE 21 FOR PARTS IDENTIFICATION.

# SERIES A PLUS, C, C PLUS, E AND E-DC DRIVE ASSEMBLY AND CONTROL PANEL (CONT.) PARTS IDENTIFICATION

	QUANTITY	VOLTAGE	LC, LD MODELS (DIGIT 3, 4)	LB, LE, LS MODELS (DIGIT 3, 4)
ITEM NO. 50: EPM			(DIGIT 3, 4)	(DIGIT 3, 4)
L0100200-115	1	115V	lv	LE 33, 34, 44
L0100200-113	1	230V	X X	LE 33, 34, 44
L0100500-115	1	230V 115V	54 (LC ONLY)	64, C4,
L0100500-113	1	230V	54 (LC ONLY)	64, C4,
L0100600-115	1	115V	X	LE 02, 03, 12, 13, 14
L0100600-230	1	230V	X	LE 02, 03, 12, 13, 14
L0100500-115	1	115V	02, 03, 04	LB 02, 03,C3, 04
L0100500-230	1	230V	02, 03, 04	LB 02, 03,C3, 04
L0100500-115	1	115V	54 (LD ONLY)	X
L0100500-230	1	230V	54 (LD ONLY)	X
L0100200-012	1	12 VDC	X	LS 44
L0100600-012	1	12 VDC	Χ	LS 02, 13, 14
ITEM NO. 51: HOUSING	G			
L0500300-040	1	-	02,03,04	02, 03,C3, 04, 12, 13, 14
L0500300-080	1	-	54	64, C4
L0501100-040	1	-	X	33, 34
L0501100-080	1	-	Χ	44
ITEM NO. 52: ELECTRO	ONIC CONT	ROL BOARD (DUA	L FUNCTION)	
L9906201-000	1	115V	ALL LD MODELS	ALL LB, LE MODELS
L9906202-000	1	230V	ALL LD MODELS	ALL LB, LE MODELS
L9906500-000	1	115V	ALL LC MODELS	X
L9906600-000	1	230V	ALL LC MODELS	X
L0701900-150	1	12 VDC	X	ALL LS MODELS
ITEM NO. 52: ELECTRO	ONIC CONT	<b>ROL BOARD (EXT</b>	ERNAL PACED MO	DELS)
***See Item #81		-		
ITEM NO. 53: CONTRO	L PANEL		ī	100 00 00 04 10 10 14 64
L0601000-000	1	-	ALL MODELS	02, 03, C3, 04, 12, 13, 14, 64, C4
L0601100-000	1	-	Χ	33, 34, 44
<b>ITEM NO. 55: FEMALE</b>	<b>ADJUSTME</b>	ENT SHAFT		
L2000200-040	1	-	02,03,04	02, 03,C3, 04, 12, 13, 14
L2000200-080	1	-	54	64, C4
L2000100-040	1	-	X	33, 34
L2000100-080	1	-	X	44
ITEM NO. 56: MALE AD		T SHAFT	<u>, , , , , , , , , , , , , , , , , , , </u>	1
L2000400-PBT	1	-	ALL MODELS	02, 03,C3,04, 12, 13, 14, 64, C4
L2000300-PBT	1	-	Х	33, 34, 44
ITEM NO. 58: O-RING,	EMP/HOUS	ING		
L1502000-EPB	1	-	ALL MODELS	02, 03, C3,04, 12, 13, 14, 64, C4
L1500400-NTR	1	<u>-</u>	Х	33, 34, 44
ITEM NO. 59: CONTRO	L PANEL C	-RING		
L1500100-EPB	1	-	ALL MODELS	02, 03,C3, 04, 12, 13, 14, 64, C4
L1500300-NTR	1	-	Х	33, 34, 44

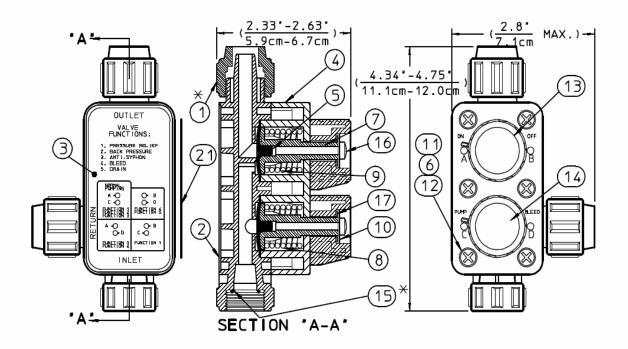
# SERIES A PLUS, C, C PLUS, E AND E-DC DRIVE ASSEMBLY AND CONTROL PANEL (CONT.) PARTS IDENTIFICATION

PART NO.	QUANTITY	VOLTAGE	LC, LD MODELS (DIGIT 3, 4)	LB, LE, LS MODELS (DIGIT 3, 4)
ITEM NO. 60: SECONI	DARY SEAL		(=:::::::::::::::::::::::::::::::::::::	(21001.0)
L1500700-NTR	1	-	ALL MODELS	ALL MODELS
ITEM NO. 61: STRAIN	RELIEF		J. 1	,
L9900700-000	1 1	_	ALL MODELS	ALL MODELS
ITEM NO. 62: POWER	CORD		THE MODELO	THE WOBELS
L9700300-000		115V	ALL MODELS	ALL LB, LE MODELS
L9700300-000 L9700400-000	1	230V	ALL MODELS	ALL LB, LE MODELS
L9703500-000	1	12 VDC	ALL MODELS	ALL LS MODELS
ITEM NO. 63: OVERLO	AD DEVICE			ALL LO MODELO
L9711200-000	1	115V/230V	ALL MODELS	ALL LB, LE MODELS
L9704700-000	1	12 VDC	X	ALL LS MODELS
ITEM NO. 63: OVERLO				ALL ES MODEES
	JAD DEVICE		ALL MODELS	TALL MODELS
L9707300-000	OL DANEL C	115V/230V	ALL MODELS	ALL MODELS
ITEM NO. 64: CONTRO	JL PANEL S	CHEW (KII)	TALL MODELS	TALL MODELS
L3900700-000	4	-	ALL MODELS	ALL MODELS
ITEM NO. 65: GROMM	EI, STROK	E RATE/SWITCH	I	T
L1500800-NTR	1 1	-	ALL LD MODELS	ALL MODELS
ITEM NO. 71: STROKE	<u>ELENGTH K</u>	NOB		
L1900300-FPP	1	-	ALL MODELS	ALL MODELS
ITEM NO. 72: MOUNT	ING SCREW	STROKE LENGTH	I KNOB	
L9800200-188	1	-	ALL MODELS	ALL MODELS
ITEM NO. 74: EPM MC	UNTING SC	REWS		
L9800300-STL	4	-	ALL MODELS	02, 03, C3,04, 12, 13, 14, 64, C4
L9808000-000 (screw Kit)	1	-	Х	33, 34, 44
ITEM NO. 76: GROMM	ET STROKE	E LENGTH		
L1500900-NTR	1	-	ALL MODELS	ALL MODELS
ITEM NO. 78: ELECTR	ONIC CONT	TROL BOARD SCR	EW KIT	
L9907600-000	1 1	-	ALL MODELS	ALL MODELS
ITEM NO. 79: EPM MC	UNTING W	ASHER		
L9801900-STL	4	-	ALL MODELS	02, 03,C3, 04, 12, 13, 14, 64,C4
L9800700-STL	4	-	Χ	33, 34, 44
ITEM NO. 81: CONTRO	OL PANEL A	ASSEMBLY (DUAL	FUNCTION)	
L5000100-012	1	12 VDC	X	LS 02, 13, 14
L5000100-115	1	115V	Χ	02, 03, 04, 12, 13, 14
L5000100-230	1	230V	Χ	02, 03,04, 12, 13, 14
L5000101-115	1	115V	LD 02, 03, 04	X
L5005300-230	1	230V	LD 02, 03, 04	X
L5000200-012	1	12 VDC	Χ	44 (LS ONLY)
L5000200-115	1	115V	Χ	33, 34, 44
L5000200-230	1	230V	Х	33, 34, 44
L5004100-115	1	115V	54 (LD ONLY)	X
L5004100-230	1	230V	54 (LD ONLY)	X
L5004800-115	1	115V	X	64
L5004900-230	1	230V	X	64
L5005200-115	1	115V	X	LB 02, 03, C3,04,C4
L5005300-230	1	230V	Χ	LB 02, 03,C3, 04,C4

# SERIES A PLUS, C, C PLUS, E AND E-DC DRIVE ASSEMBLY AND CONTROL PANEL (CONT.) PARTS IDENTIFICATION

PART NO.	QUANTITY	VOLTAGE	LC, LD MODELS (DIGIT 3, 4)	LB, LE, LS MODELS (DIGIT 3, 4)			
ITEM NO. 81: CONTROL PANEL ASSEMBLY (SINGLE FUNCTION) FIXED FREQ.							
L5002900-115	1	115V	02, 03, 04	X			
L5002900-230	1	230V	02, 03, 04	X			
L5003000-115	1	115V	54	X			
L5003000-230	1	230V	54	X			
ITEM NO. 81: CONTRO	OL PANEL A	SSEMBLY (EXTER	<b>NAL PACED MODE</b>	LS)			
L5013000-115	1	115V	LC 02, 03, 04	X			
L5013000-230	1	230V	LC 02, 03,04	X			
L5011000-115	1	115V	54 (LC ONLY)	X			
L5011000-230	1	230V	54 (LC ONLY)	X			
L5009300-115	1	115V	X	LB 02, 03,C3, 04,C4			
L5009300-230	1	230V	X	LB 02, 03,C3,04,C4			
L5010900-115	1	115V	Х	64 (LB ONLY)			
L5010900-230	1	230V	Χ	64 (LB ONLY)			
ITEM NO. 85: SIGNAL	<b>CORD (EXT</b>	<b>ERNAL PACED MO</b>	DDELS)				
L9700200-000	1	•	ALL MODELS	ALL MODELS			
ITEM NO. 101: LOCKY	VASHER (E)	<b>(TERNAL PACED N</b>	MODELS)				
L9708700-000	1	-	ALL MODELS	ALL MODELS			
<b>ITEM NO. 102: PANEL</b>	<b>NUT (EXTE</b>	RNAL PACED MOD	DELS)				
L9708600-000	1	-	ALL MODELS	ALL MODELS			
ITEM NO. 107: GROUN	ITEM NO. 107: GROUND LUG KIT (CONTAINS 1 BOLT AND 3 NUTS)						
L3901000-000	1	-	ALL MODELS	ALL MODELS			
ITEM NO. 108: KNOB,	STROKE RA	ATE/SWITCH WITH	SET SCREW				
L1900800-000	2	-	ALL LD MODELS	ALL MODELS			

### FIVE FUNCTION VALVE PARTS IDENTIFICATION



* 1 COUPLING NUT, .38" O.D.(FPP) 2 9 SPRING COUPLING NUT, .38" O.D.(PVD) 10 FLAT WASHER COUPLING NUT, .50" O.D.(FPP) 11 SCREW, FILLISTER #10-32:	1 2 x1.5'la. 6
COUPLING NUT 50" O.D. (EPP) 11 SCREW FILL (STER #10-32)	.1 E11a 6
COOLETTO NOT, 150 O.B. CITT	xi.s (g. o
COUPLING NUT, .50" O.D.(PVD) 12 NUT, HEX #10-32 x .13"t	hk. 6
2 BODY, VALVE, .25"-NPT(FPP) 1 13 LABEL, KNOB(BLACK)	1
BODY, VALVE, .25"-NPT(PVD) 14 LABEL, KNOB 40psi(BLACI	() 1
BODY, VALVE, .38*0.D.TUBE(FPP) LABEL, KNOB 100psi(BLUE	)
BODY, VALVE, .38"O.D.TUBE(PVD) LABEL, KNOB 150psi(GREE	N >
BODY, VALVE, .50*0.D.TUBE(FPP) LABEL, KNOB 250psi(RED)	
BODY, VALVE, .50°0.D.TUBE(PVD) *15 GASKET, O-RING, TFE	1
3 LABEL, 5-FUNCTION 1 16 SCREW, SELF-TAP .75'lg.	2
4 BODY BLOCK 1 17 SPRING, CURVED WASHER	3
5 DIAPHRAGM ASSEMBLY 2 SPRING, CURVED WASHER(2)	50-psi) 2
6 WASHER, FLAT 12 20 MANUAL, 5-FUNCTION VALVI	_ 1
7 KNOB, ADJUSTMENT 2 21 LABEL, 5-FUNCTION VALVE	MODEL 1
8 SPRING, PRV, 40psi 1	
SPRING, PRV, 100psi	
SPRING. PRV. 150psi	
SPRING, PRV, 250psi	

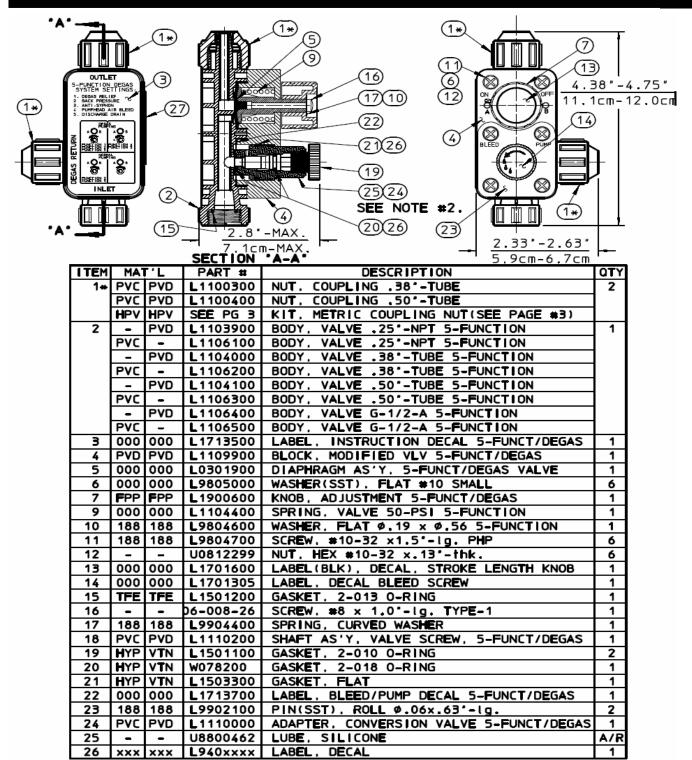
\* = REQUIRED FOR VALVES WITH TUBING CONNECTIONS ONLY.

AC00279.001 14-E-04

### FIVE FUNCTION VALVE PARTS IDENTIFICATION

PART NO.	QUANTITY	SIZE	FIVE FUNCTION VALVES
ITEM NO. 1: COUPLIN	IG NUT		
L1100300-FPP	2	.38" O.D.	5 FUNC VLV in FPP w/ .38"OD CONNECT.
L1100300-PVD	2	.38" O.D.	5 FUNC VLV in PVD w/ .38"OD CONNECT.
L1100400-FPP	2	.50" O.D.	5 FUNC VLV in FPP w/ .5"OD CONNECT.
L1100400-PVD	2	.50" O.D.	5 FUNC VLV in PVD w/ .5"OD CONNECT.
ITEM NO. 2: BODY, V	ALVE		
L1103900-FPP	1	.25" -NPT	5 FUNC VLV in FPP w/ .25"NPT CONNECT.
L1103900-PVD	1	.25" -NPT	5 FUNC VLV in PVD w/ .25"NPT CONNECT.
L1104000-FPP	1	.38" O.D. TUBE	5 FUNC VLV in FPP w/ .38"OD CONNECT.
L1104000-PVD	1	.38" O.D. TUBE	5 FUNC VLV in PVD w/ .38"OD CONNECT.
L1104100-FPP	1	.50" O.D. TUBE	5 FUNC VLV in FPP w/ .5"OD CONNECT.
L1104100-PVD	1	.50 O.D. TUBE	5 FUNC VLV in PVD w/ .5"OD CONNECT.
ITEM NO. 3: LABEL, F		ION	
L1704500-000	1	-	ALL FIVE FUNCTION VALVES
ITEM NO. 4: BODY BL	LOCK		
L1104200-FPP	1	-	ALL FIVE FUNCTION VALVES
ITEM NO. 5: DIAPHRA	AGM & SHAF	T ASSEMBLY	
L0301900-000	2	-	ALL FIVE FUNCTION VALVES
ITEM NO. 6: FLAT WA	SHER		
L9805000-000	6	-	ALL FIVE FUNCTION VALVES
ITEM NO. 7: KNOB, A	DJUSTMEN'	Γ	
L1900600-FPP	2	-	ALL FIVE FUNCTION VALVES
ITEM NO. 8: SPRING,	P.R.V.		
L1104500-000	1	100 PSI	ALL 100 PSI MODEL 5 FUNCTION VALVES
L1104600-000	1	150 PSI	ALL 150 PSI MODEL 5 FUNCTION VALVES
L1104700-000	1	250 PSI	ALL 250 PSI MODEL 5 FUNCTION VALVES
ITEM NO. 9: SPRING			
L1104400-000	1	-	ALL FIVE FUNCTION VALVES
ITEM NO. 10: FLAT W	ASHER		
L9804600-188	2	-	ALL FIVE FUNCTION VALVES
<b>ITEM NO. 11: SCREW</b>	, FILLISTER		
L9804700-188	6	#10 - 32 x 1.5" lg.	ALL FIVE FUNCTION VALVES
ITEM NO. 12: HEX NU	IT		
U0812299	6	#10 - 32 x .125" thk.	ALL FIVE FUNCTION VALVES
L9805100-000	6	washer (not shown)	ALL FIVE FUNCTION VALVES
ITEM NO. 13: LABEL,			
L1704600-000	1	-	ALL FIVE FUNCTION VALVES
ITEM NO. 14: LABEL,	•		
L1701601-000	1 1	100 PSI (BLUE)	ALL 100 PSI MODEL 5 FUNCTION VALVES
L1701602-000	1	150 PSI (GREEN)	ALL 150 PSI MODEL 5 FUNCTION VALVES
L1701603-000	1	250 PSI (RED)	ALL 250 PSI MODEL 5 FUNCTION VALVES
ITEM NO. 15: GASKE	T. O-RING. T		
L1501200-TFE	1 1	-	ALL 5 FUNC VLV w/ TUBING CONNECT.
ITEM NO. 16: SCREW	. SELF-TAP		
L9800200-188	2	.75" lg.	ALL FIVE FUNCTION VALVES
ITEM NO. 17: SPRING			
L9904400-188	2	-	ALL FIVE FUNCTION VALVES
ITEM NO. 18: FLAT W			ALL THE FORM THE VICE
J42020	12	-	ALL FIVE FUNCTION VALVES
074040	16		ALL I IVE I UNUTION VALVEO

### FIVE FUNCTION DEGAS VALVE PARTS IDENTIFICATION

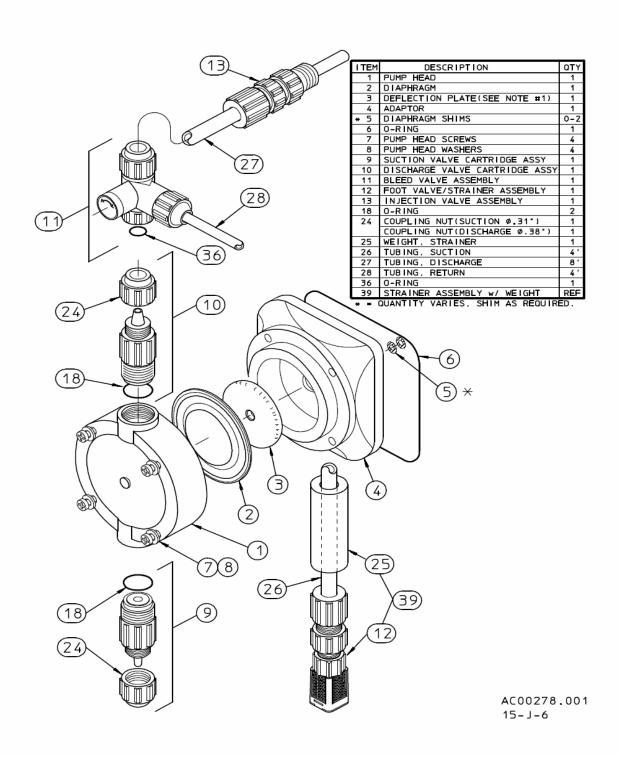


\* = NOT REQUIRED ON NPT OR G-1/2-A CONNECTIONS.

NOTES: 1) WHEN INSTALLING O-RINGS(IT.#20 & #21), LUBE WITH PARKER SUPER O-LUBE (IT.#26) TO PREVENT O-RING DAMAGE.

2) INSTALL CONVERSION VALVE ADAPTER(IT.#25) WITH SMALL BYPASS HOLE IN A VERTICAL POSITION TOWARDS TOP ADJ. KNOB(IT.#7).

### HEAD START ASSEMBLY ("J" Connection) PARTS IDENTIFICATION



### HEAD START ASSEMBLY PARTS IDENTIFICATION

PART NO.	QUANTITY	SIZE	LC, LD, LB, LE MODELS	LP, MP MODELS
ITEM NO. 1: PUMP HE	AD			
L0200900-FPP	1	FPP	02, 12	A2, B2, K2
L0200900-PVC	1	PVC	02	A2
L0200900-PVD	1	PVD	02, 12	A2, B2, K2
L0201000-FPP L0201000-PVC	1	FPP PVC	03, 13, 33 03, 13	A3, B3, D3, K3 A3, B3, K3
L0201000-PVD	1	PVD	03, 13, 33	A3, B3, D3, K3
ITEM NO. 9: SUCTION	I VALVE	1 45	00, 10, 00	710, 50, 50, 110
L3101TCJ-FPP	1	5/16" FPP	02, 03, 12, 13, 33	A2, A3, B2, B3, D3, K2, K3
L3101TCJ-PVC	1	5/16" PVC	02, 03, 13	A2, A3, B3, K3
L3101TCJ-PVD	1	5/16" PVD	02, 03, 12, 13, 33	A2, A3, B2, B3, D3, K2, K3
ITEM NO. 10: DISCHA	RGE VALVE			
L3201TCJ-FPP	1	3/8" FPP	02, 03, 12, 13, 33	A2, A3, B2, B3, D3, K2, K3
L3201TCJ-PVC	1	3/8" PVC	02, 03, 13	A2, A3, B3, K3
L3201TCJ-PVD	1	3/8" PVD	02, 03, 12, 13, 33	A2, A3, B2, B3, D3, K2, K3
ITEM NO. 24: COUPLI	NG NUT (DI	SCHARGE)		
L1100300-FPP	1	3/8" FPP	02, 03, 12, 13, 33	A2, A3, B2, B3, D3, K2, K3
L1100300-PVC	1	3/8" PVC	02, 03, 13	A2, A3, B3, K3
L1100300-PVD	1	3/8" PVD	02, 03, 12, 13, 33	A2, A3, B2, B3, D3, K2, K3
ITEM NO. 24: COUPLI	NG NUT (SU	JCTION)		
L1103400-FPP	1	5/16" FPP	02, 03, 12, 13, 33	A2, A3, B2, B3, D3, K2, K3
L1103400-PVC	1	5/16" PVC	02, 03, 13	A2, A3, B3, K3
L1103400-PVD	1	5/16" PVD	02, 03, 12, 13, 33	A2, A3, B2, B3, D3, K2, K3
<b>ITEM NO.26: SUCTIO</b>	N TUBING			
L9904304-PVC (Clear)	4 ft.	5/16" PVC	ALL MODELS	ALL MODELS
L9904304-PEW (White)	4 ft.	5/16" PEW	ALL MODELS	ALL MODELS
L9904304-PEB (Black)	4 ft.	5/16" PEB	ALL MODELS	ALL MODELS
ITEM NO. 39: FOOT V		AINER ASSEMBLY		TALL MODELO
J60564	1	-	ALL MODELS	ALL MODELS

### Liquid End Parts Directory

The following pages can be used to identify the most commonly requested replacement parts for most PULSAtron pump models. If your pumps liquid end code is not listed refer to the price schedule.

Use the model number from your pump to identify the parts sheet that applies to your pump:

#### **EXAMPLE PUMP MODEL:**

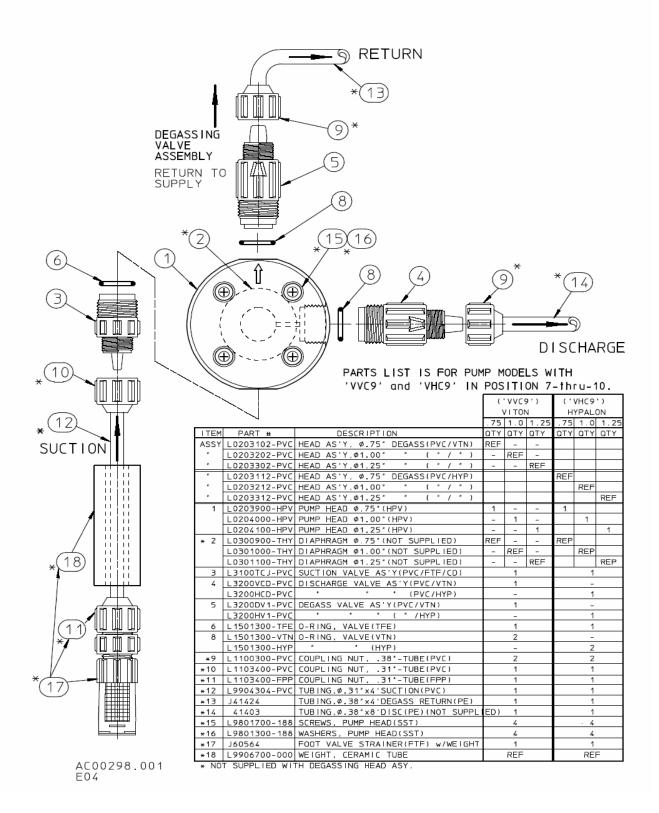
Model: L B 6 4 S A- K T C 1- X X X

The liquid end code for this pump would be:

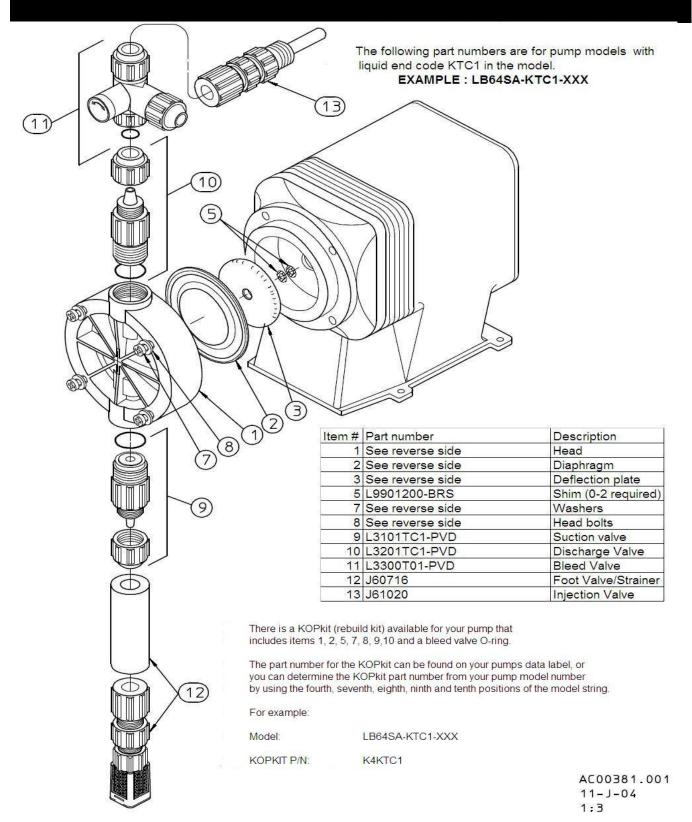
KTC1

Liquid	End Cod	de	<b>PAGE</b>
VVC9 &	VHC9		24
KTC1			25
KTC2			27
KTC3			29
KTC4			31
PHC1			33
PHC2			35
PHC3			37
PHC4			39
PHCB			41
PTC1			43
PTC2			45
PTC3			47
PTC4			49
PTCB			51
PTT1			53
PTT2			55
PTT3			57
PTT4			59
PTTB			61
PVC1			63
PVC2			65
PVC3			67
PVC4			69
PVCB			71
VHC1			73
VHC2			75
VHC3			77
VHC4			79
VTC1			81
VTC2			83
VTC3			85
VTC4			87
VVC1			89
VVC2			91
VVC3			93
VVC4			95
WTC1			97
WTC2			99
WTC3			101
WTC4			103
WTCB			105

### DEGASSIFYING HEAD VVC9 & VHC9 LIQUID END CODES PARTS IDENTIFICATION



### **KTC1 WET END PARTS**



Use the fourth digit in the model number from your pump to identify the part numbers below

#### **EXAMPLE MODEL:**

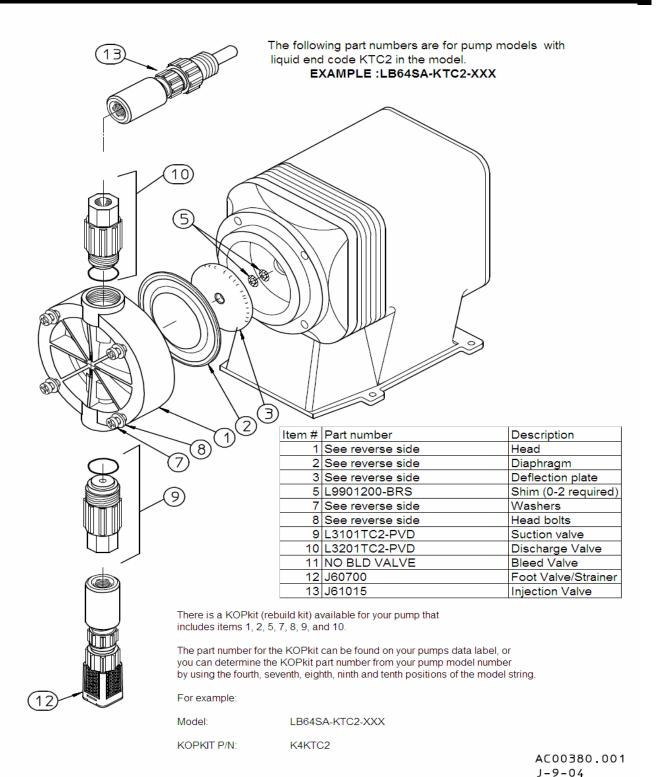
Position	1, 2, 3,4, 5, 6 -7, 8, 9,10-11,12,13
Model:	L B64 SA-KTC1-XXX

For example the pump head (ITEM #1) for this pump would be:

### P/N L0200400-PVD

PART NUMBER	QTY	DESCRIPTION
ITEM NO. 1: PUMP HEA	D (PVD)	
L0200200-PVD	1	2 IN POSITION NUMBER FOUR OF THE MODEL NUMBER
L0200300-PVD	1	3 IN POSITION NUMBER FOUR OF THE MODEL NUMBER
L0200400-PVD	1	4 IN POSITION NUMBER FOUR OF THE MODEL NUMBER
ITEM NO. 2: DIAPHRAG	M	
L0300900-THY	1	2 IN POSITION NUMBER FOUR OF THE MODEL NUMBER
L0301000-THY	1	3 IN POSITION NUMBER FOUR OF THE MODEL NUMBER
L0301100-THY	1	4 IN POSITION NUMBER FOUR OF THE MODEL NUMBER
ITEM NO. 3: DEFLECTION	N PLATE	
L2100200-FPP	1	2 IN POSITION NUMBER FOUR OF THE MODEL NUMBER
L2100300-FPP	1	3 IN POSITION NUMBER FOUR OF THE MODEL NUMBER
L2100400-FPP	1	4 IN POSITION NUMBER FOUR OF THE MODEL NUMBER
ITEM NO. 7 & 8: PUMP H	HEAD SCRE	WS AND WASHERS KIT (CONTAINS BOLTS AND WASHERS)
L3900200-000	1	2,3, OR 4 IN POSITION NUMBER FOUR OF THE MODEL NUMBER
REPLACEMENT FUSES		
L9707300-000	1	E-PLUS, AND E SERIES PUMPS WITH FUSE HOLDER
L9711200-000	1	A -PLUS, C, C-PLUS, AND E SERIES PUMPS WITH PC BOARD MOUNTED FUSE
L9704700-000	1	SERIES E-DC PUMPS
L9700700-250	1	SERIES MP PUMP (CIRCUIT BREAKER)

### **KTC2 WET END PARTS**



1:3

Use the fourth digit in the model number from your pump to identify the part numbers below

#### **EXAMPLE MODEL:**

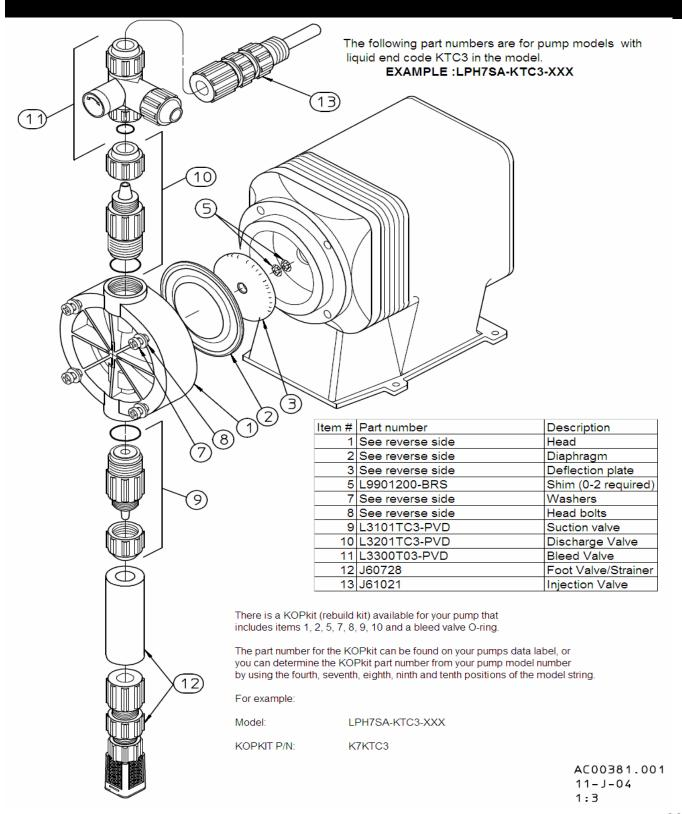
Position	1, 2, 3,4, 5, 6 -7, 8, 9,10-11,12,13
Model:	L B6 <u>4</u> SA- K TC2- XXX

### For example the pump head (ITEM #1) for this pump would be:

### P/N L0200400-PVD

<b>PART NUMBER</b>	QTY	DESCRIPTION
ITEM NO. 1: PUMP HEA	D (PVD)	
L0200200-PVD	1	2 IN POSITION NUMBER FOUR OF THE MODEL NUMBER
L0200300-PVD	1	3 IN POSITION NUMBER FOUR OF THE MODEL NUMBER
L0200400-PVD	1	4 IN POSITION NUMBER FOUR OF THE MODEL NUMBER
<b>ITEM NO. 2: DIAPHRAG</b>	M	
L0300900-THY	1	2 IN POSITION NUMBER FOUR OF THE MODEL NUMBER
L0301000-THY	1	3 IN POSITION NUMBER FOUR OF THE MODEL NUMBER
L0301100-THY	1	4 IN POSITION NUMBER FOUR OF THE MODEL NUMBER
ITEM NO. 3: DEFLECTION	N PLATE	
L2100200-FPP	1	2 IN POSITION NUMBER FOUR OF THE MODEL NUMBER
L2100300-FPP	1	3 IN POSITION NUMBER FOUR OF THE MODEL NUMBER
L2100400-FPP	1	4 IN POSITION NUMBER FOUR OF THE MODEL NUMBER
ITEM NO. 7 & 8: PUMP I	HEAD SCRE	WS AND WASHERS KIT (CONTAINS BOLTS AND WASHERS)
L3900200-000	1	2,3, OR 4 IN POSITION NUMBER FOUR OF THE MODEL NUMBER
REPLACEMENT FUSES		
L9707300-000	1	E-PLUS SERIES, AND E SERIES PUMPS WITH FUSE HOLDER
L9711200-000	1	A -PLUS, C, C-PLUS, AND E SERIES PUMPS WITH PC BOARD MOUNTED FUSE
L9704700-000	1	SERIES E-DC PUMPS
L9700700-250	1	SERIES MP PUMP (CIRCUIT BREAKER)

### **KTC3 WET END PARTS**



Use the fourth digit in the model number from your pump to identify the part numbers below

#### **EXAMPLE MODEL:**

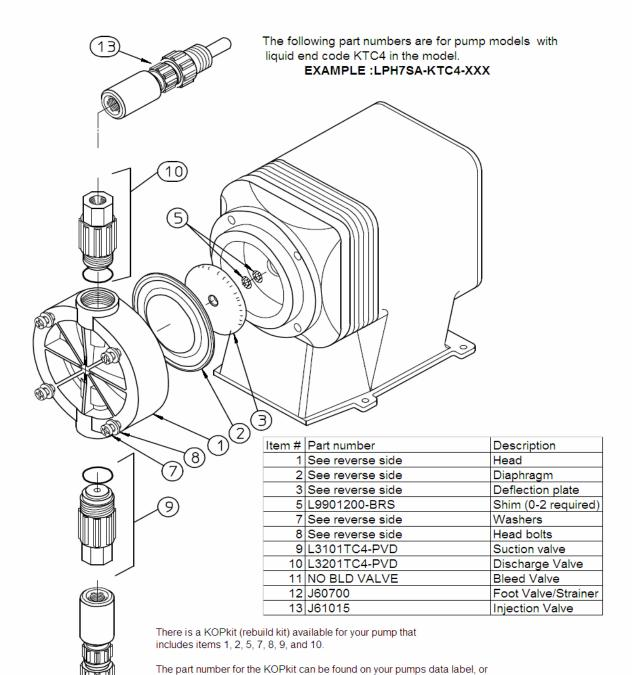
Position	1, 2, 3,4, 5, 6 -7, 8, 9,10-11,12,13
Model:	L PH7 SA- K TC3- XXX

### For example the pump head (ITEM #1) for this pump would be:

### P/N L0200400-PVD

PART NUMBER	QTY	DESCRIPTION
ITEM NO. 1: PUMP HEA	D (PVD)	
L0200400-PVD	1	4 IN POSITION NUMBER FOUR OF THE MODEL NUMBER
L0200500-PVD	1	5 IN POSITION NUMBER FOUR OF THE MODEL NUMBER
L0200600-PVD	1	6 IN POSITION NUMBER FOUR OF THE MODEL NUMBER
L0200700-PVD	1	7 IN POSITION NUMBER FOUR OF THE MODEL NUMBER
ITEM NO. 2: DIAPHRAG	М	
L0301100-THY	1	4 IN POSITION NUMBER FOUR OF THE MODEL NUMBER
L0301200-THY	1	5 IN POSITION NUMBER FOUR OF THE MODEL NUMBER
L0301300-THY	1	6 IN POSITION NUMBER FOUR OF THE MODEL NUMBER
L0301400-THY	1	7 IN POSITION NUMBER FOUR OF THE MODEL NUMBER
ITEM NO. 3: DEFLECTION	N PLATE	
L2100400-FPP	1	4 IN POSITION NUMBER FOUR OF THE MODEL NUMBER
L2100500-FPP	1	5 IN POSITION NUMBER FOUR OF THE MODEL NUMBER
L2100600-FPP	1	6 IN POSITION NUMBER FOUR OF THE MODEL NUMBER
L2100700-FPP	1	7 IN POSITION NUMBER FOUR OF THE MODEL NUMBER
ITEM NO. 7 & 8: PUMP I	HEAD SCRE	EWS AND WASHERS KIT (CONTAINS BOLTS AND WASHERS)
L3900200-000	1	2,3, OR 4 IN POSITION NUMBER FOUR OF THE MODEL NUMBER
L3900300-000	1	5, 6 OR 7 IN POSITION NUMBER FOUR OF THE MODEL NUMBER
REPLACEMENT FUSES		
L9707300-000	1	E-PLUS SERIES, AND E SERIES PUMPS WITH FUSE HOLDER
L9711200-000	1	A -PLUS, C, C-PLUS, AND E SERIES PUMPS WITH PC BOARD MOUNTED FUSE
L9704700-000	1	SERIES E-DC PUMPS
L9700700-250	1	SERIES MP PUMP (CIRCUIT BREAKER)

### **KTC4 WET END PARTS**



you can determine the KOPkit part number from your pump model number

by using the fourth, seventh, eighth, ninth and tenth positions of the model string.

For example:

Model: LPH7SA-KTC4-XXX

KOPKIT P/N: K7KTC4

AC00380,001 J-9-04 1:3

Use the fourth digit in the model number from your pump to identify the part numbers below

#### **EXAMPLE MODEL:**

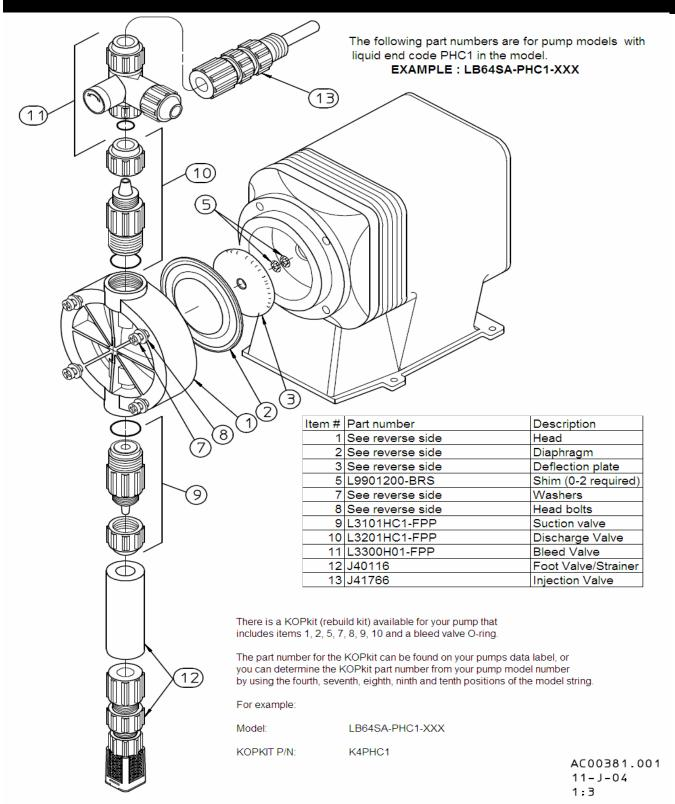
Position	1, 2, 3, 4, 5, 6 -7, 8, 9,10-11,12,13
Model:	L PH7SA-KTC4-XXX

### For example the pump head (ITEM #1) for this pump would be:

#### P/N L0200700-PVD

PART NUMBER	QTY	DESCRIPTION
ITEM NO. 1: PUMP HEA	D (PVD)	
L0200400-PVD	1	4 IN POSITION NUMBER FOUR OF THE MODEL NUMBER
L0200500-PVD	1	5 IN POSITION NUMBER FOUR OF THE MODEL NUMBER
L0200600-PVD	1	6 IN POSITION NUMBER FOUR OF THE MODEL NUMBER
L0200700-PVD	1	7 IN POSITION NUMBER FOUR OF THE MODEL NUMBER
ITEM NO. 2: DIAPHRAG	M	
L0301100-THY	1	4 IN POSITION NUMBER FOUR OF THE MODEL NUMBER
L0301200-THY	1	5 IN POSITION NUMBER FOUR OF THE MODEL NUMBER
L0301300-THY	1	6 IN POSITION NUMBER FOUR OF THE MODEL NUMBER
L0301400-THY	1	7 IN POSITION NUMBER FOUR OF THE MODEL NUMBER
ITEM NO. 3: DEFLECTION	N PLATE	
L2100400-FPP	1	4 IN POSITION NUMBER FOUR OF THE MODEL NUMBER
L2100500-FPP	1	5 IN POSITION NUMBER FOUR OF THE MODEL NUMBER
L2100600-FPP	1	6 IN POSITION NUMBER FOUR OF THE MODEL NUMBER
L2100700-FPP	1	7 IN POSITION NUMBER FOUR OF THE MODEL NUMBER
ITEM NO. 7 & 8: PUMP H	IEAD SCRE	WS AND WASHERS KIT (CONTAINS BOLTS AND WASHERS)
L3900200-000	1	2,3, OR 4 IN POSITION NUMBER FOUR OF THE MODEL NUMBER
L3900300-000	1	5, 6 OR 7 IN POSITION NUMBER FOUR OF THE MODEL NUMBER
REPLACEMENT FUSES		
L9707300-000	1	E-PLUS SERIES, AND E SERIES PUMPS WITH FUSE HOLDER
L9711200-000	1	A -PLUS, C, C-PLUS, AND E SERIES PUMPS WITH PC BOARD MOUNTED FUSE
L9704700-000	1	SERIES E-DC PUMPS
L9700700-250	1	SERIES MP PUMP (CIRCUIT BREAKER)

# **PHC1 WET END PARTS**



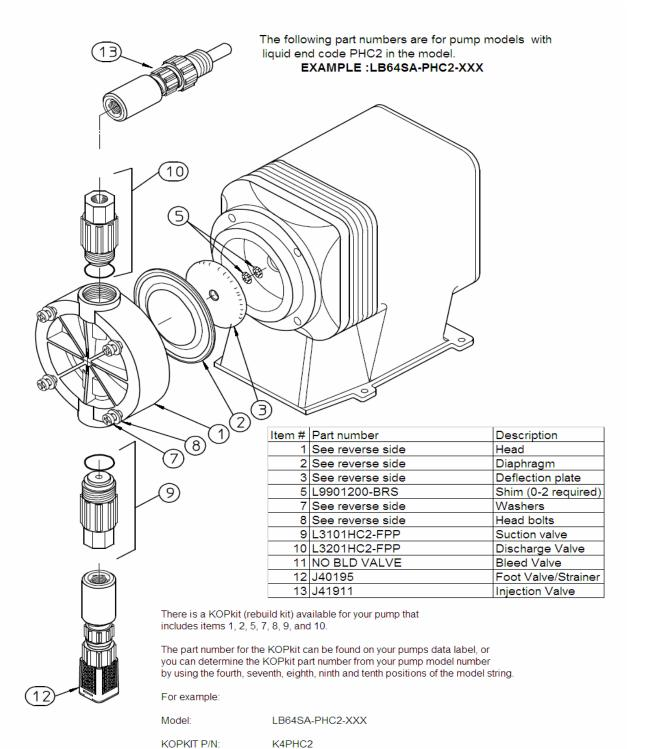
#### **EXAMPLE MODEL:**

Position	1, 2, 3,4, 5, 6 -7, 8, 9,10-11,12,13
Model:	L B6 <u>4</u> SA- P H C 1- X X X

## For example the pump head (ITEM #1) for this pump would be:

<b>PART NUMBER</b>	QTY	DESCRIPTION	
ITEM NO. 1: PUMP HEAD (FPP)			
L0200200-FPP	1	2 IN POSITION NUMBER FOUR OF THE MODEL NUMBER	
L0200300-FPP	1	3 IN POSITION NUMBER FOUR OF THE MODEL NUMBER	
L0200400-FPP	1	4 IN POSITION NUMBER FOUR OF THE MODEL NUMBER	
ITEM NO. 2: DIAPHRAG	М		
L0300900-THY	1	2 IN POSITION NUMBER FOUR OF THE MODEL NUMBER	
L0301000-THY	1	3 IN POSITION NUMBER FOUR OF THE MODEL NUMBER	
L0301100-THY	1	4 IN POSITION NUMBER FOUR OF THE MODEL NUMBER	
ITEM NO. 3: DEFLECTION	ITEM NO. 3: DEFLECTION PLATE		
L2100200-FPP	1	2 IN POSITION NUMBER FOUR OF THE MODEL NUMBER	
L2100300-FPP	1	3 IN POSITION NUMBER FOUR OF THE MODEL NUMBER	
L2100400-FPP	1	4 IN POSITION NUMBER FOUR OF THE MODEL NUMBER	
ITEM NO. 7 & 8: PUMP I	HEAD SCRE	WS AND WASHERS KIT (CONTAINS BOLTS AND WASHERS)	
L3900200-000	1	2,3, OR 4 IN POSITION NUMBER FOUR OF THE MODEL NUMBER	
REPLACEMENT FUSES			
L9707300-000	1	E-PLUS SERIES, AND E SERIES PUMPS WITH FUSE HOLDER	
L9711200-000	1	A -PLUS, C, C-PLUS, AND E SERIES PUMPS WITH PC BOARD MOUNTED FUSE	
L9704700-000	1	SERIES E-DC PUMPS	
L9700700-250	1	SERIES MP PUMP (CIRCUIT BREAKER)	

# **PHC2 WET END PARTS**



AC00380.001 J-9-04 1:3

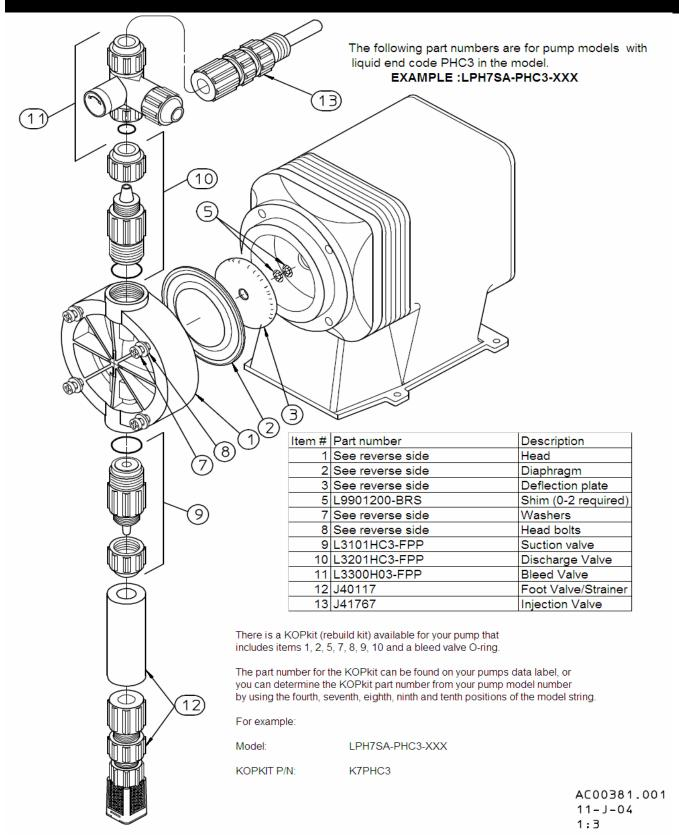
#### **EXAMPLE MODEL:**

Position	1, 2, 3,4, 5, 6 -7, 8, 9,10-11,12,13
Model:	L B6 <u>4</u> SA- P H C2- X X X

## For example the pump head (ITEM #1) for this pump would be:

<b>PART NUMBER</b>	QTY	DESCRIPTION	
ITEM NO. 1: PUMP HEA	ITEM NO. 1: PUMP HEAD (FPP)		
L0200200-FPP	1	2 IN POSITION NUMBER FOUR OF THE MODEL NUMBER	
L0200300-FPP	1	3 IN POSITION NUMBER FOUR OF THE MODEL NUMBER	
L0200400-FPP	1	4 IN POSITION NUMBER FOUR OF THE MODEL NUMBER	
ITEM NO. 2: DIAPHRAG	M		
L0300900-THY	1	2 IN POSITION NUMBER FOUR OF THE MODEL NUMBER	
L0301000-THY	1	3 IN POSITION NUMBER FOUR OF THE MODEL NUMBER	
L0301100-THY	1	4 IN POSITION NUMBER FOUR OF THE MODEL NUMBER	
ITEM NO. 3: DEFLECTION	ITEM NO. 3: DEFLECTION PLATE		
L2100200-FPP	1	2 IN POSITION NUMBER FOUR OF THE MODEL NUMBER	
L2100300-FPP	1	3 IN POSITION NUMBER FOUR OF THE MODEL NUMBER	
L2100400-FPP	1	4 IN POSITION NUMBER FOUR OF THE MODEL NUMBER	
ITEM NO. 7 & 8: PUMP H	HEAD SCRE	WS AND WASHERS KIT (CONTAINS BOLTS AND WASHERS)	
L3900200-000	1	2,3, OR 4 IN POSITION NUMBER FOUR OF THE MODEL NUMBER	
REPLACEMENT FUSES	REPLACEMENT FUSES		
L9707300-000	1	E-PLUS SERIES, AND E SERIES PUMPS WITH FUSE HOLDER	
L9711200-000	1	A -PLUS, C, C-PLUS, AND E SERIES PUMPS WITH PC BOARD MOUNTED FUSE	
L9704700-000	1	SERIES E-DC PUMPS	
L9700700-250	1	SERIES MP PUMP (CIRCUIT BREAKER)	

# **PHC3 WET END PARTS**



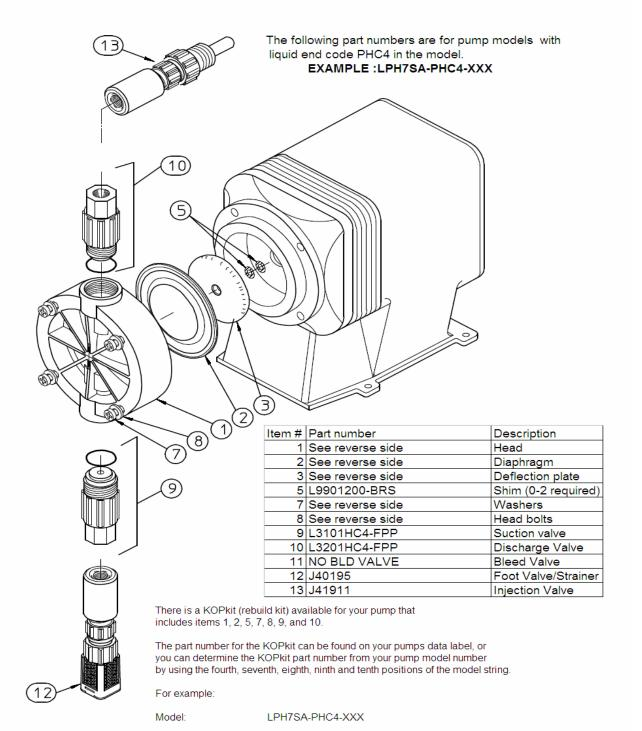
#### **EXAMPLE MODEL:**

Position	1, 2, 3,4, 5, 6 -7, 8, 9,10-11,12,13
Model:	L PH7 SA- PHC3- XXX

## For example the pump head (ITEM #1) for this pump would be:

<b>PART NUMBER</b>	QTY	DESCRIPTION
ITEM NO. 1: PUMP HEA	D (FPP)	
L0200400-FPP	1	4 IN POSITION NUMBER FOUR OF THE MODEL NUMBER
L0200500-FPP	1	5 IN POSITION NUMBER FOUR OF THE MODEL NUMBER
L0200600-FPP	1	6 IN POSITION NUMBER FOUR OF THE MODEL NUMBER
L0200700-FPP	1	7 IN POSITION NUMBER FOUR OF THE MODEL NUMBER
<b>ITEM NO. 2: DIAPHRAG</b>	M	
L0301100-THY	1	4 IN POSITION NUMBER FOUR OF THE MODEL NUMBER
L0301200-THY	1	5 IN POSITION NUMBER FOUR OF THE MODEL NUMBER
L0301300-THY	1	6 IN POSITION NUMBER FOUR OF THE MODEL NUMBER
L0301400-THY	1	7 IN POSITION NUMBER FOUR OF THE MODEL NUMBER
ITEM NO. 3: DEFLECTION	N PLATE	
L2100400-FPP	1	4 IN POSITION NUMBER FOUR OF THE MODEL NUMBER
L2100500-FPP	1	5 IN POSITION NUMBER FOUR OF THE MODEL NUMBER
L2100600-FPP	1	6 IN POSITION NUMBER FOUR OF THE MODEL NUMBER
L2100700-FPP	1	7 IN POSITION NUMBER FOUR OF THE MODEL NUMBER
ITEM NO. 7 & 8: PUMP I	HEAD SCRE	WS AND WASHERS KIT (CONTAINS BOLTS AND WASHERS)
L3900200-000	1	2,3, OR 4 IN POSITION NUMBER FOUR OF THE MODEL NUMBER
L3900300-000	1	5, 6 OR 7 IN POSITION NUMBER FOUR OF THE MODEL NUMBER
REPLACEMENT FUSES		
L9707300-000	1	E-PLUS SERIES, AND E SERIES PUMPS WITH FUSE HOLDER
L9711200-000	1	A -PLUS, C, C-PLUS, AND E SERIES PUMPS WITH PC BOARD MOUNTED FUSE
L9704700-000	1	SERIES E-DC PUMPS
L9700700-250	1	SERIES MP PUMP (CIRCUIT BREAKER)

# **PHC4 WET END PARTS**



KOPKIT P/N:

K7PHC4

AC00380.001 J-9-04 1:3

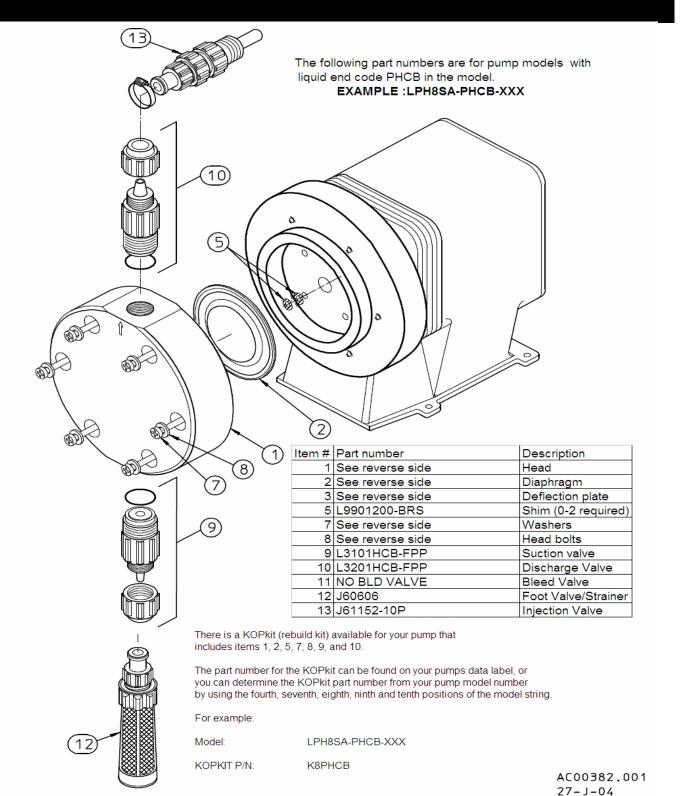
#### **EXAMPLE MODEL:**

Position	1, 2, 3,4, 5, 6 -7, 8, 9,10-11,12,13
Model:	L PH7 SA- PHC4- XXX

## For example the pump head (ITEM #1) for this pump would be:

PART NUMBER	QTY	DESCRIPTION
ITEM NO. 1: PUMP HEA	D (FPP)	
L0200400-FPP	1	4 IN POSITION NUMBER FOUR OF THE MODEL NUMBER
L0200500-FPP	1	5 IN POSITION NUMBER FOUR OF THE MODEL NUMBER
L0200600-FPP	1	6 IN POSITION NUMBER FOUR OF THE MODEL NUMBER
L0200700-FPP	1	7 IN POSITION NUMBER FOUR OF THE MODEL NUMBER
ITEM NO. 2: DIAPHRAG	M	
L0301100-THY	1	4 IN POSITION NUMBER FOUR OF THE MODEL NUMBER
L0301200-THY	1	5 IN POSITION NUMBER FOUR OF THE MODEL NUMBER
L0301300-THY	1	6 IN POSITION NUMBER FOUR OF THE MODEL NUMBER
L0301400-THY	1	7 IN POSITION NUMBER FOUR OF THE MODEL NUMBER
ITEM NO. 3: DEFLECTION	N PLATE	
L2100400-FPP	1	4 IN POSITION NUMBER FOUR OF THE MODEL NUMBER
L2100500-FPP	1	5 IN POSITION NUMBER FOUR OF THE MODEL NUMBER
L2100600-FPP	1	6 IN POSITION NUMBER FOUR OF THE MODEL NUMBER
L2100700-FPP	1	7 IN POSITION NUMBER FOUR OF THE MODEL NUMBER
ITEM NO. 7 & 8: PUMP H	IEAD SCRE	WS AND WASHERS KIT (CONTAINS BOLTS AND WASHERS)
L3900200-000	1	2,3, OR 4 IN POSITION NUMBER FOUR OF THE MODEL NUMBER
L3900300-000	1	5, 6 OR 7 IN POSITION NUMBER FOUR OF THE MODEL NUMBER
REPLACEMENT FUSES		
L9707300-000	1	E-PLUS SERIES, AND E SERIES PUMPS WITH FUSE HOLDER
L9711200-000	1	A -PLUS, C, C-PLUS, AND E SERIES PUMPS WITH PC BOARD MOUNTED FUSE
L9704700-000	1	SERIES E-DC PUMPS
L9700700-250	1	SERIES MP PUMP (CIRCUIT BREAKER)

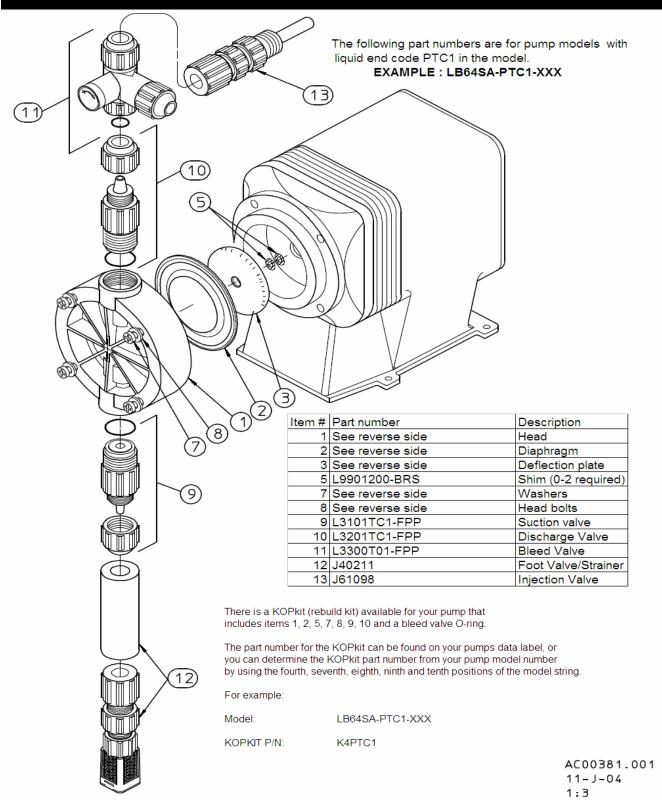
# **PHCB WET END PARTS**



1:3

PART NUMBER	QTY	DESCRIPTION	
ITEM NO. 1: PUMP HEA	D (PPL)		
L0200800-PPL	1		
<b>ITEM NO. 2: DIAPHRAG</b>	M		
L0301600-THY	1		
ITEM NO. 3: DEFLECTIO	ITEM NO. 3: DEFLECTION PLATE		
	0	NOT USED ON THESE MODELS	
ITEM NO. 7 & 8: PUMP H	HEAD SCRE	WS AND WASHERS KIT (CONTAINS BOLTS AND WASHERS)	
L3900400-000	1		
REPLACEMENT FUSES			
L9707300-000	1	E-PLUS SERIES, AND E SERIES PUMPS WITH FUSE HOLDER	
L9700700-250	1	SERIES MP PUMP (CIRCUIT BREAKER)	

# PTC1 WET END PARTS



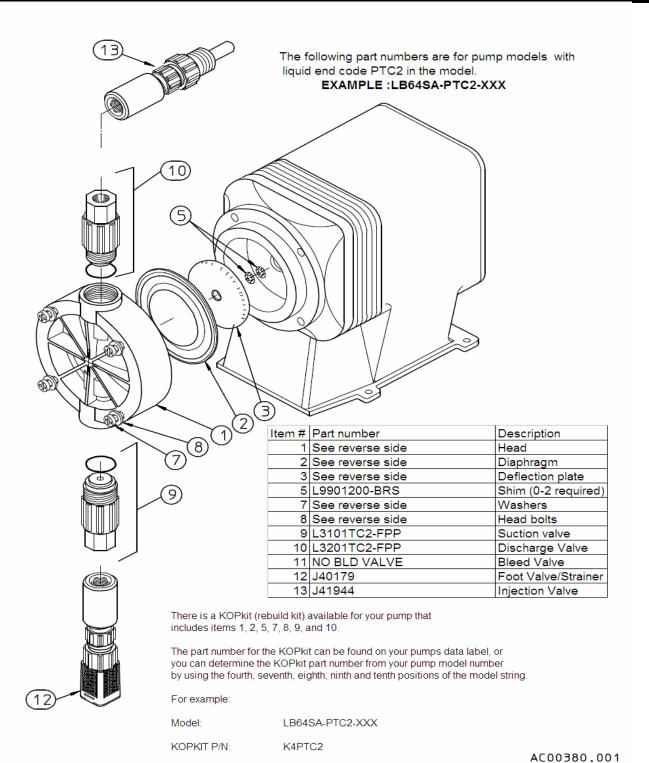
### **EXAMPLE MODEL:**

Position	1, 2, 3,4, 5, 6 -7, 8, 9,10-11,12,13
Model:	L B6 <u>4</u> SA-PTC1-XXX

# For example the pump head (ITEM #1) for this pump would be:

<b>PART NUMBER</b>	QTY	DESCRIPTION	
ITEM NO. 1: PUMP HEA	ITEM NO. 1: PUMP HEAD (FPP)		
L0200200-FPP	1	2 IN POSITION NUMBER FOUR OF THE MODEL NUMBER	
L0200300-FPP	1	3 IN POSITION NUMBER FOUR OF THE MODEL NUMBER	
L0200400-FPP	1	4 IN POSITION NUMBER FOUR OF THE MODEL NUMBER	
ITEM NO. 2: DIAPHRAG	M		
L0300900-THY	1	2 IN POSITION NUMBER FOUR OF THE MODEL NUMBER	
L0301000-THY	1	3 IN POSITION NUMBER FOUR OF THE MODEL NUMBER	
L0301100-THY	1	4 IN POSITION NUMBER FOUR OF THE MODEL NUMBER	
ITEM NO. 3: DEFLECTION	ITEM NO. 3: DEFLECTION PLATE		
L2100200-FPP	1	2 IN POSITION NUMBER FOUR OF THE MODEL NUMBER	
L2100300-FPP	1	3 IN POSITION NUMBER FOUR OF THE MODEL NUMBER	
L2100400-FPP	1	4 IN POSITION NUMBER FOUR OF THE MODEL NUMBER	
ITEM NO. 7 & 8: PUMP H	HEAD SCRE	WS AND WASHERS KIT (CONTAINS BOLTS AND WASHERS)	
L3900200-000	1	2,3, OR 4 IN POSITION NUMBER FOUR OF THE MODEL NUMBER	
REPLACEMENT FUSES	REPLACEMENT FUSES		
L9707300-000	1	E-PLUS SERIES, AND E SERIES PUMPS WITH FUSE HOLDER	
L9711200-000	1	A -PLUS, C, C-PLUS, AND E SERIES PUMPS WITH PC BOARD MOUNTED FUSE	
L9704700-000	1	SERIES E-DC PUMPS	
L9700700-250	1	SERIES MP PUMP (CIRCUIT BREAKER)	

# **PTC2 WET END PARTS**



J-9-04 1:3

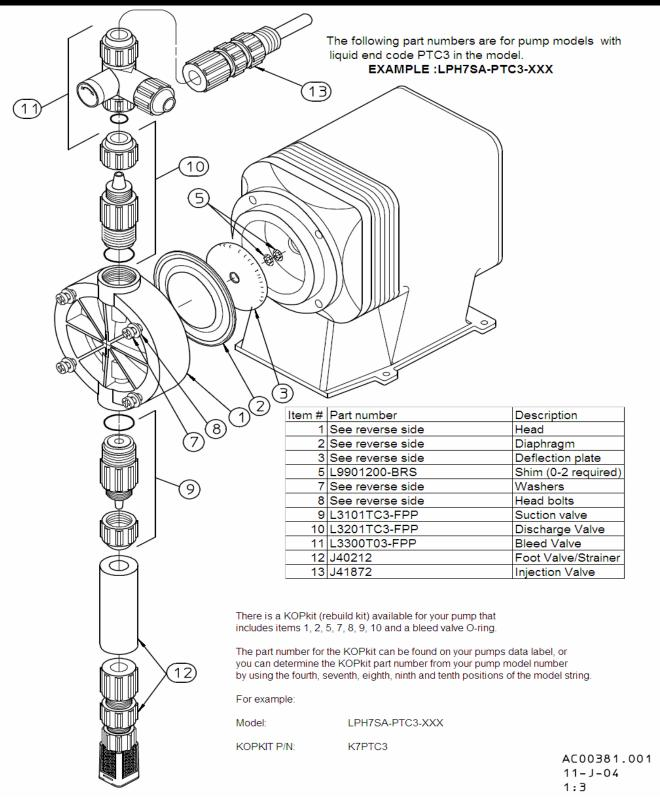
### **EXAMPLE MODEL:**

Position	1, 2, 3,4, 5, 6 -7, 8, 9,10-11,12,13
Model:	L B6 <u>4</u> SA-PTC2-XXX

# For example the pump head (ITEM #1) for this pump would be:

<b>PART NUMBER</b>	QTY	DESCRIPTION	
ITEM NO. 1: PUMP HEA	ITEM NO. 1: PUMP HEAD (FPP)		
L0200200-FPP	1	2 IN POSITION NUMBER FOUR OF THE MODEL NUMBER	
L0200300-FPP	1	3 IN POSITION NUMBER FOUR OF THE MODEL NUMBER	
L0200400-FPP	1	4 IN POSITION NUMBER FOUR OF THE MODEL NUMBER	
ITEM NO. 2: DIAPHRAG	M		
L0300900-THY	1	2 IN POSITION NUMBER FOUR OF THE MODEL NUMBER	
L0301000-THY	1	3 IN POSITION NUMBER FOUR OF THE MODEL NUMBER	
L0301100-THY	1	4 IN POSITION NUMBER FOUR OF THE MODEL NUMBER	
ITEM NO. 3: DEFLECTION	N PLATE		
L2100200-FPP	1	2 IN POSITION NUMBER FOUR OF THE MODEL NUMBER	
L2100300-FPP	1	3 IN POSITION NUMBER FOUR OF THE MODEL NUMBER	
L2100400-FPP	1	4 IN POSITION NUMBER FOUR OF THE MODEL NUMBER	
ITEM NO. 7 & 8: PUMP H	HEAD SCRE	WS AND WASHERS KIT (CONTAINS BOLTS AND WASHERS)	
L3900200-000	1	2,3, OR 4 IN POSITION NUMBER FOUR OF THE MODEL NUMBER	
REPLACEMENT FUSES			
L9707300-000	1	E-PLUS SERIES, AND E SERIES PUMPS WITH FUSE HOLDER	
L9711200-000	1	A -PLUS, C, C-PLUS, AND E SERIES PUMPS WITH PC BOARD MOUNTED FUSE	
L9704700-000	1	SERIES E-DC PUMPS	
L9700700-250	1	SERIES MP PUMP (CIRCUIT BREAKER)	

# PTC3 WET END PARTS



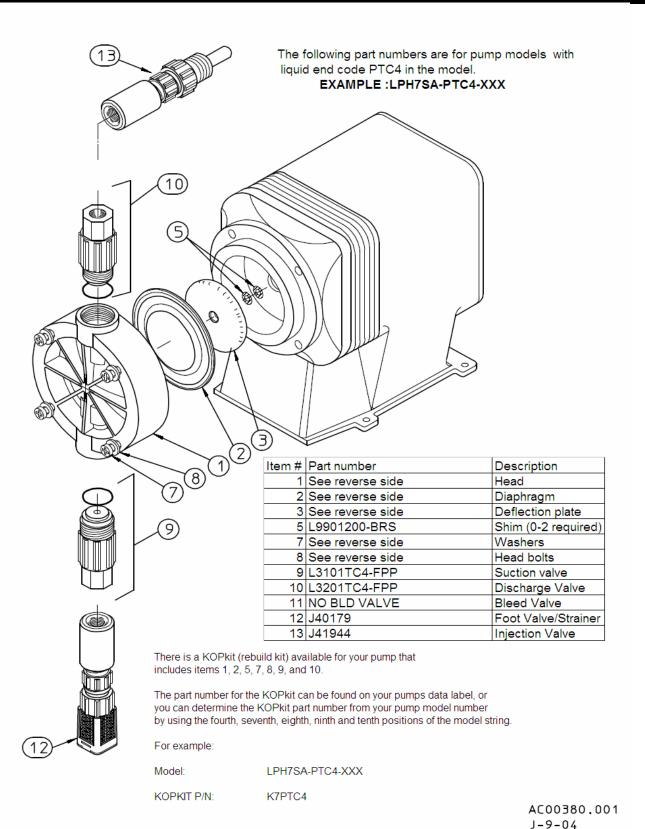
#### **EXAMPLE MODEL:**

Position	1, 2, 3,4, 5, 6 -7, 8, 9,10-11,12,13
Model:	L PH7 SA- PTC3- XXX

## For example the pump head (ITEM #1) for this pump would be:

PART NUMBER	QTY	DESCRIPTION
ITEM NO. 1: PUMP HEA	D (FPP)	
L0200400-FPP	1	4 IN POSITION NUMBER FOUR OF THE MODEL NUMBER
L0200500-FPP	1	5 IN POSITION NUMBER FOUR OF THE MODEL NUMBER
L0200600-FPP	1	6 IN POSITION NUMBER FOUR OF THE MODEL NUMBER
L0200700-FPP	1	7 IN POSITION NUMBER FOUR OF THE MODEL NUMBER
ITEM NO. 2: DIAPHRAG	M	
L0301100-THY	1	4 IN POSITION NUMBER FOUR OF THE MODEL NUMBER
L0301200-THY	1	5 IN POSITION NUMBER FOUR OF THE MODEL NUMBER
L0301300-THY	1	6 IN POSITION NUMBER FOUR OF THE MODEL NUMBER
L0301400-THY	1	7 IN POSITION NUMBER FOUR OF THE MODEL NUMBER
ITEM NO. 3: DEFLECTION	N PLATE	
L2100400-FPP	1	4 IN POSITION NUMBER FOUR OF THE MODEL NUMBER
L2100500-FPP	1	5 IN POSITION NUMBER FOUR OF THE MODEL NUMBER
L2100600-FPP	1	6 IN POSITION NUMBER FOUR OF THE MODEL NUMBER
L2100700-FPP	1	7 IN POSITION NUMBER FOUR OF THE MODEL NUMBER
ITEM NO. 7 & 8: PUMP H	IEAD SCRE	WS AND WASHERS KIT (CONTAINS BOLTS AND WASHERS)
L3900200-000	1	2,3, OR 4 IN POSITION NUMBER FOUR OF THE MODEL NUMBER
L3900300-000	1	5, 6 OR 7 IN POSITION NUMBER FOUR OF THE MODEL NUMBER
REPLACEMENT FUSES		
L9707300-000	1	E-PLUS SERIES, AND E SERIES PUMPS WITH FUSE HOLDER
L9711200-000	1	A -PLUS, C, C-PLUS, AND E SERIES PUMPS WITH PC BOARD MOUNTED FUSE
L9704700-000	1	SERIES E-DC PUMPS
L9700700-250	1	SERIES MP PUMP (CIRCUIT BREAKER)

# PTC4 WET END PARTS



1:3

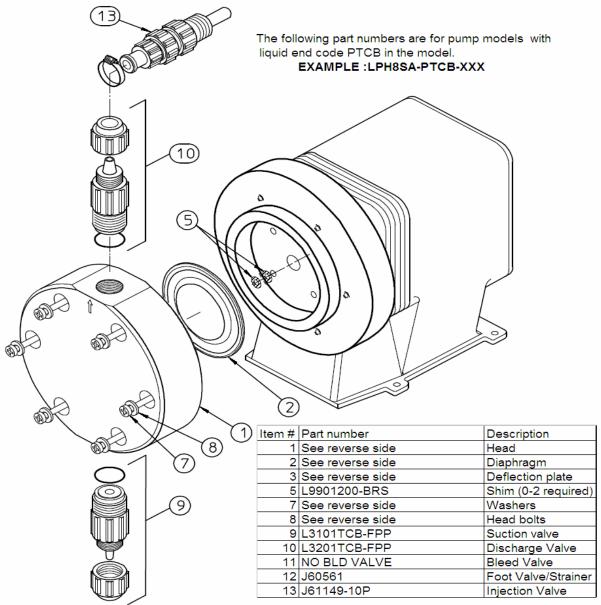
#### **EXAMPLE MODEL:**

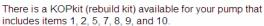
Position	1, 2, 3,4, 5, 6 -7, 8, 9,10-11,12,13
Model:	L PH7 SA- PTC4- XXX

## For example the pump head (ITEM #1) for this pump would be:

PART NUMBER	QTY	DESCRIPTION	
ITEM NO. 1: PUMP HEA	D (FPP)		
L0200400-FPP	1	4 IN POSITION NUMBER FOUR OF THE MODEL NUMBER	
L0200500-FPP	1	5 IN POSITION NUMBER FOUR OF THE MODEL NUMBER	
L0200600-FPP	1	6 IN POSITION NUMBER FOUR OF THE MODEL NUMBER	
L0200700-FPP	1	7 IN POSITION NUMBER FOUR OF THE MODEL NUMBER	
ITEM NO. 2: DIAPHRAG	М		
L0301100-THY	1	4 IN POSITION NUMBER FOUR OF THE MODEL NUMBER	
L0301200-THY	1	5 IN POSITION NUMBER FOUR OF THE MODEL NUMBER	
L0301300-THY	1	6 IN POSITION NUMBER FOUR OF THE MODEL NUMBER	
L0301400-THY	1	7 IN POSITION NUMBER FOUR OF THE MODEL NUMBER	
ITEM NO. 3: DEFLECTION	ITEM NO. 3: DEFLECTION PLATE		
L2100400-FPP	1	4 IN POSITION NUMBER FOUR OF THE MODEL NUMBER	
L2100500-FPP	1	5 IN POSITION NUMBER FOUR OF THE MODEL NUMBER	
L2100600-FPP	1	6 IN POSITION NUMBER FOUR OF THE MODEL NUMBER	
L2100700-FPP	1	7 IN POSITION NUMBER FOUR OF THE MODEL NUMBER	
ITEM NO. 7 & 8: PUMP I	HEAD SCRE	EWS AND WASHERS KIT (CONTAINS BOLTS AND WASHERS)	
L3900200-000	1	2,3, OR 4 IN POSITION NUMBER FOUR OF THE MODEL NUMBER	
L3900300-000	1	5, 6 OR 7 IN POSITION NUMBER FOUR OF THE MODEL NUMBER	
REPLACEMENT FUSES	REPLACEMENT FUSES		
L9707300-000	1	E-PLUS SERIES, AND E SERIES PUMPS WITH FUSE HOLDER	
L9711200-000	1	A -PLUS, C, C-PLUS, AND E SERIES PUMPS WITH PC BOARD MOUNTED FUSE	
L9704700-000	1	SERIES E-DC PUMPS	
L9700700-250	1	SERIES MP PUMP (CIRCUIT BREAKER)	

# **PTCB WET END PARTS**





The part number for the KOPkit can be found on your pumps data label, or you can determine the KOPkit part number from your pump model number by using the fourth, seventh, eighth, ninth and tenth positions of the model string.

For example:

12

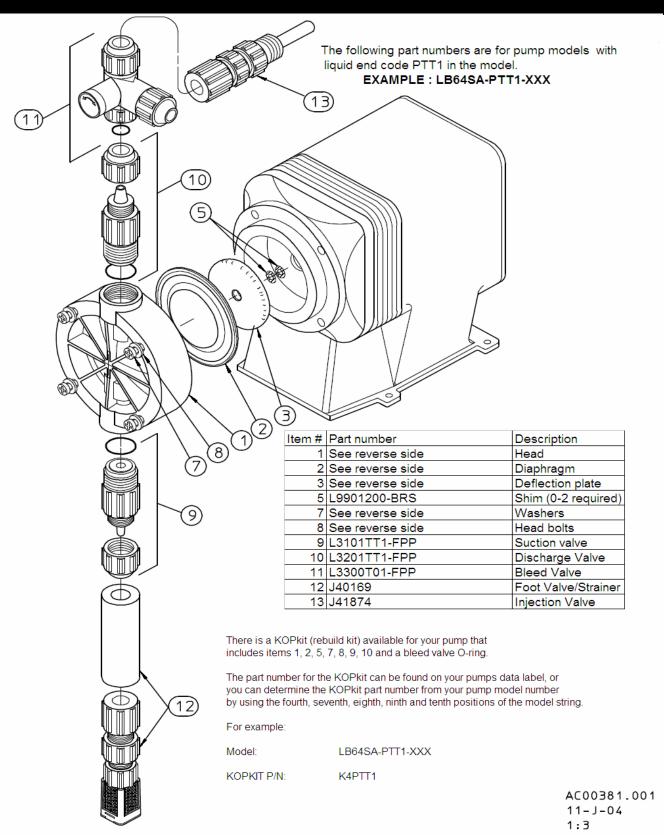
Model: LPH8SA-PTCB-XXX

KOPKIT P/N: K8PTCB

AC00382.001 27-J-04 1:3

<b>PART NUMBER</b>	QTY	DESCRIPTION			
ITEM NO. 1: PUMP HEA	ITEM NO. 1: PUMP HEAD (PPL)				
L0200800-PPL	1				
ITEM NO. 2: DIAPHRAGM					
L0301600-THY	1				
ITEM NO. 3: DEFLECTION PLATE					
	0	NOT USED ON THESE MODELS			
ITEM NO. 7 & 8: PUMP I	HEAD SCRE	WS AND WASHERS KIT (CONTAINS BOLTS AND WASHERS)			
L3900400-000	1				
REPLACEMENT FUSES					
L9707300-000	1	E-PLUS SERIES, AND E SERIES PUMPS WITH FUSE HOLDER			
L9700700-250	1	SERIES MP PUMP (CIRCUIT BREAKER)			

# **PTT1 WET END PARTS**



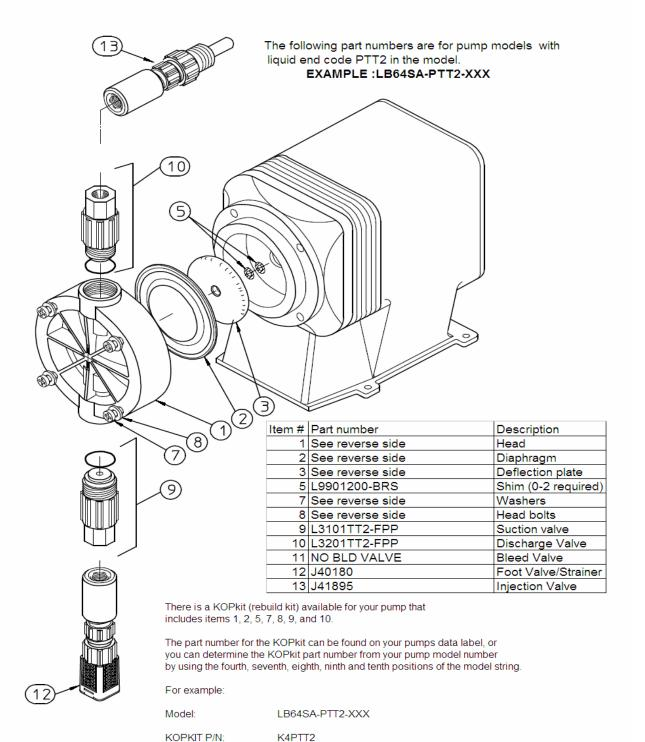
### **EXAMPLE MODEL:**

Position	1, 2, 3,4, 5, 6 -7, 8, 9,10-11,12,13
Model:	L B6 <u>4</u> SA-PTT1-XXX

# For example the pump head (ITEM #1) for this pump would be:

<b>PART NUMBER</b>	QTY	DESCRIPTION	
ITEM NO. 1: PUMP HEA	ITEM NO. 1: PUMP HEAD (FPP)		
L0200200-FPP	1	2 IN POSITION NUMBER FOUR OF THE MODEL NUMBER	
L0200300-FPP	1	3 IN POSITION NUMBER FOUR OF THE MODEL NUMBER	
L0200400-FPP	1	4 IN POSITION NUMBER FOUR OF THE MODEL NUMBER	
ITEM NO. 2: DIAPHRAG	M		
L0300900-THY	1	2 IN POSITION NUMBER FOUR OF THE MODEL NUMBER	
L0301000-THY	1	3 IN POSITION NUMBER FOUR OF THE MODEL NUMBER	
L0301100-THY	1	4 IN POSITION NUMBER FOUR OF THE MODEL NUMBER	
ITEM NO. 3: DEFLECTION	N PLATE		
L2100200-FPP	1	2 IN POSITION NUMBER FOUR OF THE MODEL NUMBER	
L2100300-FPP	1	3 IN POSITION NUMBER FOUR OF THE MODEL NUMBER	
L2100400-FPP	1	4 IN POSITION NUMBER FOUR OF THE MODEL NUMBER	
ITEM NO. 7 & 8: PUMP H	HEAD SCRE	WS AND WASHERS KIT (CONTAINS BOLTS AND WASHERS)	
L3900200-000	1	2,3, OR 4 IN POSITION NUMBER FOUR OF THE MODEL NUMBER	
REPLACEMENT FUSES			
L9707300-000	1	E-PLUS SERIES, AND E SERIES PUMPS WITH FUSE HOLDER	
L9711200-000	1	A -PLUS, C, C-PLUS, AND E SERIES PUMPS WITH PC BOARD MOUNTED FUSE	
L9704700-000	1	SERIES E-DC PUMPS	
L9700700-250	1	SERIES MP PUMP (CIRCUIT BREAKER)	

# **PTT2 WET END PARTS**



AC00380.001 J-9-04 1:3

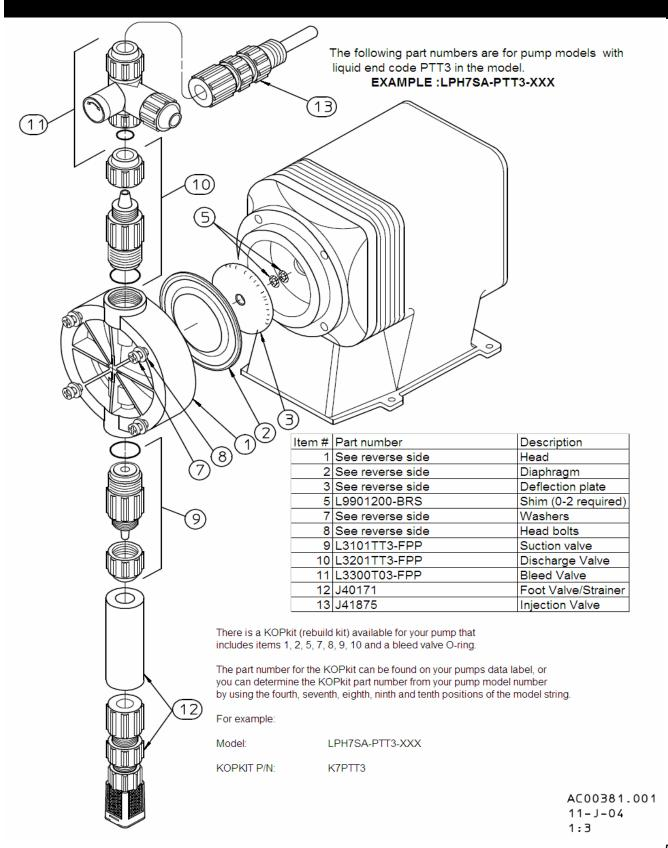
### **EXAMPLE MODEL:**

Position	1, 2, 3,4, 5, 6 -7, 8, 9,10-11,12,13
Model:	L B6 <u>4</u> SA-PTT2-XXX

# For example the pump head (ITEM #1) for this pump would be:

<b>PART NUMBER</b>	QTY	DESCRIPTION	
ITEM NO. 1: PUMP HEA	ITEM NO. 1: PUMP HEAD (FPP)		
L0200200-FPP	1	2 IN POSITION NUMBER FOUR OF THE MODEL NUMBER	
L0200300-FPP	1	3 IN POSITION NUMBER FOUR OF THE MODEL NUMBER	
L0200400-FPP	1	4 IN POSITION NUMBER FOUR OF THE MODEL NUMBER	
ITEM NO. 2: DIAPHRAG	М		
L0300900-THY	1	2 IN POSITION NUMBER FOUR OF THE MODEL NUMBER	
L0301000-THY	1	3 IN POSITION NUMBER FOUR OF THE MODEL NUMBER	
L0301100-THY	1	4 IN POSITION NUMBER FOUR OF THE MODEL NUMBER	
ITEM NO. 3: DEFLECTION	N PLATE		
L2100200-FPP	1	2 IN POSITION NUMBER FOUR OF THE MODEL NUMBER	
L2100300-FPP	1	3 IN POSITION NUMBER FOUR OF THE MODEL NUMBER	
L2100400-FPP	1	4 IN POSITION NUMBER FOUR OF THE MODEL NUMBER	
ITEM NO. 7 & 8: PUMP I	ITEM NO. 7 & 8: PUMP HEAD SCREWS AND WASHERS KIT (CONTAINS BOLTS AND WASHERS)		
L3900200-000	1	2,3, OR 4 IN POSITION NUMBER FOUR OF THE MODEL NUMBER	
REPLACEMENT FUSES			
L9707300-000	1	E-PLUS SERIES, AND E SERIES PUMPS WITH FUSE HOLDER	
L9711200-000	1	A -PLUS, C, C-PLUS, AND E SERIES PUMPS WITH PC BOARD MOUNTED FUSE	
L9704700-000	1	SERIES E-DC PUMPS	
L9700700-250	1	SERIES MP PUMP (CIRCUIT BREAKER)	

# **PTT3 WET END PARTS**



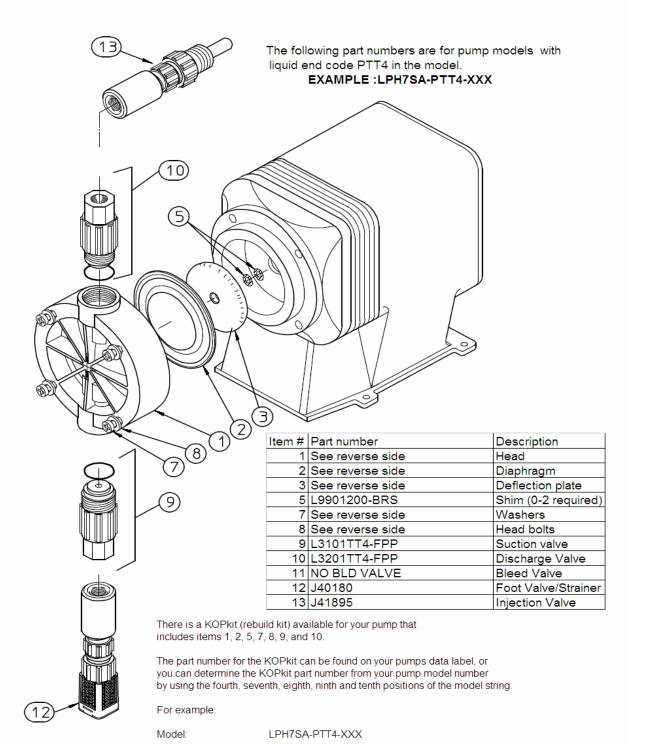
#### **EXAMPLE MODEL:**

Position	1, 2, 3,4, 5, 6 -7, 8, 9,10-11,12,13
Model:	L PH7 SA- PTT3- XXX

## For example the pump head (ITEM #1) for this pump would be:

PART NUMBER	QTY	DESCRIPTION	
ITEM NO. 1: PUMP HEA	D (FPP)		
L0200400-FPP	1	4 IN POSITION NUMBER FOUR OF THE MODEL NUMBER	
L0200500-FPP	1	5 IN POSITION NUMBER FOUR OF THE MODEL NUMBER	
L0200600-FPP	1	6 IN POSITION NUMBER FOUR OF THE MODEL NUMBER	
L0200700-FPP	1	7 IN POSITION NUMBER FOUR OF THE MODEL NUMBER	
ITEM NO. 2: DIAPHRAG	М		
L0301100-THY	1	4 IN POSITION NUMBER FOUR OF THE MODEL NUMBER	
L0301200-THY	1	5 IN POSITION NUMBER FOUR OF THE MODEL NUMBER	
L0301300-THY	1	6 IN POSITION NUMBER FOUR OF THE MODEL NUMBER	
L0301400-THY	1	7 IN POSITION NUMBER FOUR OF THE MODEL NUMBER	
ITEM NO. 3: DEFLECTION	ITEM NO. 3: DEFLECTION PLATE		
L2100400-FPP	1	4 IN POSITION NUMBER FOUR OF THE MODEL NUMBER	
L2100500-FPP	1	5 IN POSITION NUMBER FOUR OF THE MODEL NUMBER	
L2100600-FPP	1	6 IN POSITION NUMBER FOUR OF THE MODEL NUMBER	
L2100700-FPP	1	7 IN POSITION NUMBER FOUR OF THE MODEL NUMBER	
ITEM NO. 7 & 8: PUMP I	HEAD SCRE	EWS AND WASHERS KIT (CONTAINS BOLTS AND WASHERS)	
L3900200-000	1	2,3, OR 4 IN POSITION NUMBER FOUR OF THE MODEL NUMBER	
L3900300-000	1	5, 6 OR 7 IN POSITION NUMBER FOUR OF THE MODEL NUMBER	
REPLACEMENT FUSES			
L9707300-000	1	E-PLUS SERIES, AND E SERIES PUMPS WITH FUSE HOLDER	
L9711200-000	1	A -PLUS, C, C-PLUS, AND E SERIES PUMPS WITH PC BOARD MOUNTED FUSE	
L9704700-000	1	SERIES E-DC PUMPS	
L9700700-250	1	SERIES MP PUMP (CIRCUIT BREAKER)	

# PTT4 WET END PARTS



KOPKIT P/N:

K7PTT4

AC00380.001 J-9-04 1:3

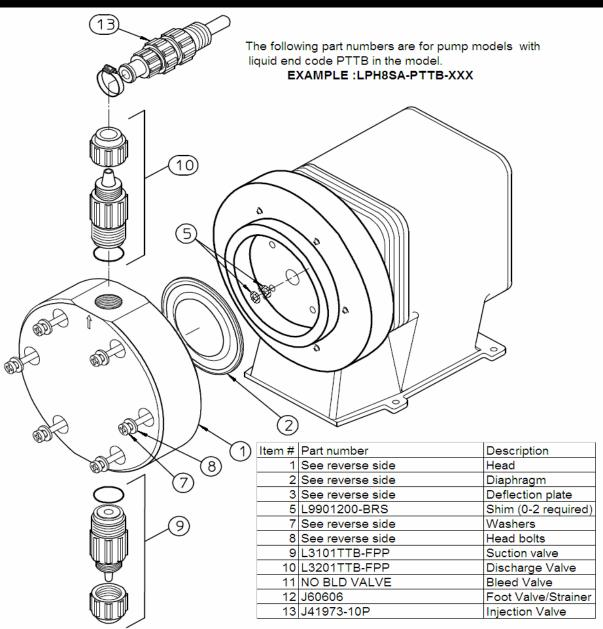
#### **EXAMPLE MODEL:**

Position	1, 2, 3,4, 5, 6 -7, 8, 9,10-11,12,13
Model:	L PH7 SA- PTT4- XXX

## For example the pump head (ITEM #1) for this pump would be:

<b>PART NUMBER</b>	QTY	DESCRIPTION	
ITEM NO. 1: PUMP HEAD (FPP)			
L0200400-FPP	1	4 IN POSITION NUMBER FOUR OF THE MODEL NUMBER	
L0200500-FPP	1	5 IN POSITION NUMBER FOUR OF THE MODEL NUMBER	
L0200600-FPP	1	6 IN POSITION NUMBER FOUR OF THE MODEL NUMBER	
L0200700-FPP	1	7 IN POSITION NUMBER FOUR OF THE MODEL NUMBER	
ITEM NO. 2: DIAPHRAGM			
L0301100-THY	1	4 IN POSITION NUMBER FOUR OF THE MODEL NUMBER	
L0301200-THY	1	5 IN POSITION NUMBER FOUR OF THE MODEL NUMBER	
L0301300-THY	1	6 IN POSITION NUMBER FOUR OF THE MODEL NUMBER	
L0301400-THY	1	7 IN POSITION NUMBER FOUR OF THE MODEL NUMBER	
ITEM NO. 3: DEFLECTION PLATE			
L2100400-FPP	1	4 IN POSITION NUMBER FOUR OF THE MODEL NUMBER	
L2100500-FPP	1	5 IN POSITION NUMBER FOUR OF THE MODEL NUMBER	
L2100600-FPP	1	6 IN POSITION NUMBER FOUR OF THE MODEL NUMBER	
L2100700-FPP	1	7 IN POSITION NUMBER FOUR OF THE MODEL NUMBER	
ITEM NO. 7 & 8: PUMP H	IEAD SCRE	WS AND WASHERS KIT (CONTAINS BOLTS AND WASHERS)	
L3900200-000	1	2,3, OR 4 IN POSITION NUMBER FOUR OF THE MODEL NUMBER	
L3900300-000	1	5, 6 OR 7 IN POSITION NUMBER FOUR OF THE MODEL NUMBER	
REPLACEMENT FUSES			
L9707300-000	1	E-PLUS SERIES, AND E SERIES PUMPS WITH FUSE HOLDER	
L9711200-000	1	A -PLUS, C, C-PLUS, AND E SERIES PUMPS WITH PC BOARD MOUNTED FUSE	
L9704700-000	1	SERIES E-DC PUMPS	
L9700700-250	1	SERIES MP PUMP (CIRCUIT BREAKER)	

# PTTB WET END PARTS



There is a KOPkit (rebuild kit) available for your pump that includes items 1, 2, 5, 7, 8, 9, and 10.

The part number for the KOPkit can be found on your pumps data label, or you can determine the KOPkit part number from your pump model number by using the fourth, seventh, eighth, ninth and tenth positions of the model string.

For example:

12

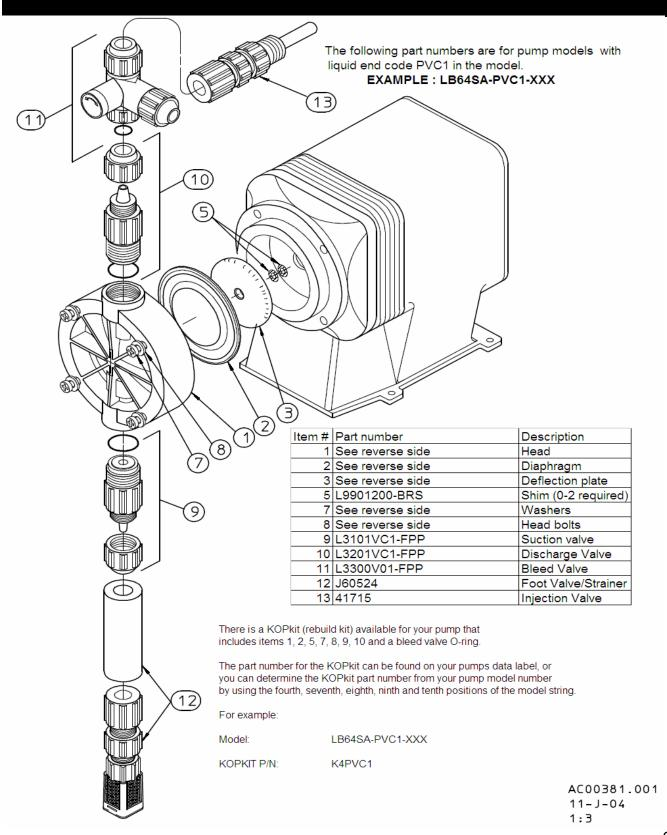
Model: LPH8SA-PTTB-XXX

KOPKIT P/N: K8PTTB

AC00382.001 27-J-04 1:3

<b>PART NUMBER</b>	QTY	DESCRIPTION
ITEM NO. 1: PUMP HEAD (PPL)		
L0200800-PPL	1	
ITEM NO. 2: DIAPHRAGM		
L0301600-THY	1	
ITEM NO. 3: DEFLECTION PLATE		
	0	NOT USED ON THESE MODELS
ITEM NO. 7 & 8: PUMP H	HEAD SCRE	WS AND WASHERS KIT (CONTAINS BOLTS AND WASHERS)
L3900400-000	1	
REPLACEMENT FUSES		
L9707300-000	1	E-PLUS SERIES, AND E SERIES PUMPS WITH FUSE HOLDER
L9700700-250	1	SERIES MP PUMP (CIRCUIT BREAKER)

# **PVC1 WET END PARTS**



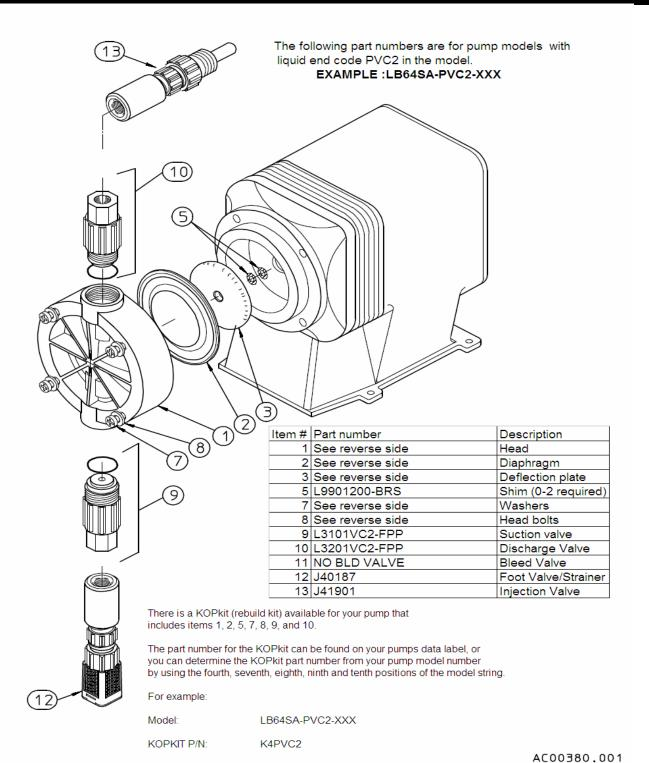
### **EXAMPLE MODEL:**

Position	1, 2, 3,4, 5, 6 -7, 8, 9,10-11,12,13
Model:	L B6 <u>4</u> SA-PVC1-XXX

# For example the pump head (ITEM #1) for this pump would be:

<b>PART NUMBER</b>	QTY	DESCRIPTION	
ITEM NO. 1: PUMP HEA	ITEM NO. 1: PUMP HEAD (FPP)		
L0200200-FPP	1	2 IN POSITION NUMBER FOUR OF THE MODEL NUMBER	
L0200300-FPP	1	3 IN POSITION NUMBER FOUR OF THE MODEL NUMBER	
L0200400-FPP	1	4 IN POSITION NUMBER FOUR OF THE MODEL NUMBER	
ITEM NO. 2: DIAPHRAGM			
L0300900-THY	1	2 IN POSITION NUMBER FOUR OF THE MODEL NUMBER	
L0301000-THY	1	3 IN POSITION NUMBER FOUR OF THE MODEL NUMBER	
L0301100-THY	1	4 IN POSITION NUMBER FOUR OF THE MODEL NUMBER	
ITEM NO. 3: DEFLECTION PLATE			
L2100200-FPP	1	2 IN POSITION NUMBER FOUR OF THE MODEL NUMBER	
L2100300-FPP	1	3 IN POSITION NUMBER FOUR OF THE MODEL NUMBER	
L2100400-FPP	1	4 IN POSITION NUMBER FOUR OF THE MODEL NUMBER	
ITEM NO. 7 & 8: PUMP H	HEAD SCRE	WS AND WASHERS KIT (CONTAINS BOLTS AND WASHERS)	
L3900200-000	1	2,3, OR 4 IN POSITION NUMBER FOUR OF THE MODEL NUMBER	
REPLACEMENT FUSES			
L9707300-000	1	E-PLUS SERIES, AND E SERIES PUMPS WITH FUSE HOLDER	
L9711200-000	1	A -PLUS, C, C-PLUS, AND E SERIES PUMPS WITH PC BOARD MOUNTED FUSE	
L9704700-000	1	SERIES E-DC PUMPS	
L9700700-250	1	SERIES MP PUMP (CIRCUIT BREAKER)	

# **PVC2 WET END PARTS**



J-9-04 1:3

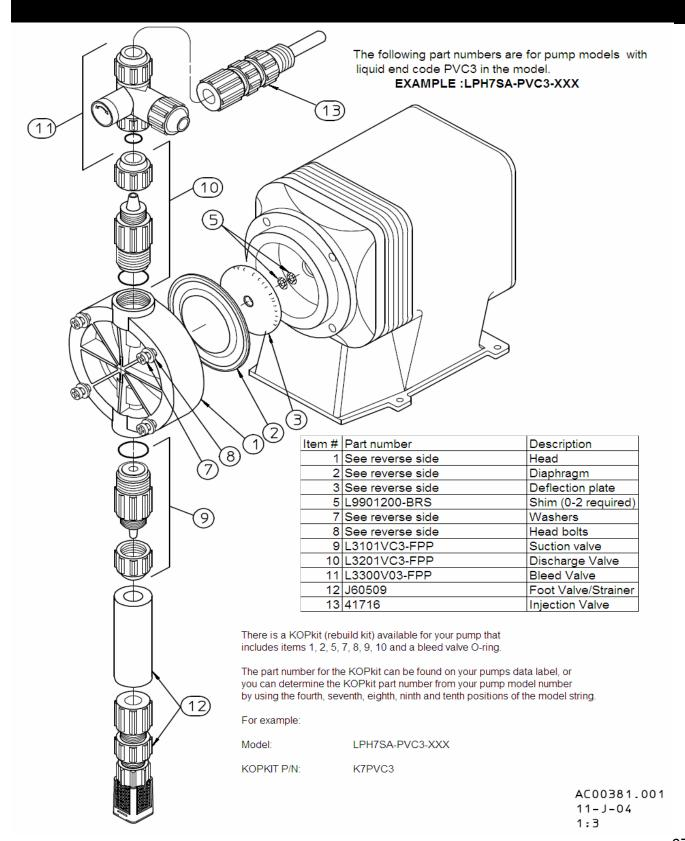
### **EXAMPLE MODEL:**

Position	1, 2, 3,4, 5, 6 -7, 8, 9,10-11,12,13
Model:	L B6 <u>4</u> SA-PVC2-XXX

# For example the pump head (ITEM #1) for this pump would be:

<b>PART NUMBER</b>	QTY	DESCRIPTION	
ITEM NO. 1: PUMP HEA	ITEM NO. 1: PUMP HEAD (FPP)		
L0200200-FPP	1	2 IN POSITION NUMBER FOUR OF THE MODEL NUMBER	
L0200300-FPP	1	3 IN POSITION NUMBER FOUR OF THE MODEL NUMBER	
L0200400-FPP	1	4 IN POSITION NUMBER FOUR OF THE MODEL NUMBER	
ITEM NO. 2: DIAPHRAGM			
L0300900-THY	1	2 IN POSITION NUMBER FOUR OF THE MODEL NUMBER	
L0301000-THY	1	3 IN POSITION NUMBER FOUR OF THE MODEL NUMBER	
L0301100-THY	1	4 IN POSITION NUMBER FOUR OF THE MODEL NUMBER	
ITEM NO. 3: DEFLECTION PLATE			
L2100200-FPP	1	2 IN POSITION NUMBER FOUR OF THE MODEL NUMBER	
L2100300-FPP	1	3 IN POSITION NUMBER FOUR OF THE MODEL NUMBER	
L2100400-FPP	1	4 IN POSITION NUMBER FOUR OF THE MODEL NUMBER	
ITEM NO. 7 & 8: PUMP I	IEAD SCRE	WS AND WASHERS KIT (CONTAINS BOLTS AND WASHERS)	
L3900200-000	1	2,3, OR 4 IN POSITION NUMBER FOUR OF THE MODEL NUMBER	
REPLACEMENT FUSES			
L9707300-000	1	E-PLUS SERIES, AND E SERIES PUMPS WITH FUSE HOLDER	
L9711200-000	1	A -PLUS, C, C-PLUS, AND E SERIES PUMPS WITH PC BOARD MOUNTED FUSE	
L9704700-000	1	SERIES E-DC PUMPS	
L9700700-250	1	SERIES MP PUMP (CIRCUIT BREAKER)	

# **PVC3 WET END PARTS**



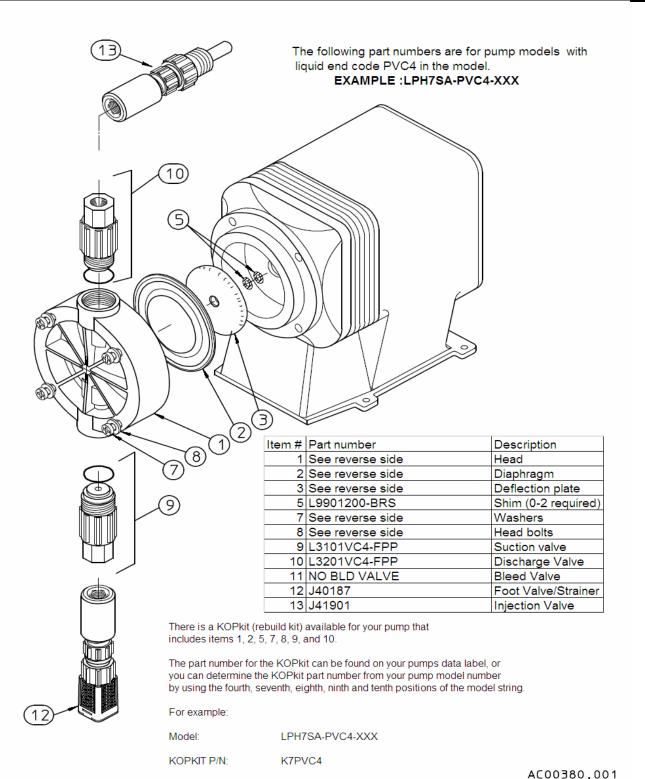
### **EXAMPLE MODEL:**

Position	1, 2, 3,4, 5, 6 -7, 8, 9,10-11,12,13
Model:	L PH7 SA- P V C 3- X X X

# For example the pump head (ITEM #1) for this pump would be:

PART NUMBER	QTY	DESCRIPTION	
ITEM NO. 1: PUMP HEAD (FPP)			
L0200400-FPP	1	4 IN POSITION NUMBER FOUR OF THE MODEL NUMBER	
L0200500-FPP	1	5 IN POSITION NUMBER FOUR OF THE MODEL NUMBER	
L0200600-FPP	1	6 IN POSITION NUMBER FOUR OF THE MODEL NUMBER	
L0200700-FPP	1	7 IN POSITION NUMBER FOUR OF THE MODEL NUMBER	
ITEM NO. 2: DIAPHRAGM			
L0301100-THY	1	4 IN POSITION NUMBER FOUR OF THE MODEL NUMBER	
L0301200-THY	1	5 IN POSITION NUMBER FOUR OF THE MODEL NUMBER	
L0301300-THY	1	6 IN POSITION NUMBER FOUR OF THE MODEL NUMBER	
L0301400-THY	1	7 IN POSITION NUMBER FOUR OF THE MODEL NUMBER	
ITEM NO. 3: DEFLECTION PLATE			
L2100400-FPP	1	4 IN POSITION NUMBER FOUR OF THE MODEL NUMBER	
L2100500-FPP	1	5 IN POSITION NUMBER FOUR OF THE MODEL NUMBER	
L2100600-FPP	1	6 IN POSITION NUMBER FOUR OF THE MODEL NUMBER	
L2100700-FPP	1	7 IN POSITION NUMBER FOUR OF THE MODEL NUMBER	
ITEM NO. 7 & 8: PUMP H	IEAD SCRE	WS AND WASHERS KIT (CONTAINS BOLTS AND WASHERS)	
L3900200-000	1	2,3, OR 4 IN POSITION NUMBER FOUR OF THE MODEL NUMBER	
L3900300-000	1	5, 6 OR 7 IN POSITION NUMBER FOUR OF THE MODEL NUMBER	
REPLACEMENT FUSES			
L9707300-000	1	E-PLUS SERIES, AND E SERIES PUMPS WITH FUSE HOLDER	
L9711200-000	1	A -PLUS, C, C-PLUS, AND E SERIES PUMPS WITH PC BOARD MOUNTED FUSE	
L9704700-000	1	SERIES E-DC PUMPS	
L9700700-250	1	SERIES MP PUMP (CIRCUIT BREAKER)	

## **PVC4 WET END PARTS**



J-9-04 1:3

#### **EXAMPLE MODEL:**

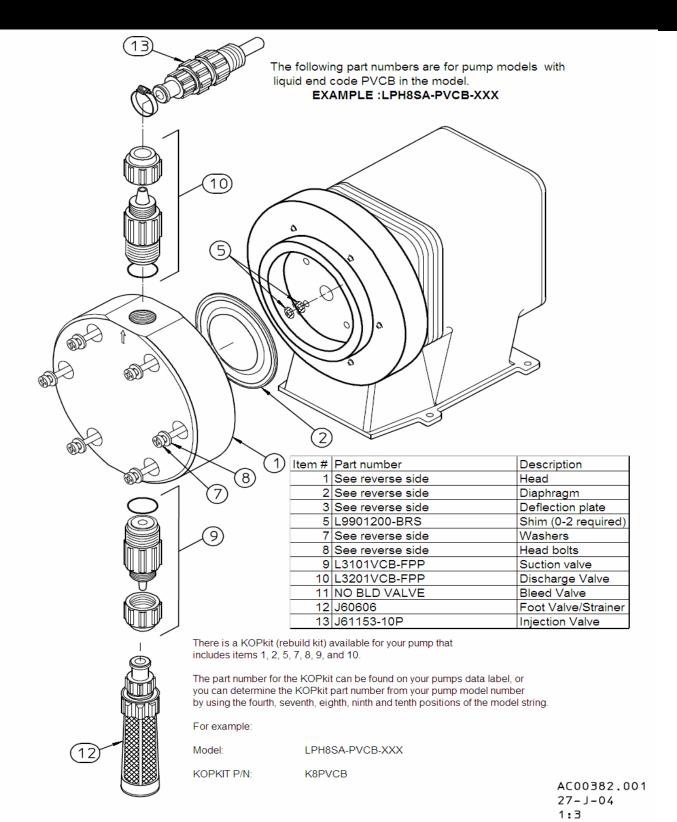
Position	1, 2, 3,4, 5, 6 -7, 8, 9,10-11,12,13
Model:	L PH7 SA- P V C 4- X X X

## For example the pump head (ITEM #1) for this pump would be:

## P/N L0200700-FPP

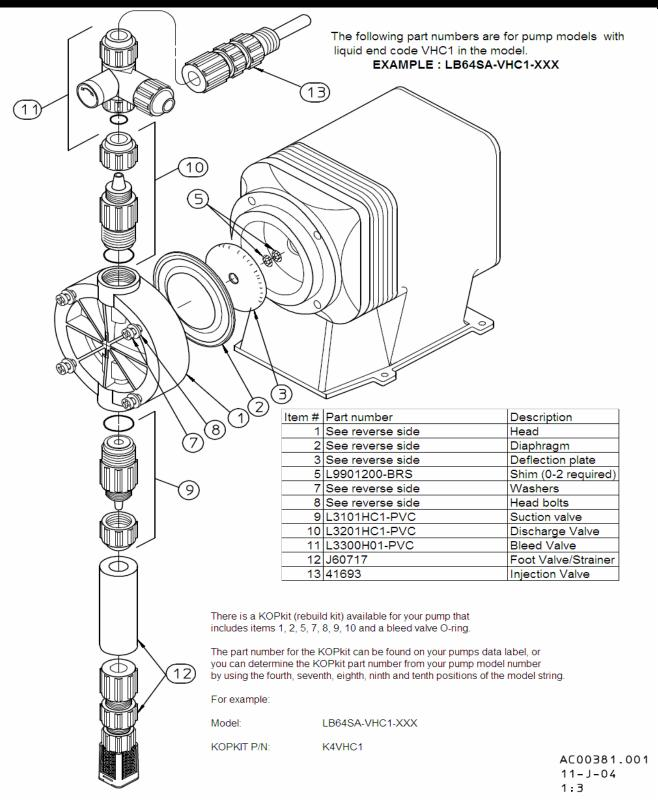
PART NUMBER	QTY	DESCRIPTION	
ITEM NO. 1: PUMP HEA	D (FPP)		
L0200400-FPP	1	4 IN POSITION NUMBER FOUR OF THE MODEL NUMBER	
L0200500-FPP	1	5 IN POSITION NUMBER FOUR OF THE MODEL NUMBER	
L0200600-FPP	1	6 IN POSITION NUMBER FOUR OF THE MODEL NUMBER	
L0200700-FPP	1	7 IN POSITION NUMBER FOUR OF THE MODEL NUMBER	
ITEM NO. 2: DIAPHRAG	M		
L0301100-THY	1	4 IN POSITION NUMBER FOUR OF THE MODEL NUMBER	
L0301200-THY	1	5 IN POSITION NUMBER FOUR OF THE MODEL NUMBER	
L0301300-THY	1	6 IN POSITION NUMBER FOUR OF THE MODEL NUMBER	
L0301400-THY	1	7 IN POSITION NUMBER FOUR OF THE MODEL NUMBER	
ITEM NO. 3: DEFLECTION	ON PLATE		
L2100400-FPP	1	4 IN POSITION NUMBER FOUR OF THE MODEL NUMBER	
L2100500-FPP	1	5 IN POSITION NUMBER FOUR OF THE MODEL NUMBER	
L2100600-FPP	1	6 IN POSITION NUMBER FOUR OF THE MODEL NUMBER	
L2100700-FPP	1	7 IN POSITION NUMBER FOUR OF THE MODEL NUMBER	
ITEM NO. 7 & 8: PUMP I	HEAD SCRE	EWS AND WASHERS KIT (CONTAINS BOLTS AND WASHERS)	
L3900200-000	1	2,3, OR 4 IN POSITION NUMBER FOUR OF THE MODEL NUMBER	
L3900300-000	1	5, 6 OR 7 IN POSITION NUMBER FOUR OF THE MODEL NUMBER	
REPLACEMENT FUSES	REPLACEMENT FUSES		
L9707300-000	1	E-PLUS SERIES, AND E SERIES PUMPS WITH FUSE HOLDER	
L9711200-000	1	A -PLUS, C, C-PLUS, AND E SERIES PUMPS WITH PC BOARD MOUNTED FUSE	
L9704700-000	1	SERIES E-DC PUMPS	
L9700700-250	1	SERIES MP PUMP (CIRCUIT BREAKER)	

# **PVCB WET END PARTS**



<b>PART NUMBER</b>	QTY	DESCRIPTION	
ITEM NO. 1: PUMP HEA	D (PPL)		
L0200800-PPL	1		
ITEM NO. 2: DIAPHRAG	М		
L0301600-THY	1		
ITEM NO. 3: DEFLECTION PLATE			
	0	NOT USED ON THESE MODELS	
ITEM NO. 7 & 8: PUMP H	ITEM NO. 7 & 8: PUMP HEAD SCREWS AND WASHERS KIT (CONTAINS BOLTS AND WASHERS)		
L3900400-000	1		
REPLACEMENT FUSES			
L9707300-000	1	E-PLUS SERIES, AND E SERIES PUMPS WITH FUSE HOLDER	
L9700700-250	1	SERIES MP PUMP (CIRCUIT BREAKER)	

# **VHC1 WET END PARTS**



#### **EXAMPLE MODEL:**

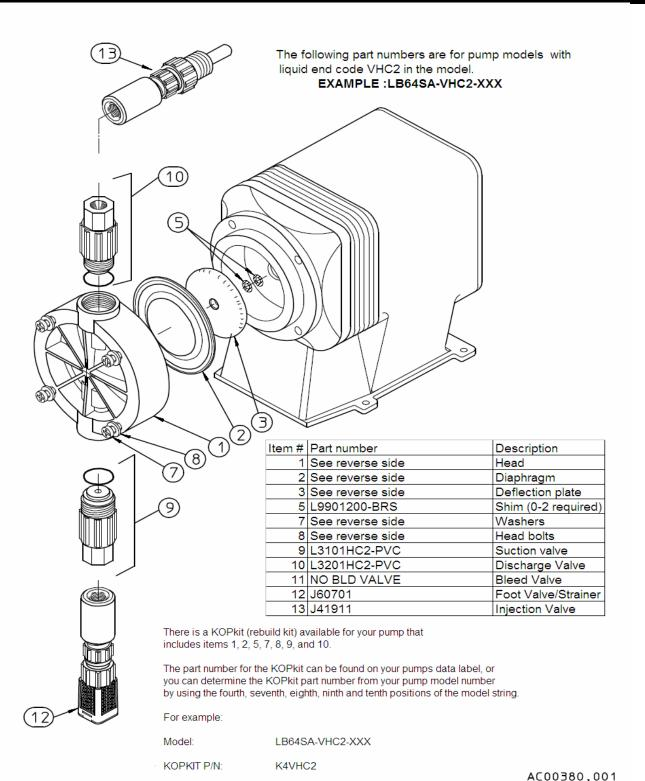
Position	1, 2, 3,4, 5, 6 -7, 8, 9,10-11,12,13
Model:	L B6 <u>4</u> SA- V HC1- XXX

## For example the pump head (ITEM #1) for this pump would be:

## P/N L0200400-PVC

<b>PART NUMBER</b>	QTY	DESCRIPTION	
ITEM NO. 1: PUMP HEA	D (PVC)		
L0200900-PVC	1	2 IN POSITION NUMBER FOUR OF THE MODEL NUMBER	
L0200300-PVC	1	3 IN POSITION NUMBER FOUR OF THE MODEL NUMBER	
L0200400-PVC	1	4 IN POSITION NUMBER FOUR OF THE MODEL NUMBER	
<b>ITEM NO. 2: DIAPHRAG</b>	M		
L0300900-THY	1	2 IN POSITION NUMBER FOUR OF THE MODEL NUMBER	
L0301000-THY	1	3 IN POSITION NUMBER FOUR OF THE MODEL NUMBER	
L0301100-THY	1	4 IN POSITION NUMBER FOUR OF THE MODEL NUMBER	
ITEM NO. 3: DEFLECTION	N PLATE		
L2100200-FPP	1	2 IN POSITION NUMBER FOUR OF THE MODEL NUMBER	
L2100300-FPP	1	3 IN POSITION NUMBER FOUR OF THE MODEL NUMBER	
L2100400-FPP	1	4 IN POSITION NUMBER FOUR OF THE MODEL NUMBER	
ITEM NO. 7 & 8: PUMP I	HEAD SCRE	WS AND WASHERS KIT (CONTAINS BOLTS AND WASHERS)	
L3900200-000	1	2,3, OR 4 IN POSITION NUMBER FOUR OF THE MODEL NUMBER	
REPLACEMENT FUSES	REPLACEMENT FUSES		
L9707300-000	1	E-PLUS SERIES, AND E SERIES PUMPS WITH FUSE HOLDER	
L9711200-000	1	A -PLUS, C, C-PLUS, AND E SERIES PUMPS WITH PC BOARD MOUNTED FUSE	
L9704700-000	1	SERIES E-DC PUMPS	
L9700700-250	1	SERIES MP PUMP (CIRCUIT BREAKER)	

# **VHC2 WET END PARTS**



J-9-04 1:3

#### **EXAMPLE MODEL:**

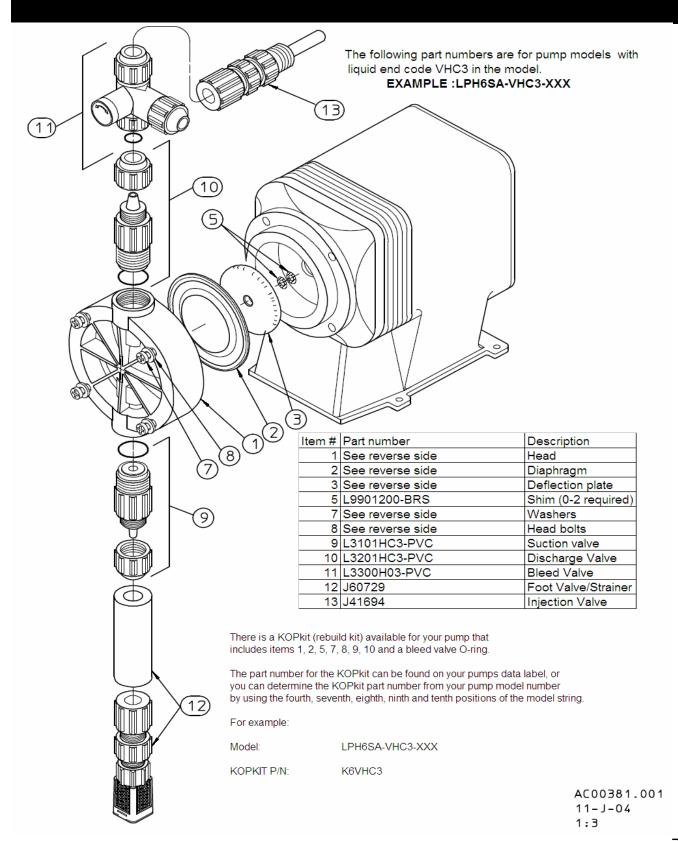
Position	1, 2, 3,4, 5, 6 -7, 8, 9,10-11,12,13
Model:	L B6 <u>4</u> SA- V HC2- XXX

## For example the pump head (ITEM #1) for this pump would be:

## P/N L0200400-PVC

<b>PART NUMBER</b>	QTY	DESCRIPTION
ITEM NO. 1: PUMP HEA	D (PVC)	
L0200900-PVC	1	2 IN POSITION NUMBER FOUR OF THE MODEL NUMBER
L0200300-PVC	1	3 IN POSITION NUMBER FOUR OF THE MODEL NUMBER
L0200400-PVC	1	4 IN POSITION NUMBER FOUR OF THE MODEL NUMBER
ITEM NO. 2: DIAPHRAG	M	
L0300900-THY	1	2 IN POSITION NUMBER FOUR OF THE MODEL NUMBER
L0301000-THY	1	3 IN POSITION NUMBER FOUR OF THE MODEL NUMBER
L0301100-THY	1	4 IN POSITION NUMBER FOUR OF THE MODEL NUMBER
ITEM NO. 3: DEFLECTION	N PLATE	
L2100200-FPP	1	2 IN POSITION NUMBER FOUR OF THE MODEL NUMBER
L2100300-FPP	1	3 IN POSITION NUMBER FOUR OF THE MODEL NUMBER
L2100400-FPP	1	4 IN POSITION NUMBER FOUR OF THE MODEL NUMBER
ITEM NO. 7 & 8: PUMP I	IEAD SCRE	WS AND WASHERS KIT (CONTAINS BOLTS AND WASHERS)
L3900200-000	1	2,3, OR 4 IN POSITION NUMBER FOUR OF THE MODEL NUMBER
REPLACEMENT FUSES		
L9707300-000	1	E-PLUS SERIES, AND E SERIES PUMPS WITH FUSE HOLDER
L9711200-000	1	A -PLUS, C, C-PLUS, AND E SERIES PUMPS WITH PC BOARD MOUNTED FUSE
L9704700-000	1	SERIES E-DC PUMPS
L9700700-250	1	SERIES MP PUMP (CIRCUIT BREAKER)

# **VHC3 WET END PARTS**



#### **EXAMPLE MODEL:**

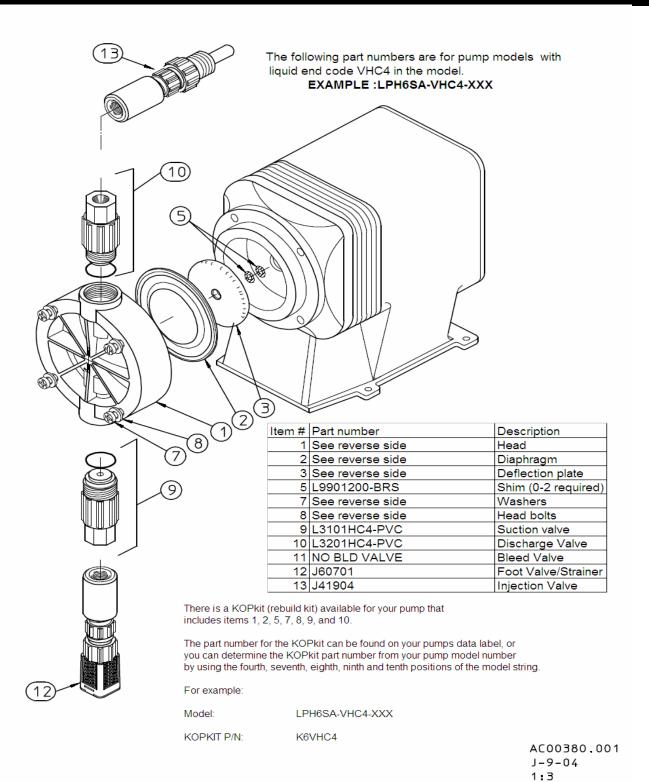
Position	1, 2, 3,4, 5, 6 -7, 8, 9,10-11,12,13
Model:	L PH6 SA- V HC3- XXX

## For example the pump head (ITEM #1) for this pump would be:

#### P/N L0200600-PVC

PART NUMBER	QTY	DESCRIPTION
<b>ITEM NO. 1: PUMP HEA</b>	D (PVC)	
L0200400-PVC	1	4 IN POSITION NUMBER FOUR OF THE MODEL NUMBER
L0200500-PVC	1	5 IN POSITION NUMBER FOUR OF THE MODEL NUMBER
L0200600-PVC	1	6 IN POSITION NUMBER FOUR OF THE MODEL NUMBER
ITEM NO. 2: DIAPHRAG	М	
L0301100-THY	1	4 IN POSITION NUMBER FOUR OF THE MODEL NUMBER
L0301200-THY	1	5 IN POSITION NUMBER FOUR OF THE MODEL NUMBER
L0301300-THY	1	6 IN POSITION NUMBER FOUR OF THE MODEL NUMBER
ITEM NO. 3: DEFLECTION PLATE		
L2100400-FPP	1	4 IN POSITION NUMBER FOUR OF THE MODEL NUMBER
L2100500-FPP	1	5 IN POSITION NUMBER FOUR OF THE MODEL NUMBER
L2100600-FPP	1	6 IN POSITION NUMBER FOUR OF THE MODEL NUMBER
ITEM NO. 7 & 8: PUMP I	HEAD SCRE	WS AND WASHERS KIT (CONTAINS BOLTS AND WASHERS)
L3900200-000	1	2,3, OR 4 IN POSITION NUMBER FOUR OF THE MODEL NUMBER
L3900300-000	1	5, 6 OR 7 IN POSITION NUMBER FOUR OF THE MODEL NUMBER
REPLACEMENT FUSES		
L9707300-000	1	E-PLUS SERIES, AND E SERIES PUMPS WITH FUSE HOLDER
L9711200-000	1	A -PLUS, C, C-PLUS, AND E SERIES PUMPS WITH PC BOARD MOUNTED FUSE
L9704700-000	1	SERIES E-DC PUMPS
L9700700-250	1	SERIES MP PUMP (CIRCUIT BREAKER)

# **VHC4 WET END PARTS**



#### **EXAMPLE MODEL:**

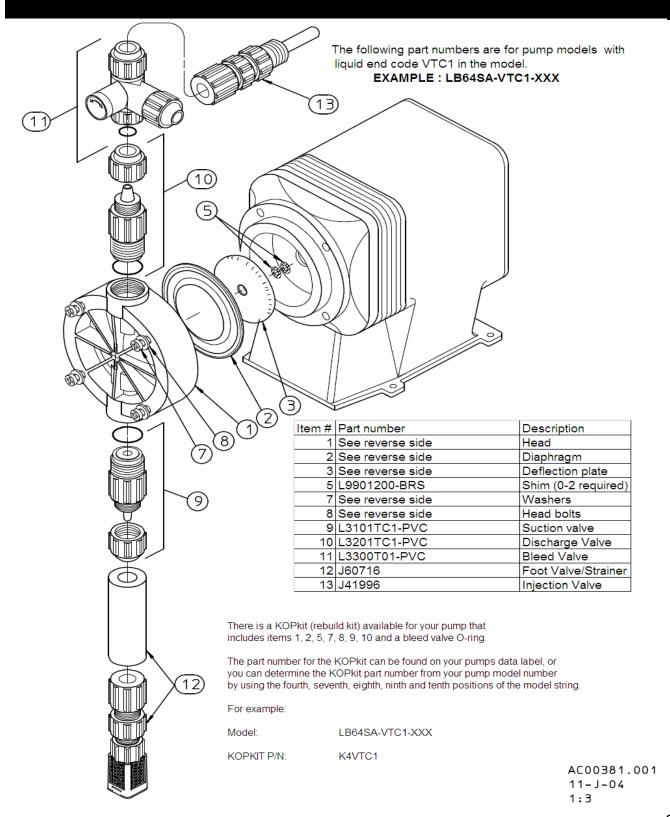
Position	1, 2, 3,4, 5, 6 -7, 8, 9,10-11,12,13
Model:	L PH6 SA- V HC4- XXX

## For example the pump head (ITEM #1) for this pump would be:

## P/N L0200600-PVC

PART NUMBER	QTY	DESCRIPTION
ITEM NO. 1: PUMP HEAI	D (PVC)	
L0200400-PVC	1	4 IN POSITION NUMBER FOUR OF THE MODEL NUMBER
L0200500-PVC	1	5 IN POSITION NUMBER FOUR OF THE MODEL NUMBER
L0200600-PVC	1	6 IN POSITION NUMBER FOUR OF THE MODEL NUMBER
ITEM NO. 2: DIAPHRAGI	М	
L0301100-THY	1	4 IN POSITION NUMBER FOUR OF THE MODEL NUMBER
L0301200-THY	1	5 IN POSITION NUMBER FOUR OF THE MODEL NUMBER
L0301300-THY	1	6 IN POSITION NUMBER FOUR OF THE MODEL NUMBER
ITEM NO. 3: DEFLECTION PLATE		
L2100400-FPP	1	4 IN POSITION NUMBER FOUR OF THE MODEL NUMBER
L2100500-FPP	1	5 IN POSITION NUMBER FOUR OF THE MODEL NUMBER
L2100600-FPP	1	6 IN POSITION NUMBER FOUR OF THE MODEL NUMBER
ITEM NO. 7 & 8: PUMP H	HEAD SCRE	WS AND WASHERS KIT (CONTAINS BOLTS AND WASHERS)
L3900200-000	1	2,3, OR 4 IN POSITION NUMBER FOUR OF THE MODEL NUMBER
L3900300-000	1	5, 6 OR 7 IN POSITION NUMBER FOUR OF THE MODEL NUMBER
REPLACEMENT FUSES		
L9707300-000	1	E-PLUS SERIES, AND E SERIES PUMPS WITH FUSE HOLDER
L9711200-000	1	A -PLUS, C, C-PLUS, AND E SERIES PUMPS WITH PC BOARD MOUNTED FUSE
L9704700-000	1	SERIES E-DC PUMPS
L9700700-250	1	SERIES MP PUMP (CIRCUIT BREAKER)

# **VTC1 WET END PARTS**



#### **EXAMPLE MODEL:**

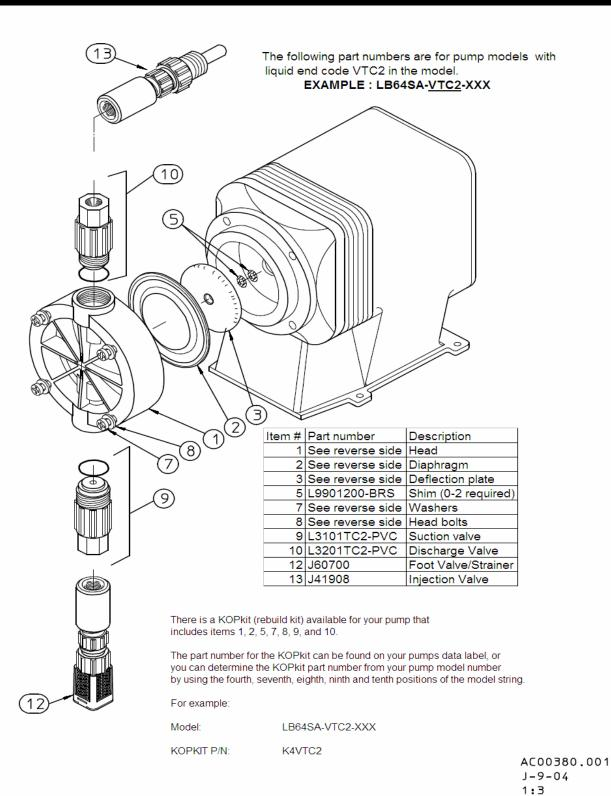
Position	1, 2, 3,4, 5, 6 -7, 8, 9,10-11,12,13
Model:	L B6 <u>4</u> SA- V TC1- XXX

## For example the pump head (ITEM #1) for this pump would be:

## P/N L0200400-PVC

<b>PART NUMBER</b>	QTY	DESCRIPTION		
ITEM NO. 1: PUMP HEA	ITEM NO. 1: PUMP HEAD (PVC)			
L0200900-PVC	1	2 IN POSITION NUMBER FOUR OF THE MODEL NUMBER		
L0200300-PVC	1	3 IN POSITION NUMBER FOUR OF THE MODEL NUMBER		
L0200400-PVC	1	4 IN POSITION NUMBER FOUR OF THE MODEL NUMBER		
<b>ITEM NO. 2: DIAPHRAG</b>	M			
L0300900-THY	1	2 IN POSITION NUMBER FOUR OF THE MODEL NUMBER		
L0301000-THY	1	3 IN POSITION NUMBER FOUR OF THE MODEL NUMBER		
L0301100-THY	1	4 IN POSITION NUMBER FOUR OF THE MODEL NUMBER		
ITEM NO. 3: DEFLECTION	N PLATE			
L2100200-FPP	1	2 IN POSITION NUMBER FOUR OF THE MODEL NUMBER		
L2100300-FPP	1	3 IN POSITION NUMBER FOUR OF THE MODEL NUMBER		
L2100400-FPP	1	4 IN POSITION NUMBER FOUR OF THE MODEL NUMBER		
ITEM NO. 7 & 8: PUMP H	IEAD SCRE	WS AND WASHERS KIT (CONTAINS BOLTS AND WASHERS)		
L3900200-000	1	2,3, OR 4 IN POSITION NUMBER FOUR OF THE MODEL NUMBER		
REPLACEMENT FUSES				
L9707300-000	1	E-PLUS SERIES, AND E SERIES PUMPS WITH FUSE HOLDER		
L9711200-000	1	A -PLUS, C, C-PLUS, AND E SERIES PUMPS WITH PC BOARD MOUNTED FUSE		
L9704700-000	1	SERIES E-DC PUMPS		
L9700700-250	1	SERIES MP PUMP (CIRCUIT BREAKER)		

# **VTC2 WET END PARTS**



#### **EXAMPLE MODEL:**

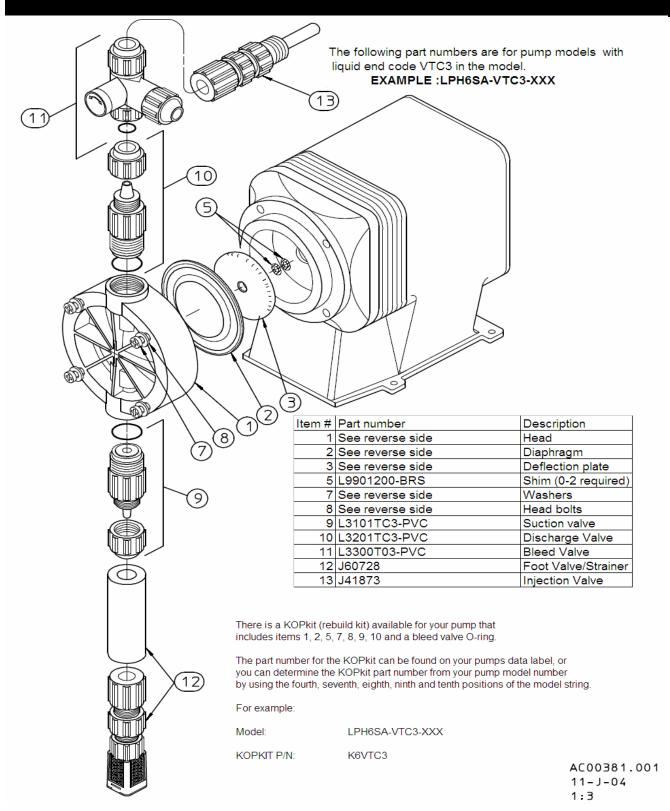
Position	1, 2, 3,4, 5, 6 -7, 8, 9,10-11,12,13
Model:	L B6 <u>4</u> SA-VTC2-XXX

## For example the pump head (ITEM #1) for this pump would be:

## P/N L0200400-PVC

<b>PART NUMBER</b>	QTY	DESCRIPTION
ITEM NO. 1: PUMP HEA	D (PVC)	
L0200900-PVC	1	2 IN POSITION NUMBER FOUR OF THE MODEL NUMBER
L0200300-PVC	1	3 IN POSITION NUMBER FOUR OF THE MODEL NUMBER
L0200400-PVC	1	4 IN POSITION NUMBER FOUR OF THE MODEL NUMBER
<b>ITEM NO. 2: DIAPHRAG</b>	M	
L0300900-THY	1	2 IN POSITION NUMBER FOUR OF THE MODEL NUMBER
L0301000-THY	1	3 IN POSITION NUMBER FOUR OF THE MODEL NUMBER
L0301100-THY	1	4 IN POSITION NUMBER FOUR OF THE MODEL NUMBER
ITEM NO. 3: DEFLECTION	N PLATE	
L2100200-FPP	1	2 IN POSITION NUMBER FOUR OF THE MODEL NUMBER
L2100300-FPP	1	3 IN POSITION NUMBER FOUR OF THE MODEL NUMBER
L2100400-FPP	1	4 IN POSITION NUMBER FOUR OF THE MODEL NUMBER
ITEM NO. 7 & 8: PUMP I	HEAD SCRE	WS AND WASHERS KIT (CONTAINS BOLTS AND WASHERS)
L3900200-000	1	2,3, OR 4 IN POSITION NUMBER FOUR OF THE MODEL NUMBER
REPLACEMENT FUSES		
L9707300-000	1	E-PLUS SERIES, AND E SERIES PUMPS WITH FUSE HOLDER
L9711200-000	1	A -PLUS, C, C-PLUS, AND E SERIES PUMPS WITH PC BOARD MOUNTED FUSE
L9704700-000	1	SERIES E-DC PUMPS
L9700700-250	1	SERIES MP PUMP (CIRCUIT BREAKER)

# **VTC3 WET END PARTS**



#### **EXAMPLE MODEL:**

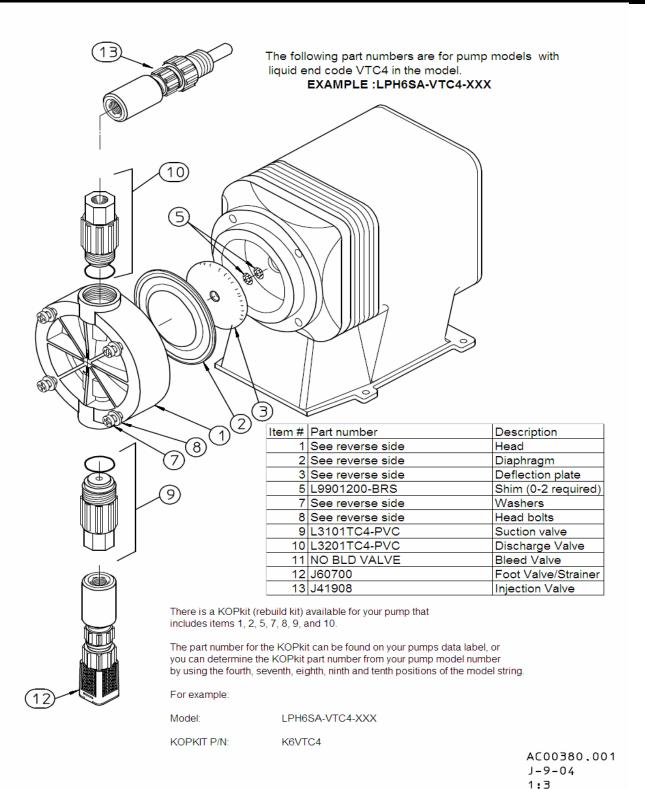
Position	1, 2, 3,4, 5, 6 -7, 8, 9,10-11,12,13
Model:	L PH6 SA- V TC3- XXX

## For example the pump head (ITEM #1) for this pump would be:

## P/N L0200600-PVC

PART NUMBER	QTY	DESCRIPTION	
ITEM NO. 1: PUMP HEAD (PVC)			
L0200400-PVC	1	4 IN POSITION NUMBER FOUR OF THE MODEL NUMBER	
L0200500-PVC	1	5 IN POSITION NUMBER FOUR OF THE MODEL NUMBER	
L0200600-PVC	1	6 IN POSITION NUMBER FOUR OF THE MODEL NUMBER	
ITEM NO. 2: DIAPHRAGM			
L0301100-THY	1	4 IN POSITION NUMBER FOUR OF THE MODEL NUMBER	
L0301200-THY	1	5 IN POSITION NUMBER FOUR OF THE MODEL NUMBER	
L0301300-THY	1	6 IN POSITION NUMBER FOUR OF THE MODEL NUMBER	
ITEM NO. 3: DEFLECTION PLATE			
L2100400-FPP	1	4 IN POSITION NUMBER FOUR OF THE MODEL NUMBER	
L2100500-FPP	1	5 IN POSITION NUMBER FOUR OF THE MODEL NUMBER	
L2100600-FPP	1	6 IN POSITION NUMBER FOUR OF THE MODEL NUMBER	
ITEM NO. 7 & 8: PUMP I	HEAD SCRE	WS AND WASHERS KIT (CONTAINS BOLTS AND WASHERS)	
L3900200-000	1	2,3, OR 4 IN POSITION NUMBER FOUR OF THE MODEL NUMBER	
L3900300-000	1	5, 6 OR 7 IN POSITION NUMBER FOUR OF THE MODEL NUMBER	
REPLACEMENT FUSES			
L9707300-000	1	E-PLUS SERIES, AND E SERIES PUMPS WITH FUSE HOLDER	
L9711200-000	1	A -PLUS, C, C-PLUS, AND E SERIES PUMPS WITH PC BOARD MOUNTED FUSE	
L9704700-000	1	SERIES E-DC PUMPS	
L9700700-250	1	SERIES MP PUMP (CIRCUIT BREAKER)	

# **VTC4 WET END PARTS**



#### **EXAMPLE MODEL:**

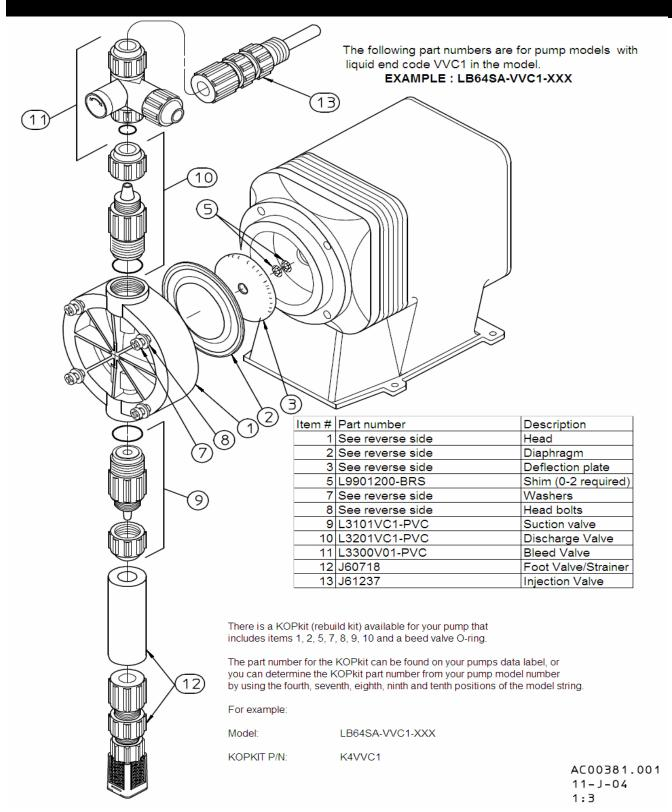
Position	1, 2, 3,4, 5, 6 -7, 8, 9,10-11,12,13
Model:	L PH6 SA- V TC4- XXX

## For example the pump head (ITEM #1) for this pump would be:

## P/N L0200600-PVC

<b>PART NUMBER</b>	QTY	DESCRIPTION
ITEM NO. 1: PUMP HEAD (PVC)		
L0200400-PVC	1	4 IN POSITION NUMBER FOUR OF THE MODEL NUMBER
L0200500-PVC	1	5 IN POSITION NUMBER FOUR OF THE MODEL NUMBER
L0200600-PVC	1	6 IN POSITION NUMBER FOUR OF THE MODEL NUMBER
<b>ITEM NO. 2: DIAPHRAG</b>	M	
L0301100-THY	1	4 IN POSITION NUMBER FOUR OF THE MODEL NUMBER
L0301200-THY	1	5 IN POSITION NUMBER FOUR OF THE MODEL NUMBER
L0301300-THY	1	6 IN POSITION NUMBER FOUR OF THE MODEL NUMBER
ITEM NO. 3: DEFLECTION	N PLATE	
L2100400-FPP	1	4 IN POSITION NUMBER FOUR OF THE MODEL NUMBER
L2100500-FPP	1	5 IN POSITION NUMBER FOUR OF THE MODEL NUMBER
L2100600-FPP	1	6 IN POSITION NUMBER FOUR OF THE MODEL NUMBER
ITEM NO. 7 & 8: PUMP I	HEAD SCRE	WS AND WASHERS KIT (CONTAINS BOLTS AND WASHERS)
L3900200-000	1	2,3, OR 4 IN POSITION NUMBER FOUR OF THE MODEL NUMBER
L3900300-000	1	5, 6 OR 7 IN POSITION NUMBER FOUR OF THE MODEL NUMBER
REPLACEMENT FUSES		
L9707300-000	1	E-PLUS SERIES, AND E SERIES PUMPS WITH FUSE HOLDER
L9711200-000	1	A -PLUS, C, C-PLUS, AND E SERIES PUMPS WITH PC BOARD MOUNTED FUSE
L9704700-000	1	SERIES E-DC PUMPS
L9700700-250	1	SERIES MP PUMP (CIRCUIT BREAKER)

# **VVC1 WET END PARTS**



#### **EXAMPLE MODEL:**

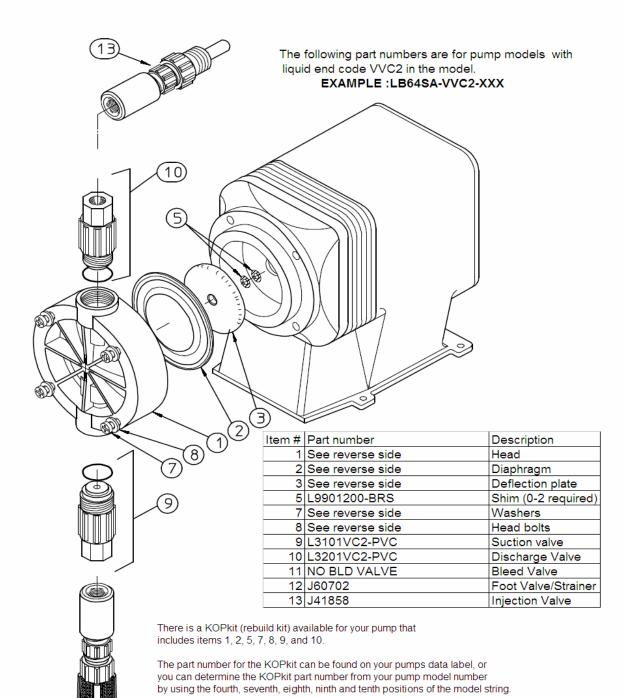
Position	1, 2, 3,4, 5, 6 -7, 8, 9,10-11,12,13
Model:	L B6 <u>4</u> SA- V V C 1- X X X

## For example the pump head (ITEM #1) for this pump would be:

## P/N L0200400-PVC

<b>PART NUMBER</b>	QTY	DESCRIPTION
ITEM NO. 1: PUMP HEA	D (PVC)	
L0200900-PVC	1	2 IN POSITION NUMBER FOUR OF THE MODEL NUMBER
L0200300-PVC	1	3 IN POSITION NUMBER FOUR OF THE MODEL NUMBER
L0200400-PVC	1	4 IN POSITION NUMBER FOUR OF THE MODEL NUMBER
<b>ITEM NO. 2: DIAPHRAG</b>	M	
L0300900-THY	1	2 IN POSITION NUMBER FOUR OF THE MODEL NUMBER
L0301000-THY	1	3 IN POSITION NUMBER FOUR OF THE MODEL NUMBER
L0301100-THY	1	4 IN POSITION NUMBER FOUR OF THE MODEL NUMBER
ITEM NO. 3: DEFLECTION	N PLATE	
L2100200-FPP	1	2 IN POSITION NUMBER FOUR OF THE MODEL NUMBER
L2100300-FPP	1	3 IN POSITION NUMBER FOUR OF THE MODEL NUMBER
L2100400-FPP	1	4 IN POSITION NUMBER FOUR OF THE MODEL NUMBER
ITEM NO. 7 & 8: PUMP I	HEAD SCRE	WS AND WASHERS KIT (CONTAINS BOLTS AND WASHERS)
L3900200-000	1	2,3, OR 4 IN POSITION NUMBER FOUR OF THE MODEL NUMBER
REPLACEMENT FUSES		
L9707300-000	1	E-PLUS SERIES, AND E SERIES PUMPS WITH FUSE HOLDER
L9711200-000	1	A -PLUS, C, C-PLUS, AND E SERIES PUMPS WITH PC BOARD MOUNTED FUSE
L9704700-000	1	SERIES E-DC PUMPS
L9700700-250	1	SERIES MP PUMP (CIRCUIT BREAKER)

# **VVC2 WET END PARTS**



Model: LB64SA-VVC2-XXX

KOPKIT P/N: K4VVC2

For example:

12

AC00380.001 J-9-04 1:3

#### **EXAMPLE MODEL:**

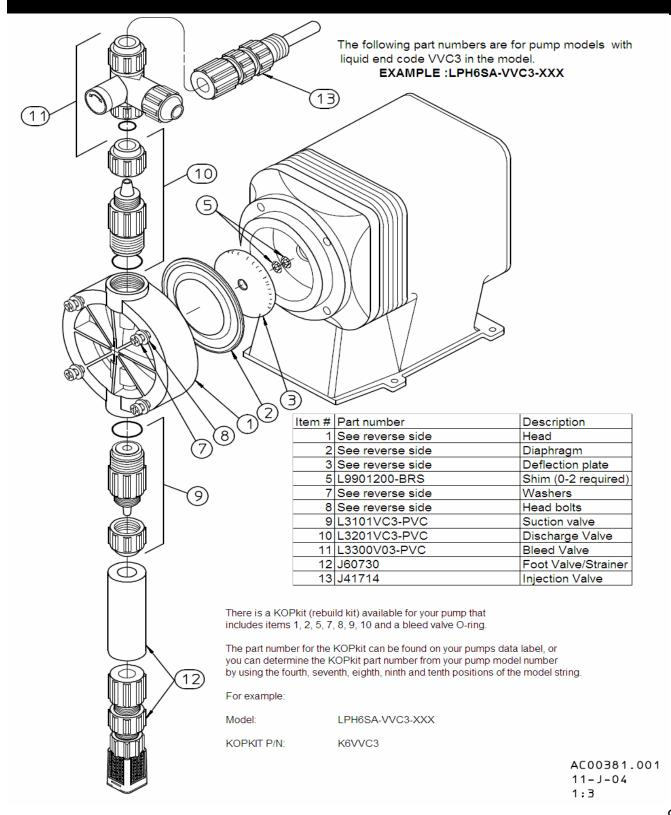
Position	1, 2, 3,4, 5, 6 -7, 8, 9,10-11,12,13
Model:	L B6 <u>4</u> SA- V V C2- X X X

## For example the pump head (ITEM #1) for this pump would be:

## P/N L0200400-PVC

<b>PART NUMBER</b>	QTY	DESCRIPTION
ITEM NO. 1: PUMP HEA	D (PVC)	
L0200900-PVC	1	2 IN POSITION NUMBER FOUR OF THE MODEL NUMBER
L0200300-PVC	1	3 IN POSITION NUMBER FOUR OF THE MODEL NUMBER
L0200400-PVC	1	4 IN POSITION NUMBER FOUR OF THE MODEL NUMBER
ITEM NO. 2: DIAPHRAG	M	
L0300900-THY	1	2 IN POSITION NUMBER FOUR OF THE MODEL NUMBER
L0301000-THY	1	3 IN POSITION NUMBER FOUR OF THE MODEL NUMBER
L0301100-THY	1	4 IN POSITION NUMBER FOUR OF THE MODEL NUMBER
ITEM NO. 3: DEFLECTION	N PLATE	
L2100200-FPP	1	2 IN POSITION NUMBER FOUR OF THE MODEL NUMBER
L2100300-FPP	1	3 IN POSITION NUMBER FOUR OF THE MODEL NUMBER
L2100400-FPP	1	4 IN POSITION NUMBER FOUR OF THE MODEL NUMBER
ITEM NO. 7 & 8: PUMP I	HEAD SCRE	EWS AND WASHERS KIT (CONTAINS BOLTS AND WASHERS)
L3900200-000	1	2,3, OR 4 IN POSITION NUMBER FOUR OF THE MODEL NUMBER
REPLACEMENT FUSES		
L9707300-000	1	E-PLUS SERIES, AND E SERIES PUMPS WITH FUSE HOLDER
L9711200-000	1	A -PLUS, C, C-PLUS, AND E SERIES PUMPS WITH PC BOARD MOUNTED FUSE
L9704700-000	1	SERIES E-DC PUMPS
L9700700-250	1	SERIES MP PUMP (CIRCUIT BREAKER)

## **VVC3 WET END PARTS**



#### **EXAMPLE MODEL:**

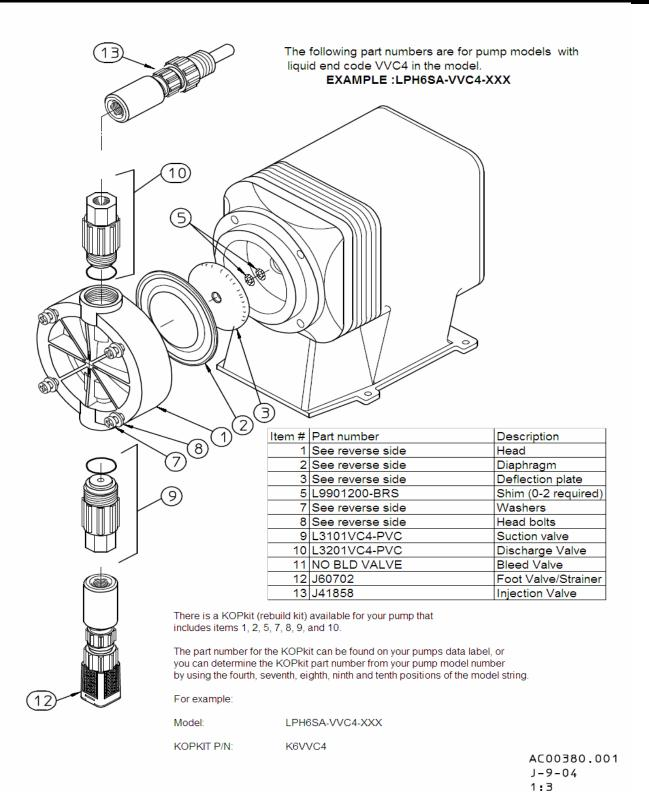
Position	1, 2, 3,4, 5, 6 -7, 8, 9,10-11,12,13
Model:	L PH6 SA- V VC3- XXX

## For example the pump head (ITEM #1) for this pump would be:

## P/N L0200600-PVC

<b>PART NUMBER</b>	QTY	DESCRIPTION		
ITEM NO. 1: PUMP HEAD (PVC)				
L0200400-PVC	1	4 IN POSITION NUMBER FOUR OF THE MODEL NUMBER		
L0200500-PVC	1	5 IN POSITION NUMBER FOUR OF THE MODEL NUMBER		
L0200600-PVC	1	6 IN POSITION NUMBER FOUR OF THE MODEL NUMBER		
<b>ITEM NO. 2: DIAPHRAG</b>	ITEM NO. 2: DIAPHRAGM			
L0301100-THY	1	4 IN POSITION NUMBER FOUR OF THE MODEL NUMBER		
L0301200-THY	1	5 IN POSITION NUMBER FOUR OF THE MODEL NUMBER		
L0301300-THY	1	6 IN POSITION NUMBER FOUR OF THE MODEL NUMBER		
ITEM NO. 3: DEFLECTION	N PLATE			
L2100400-FPP	1	4 IN POSITION NUMBER FOUR OF THE MODEL NUMBER		
L2100500-FPP	1	5 IN POSITION NUMBER FOUR OF THE MODEL NUMBER		
L2100600-FPP	1	6 IN POSITION NUMBER FOUR OF THE MODEL NUMBER		
ITEM NO. 7 & 8: PUMP I	HEAD SCRE	WS AND WASHERS KIT (CONTAINS BOLTS AND WASHERS)		
L3900200-000	1	2,3, OR 4 IN POSITION NUMBER FOUR OF THE MODEL NUMBER		
L3900300-000	1	5, 6 OR 7 IN POSITION NUMBER FOUR OF THE MODEL NUMBER		
REPLACEMENT FUSES				
L9707300-000	1	E-PLUS SERIES, AND E SERIES PUMPS WITH FUSE HOLDER		
L9711200-000	1	A -PLUS, C, C-PLUS, AND E SERIES PUMPS WITH PC BOARD MOUNTED FUSE		
L9704700-000	1	SERIES E-DC PUMPS		
L9700700-250	1	SERIES MP PUMP (CIRCUIT BREAKER)		

# **VVC4 WET END PARTS**



#### **EXAMPLE MODEL:**

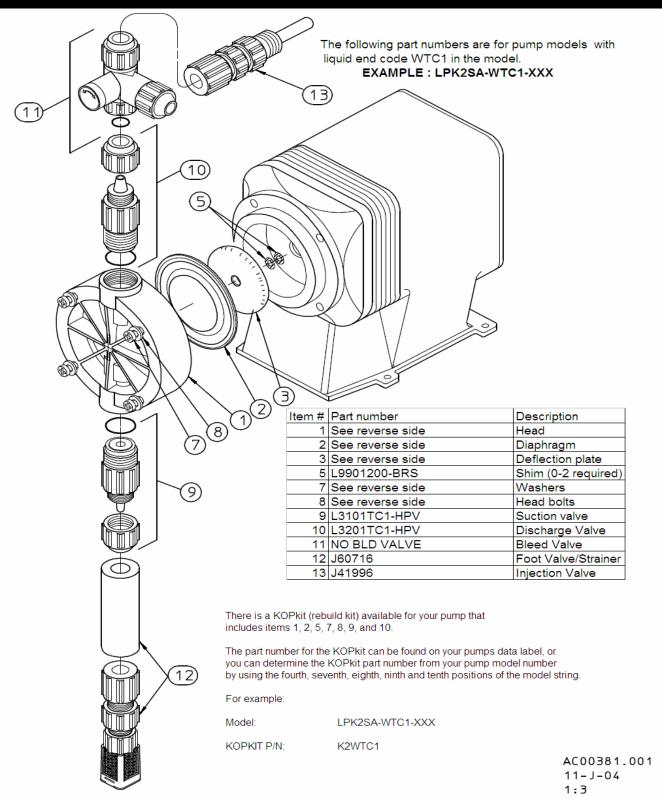
Position	1, 2, 3,4, 5, 6 -7, 8, 9,10-11,12,13
Model:	L PH6 SA- V V C 4- X X X

## For example the pump head (ITEM #1) for this pump would be:

#### P/N L0200600-PVC

PART NUMBER	QTY	DESCRIPTION		
ITEM NO. 1: PUMP HEAD (PVC)				
L0200400-PVC	1	4 IN POSITION NUMBER FOUR OF THE MODEL NUMBER		
L0200500-PVC	1	5 IN POSITION NUMBER FOUR OF THE MODEL NUMBER		
L0200600-PVC	1	6 IN POSITION NUMBER FOUR OF THE MODEL NUMBER		
ITEM NO. 2: DIAPHRAG	М			
L0301100-THY	1	4 IN POSITION NUMBER FOUR OF THE MODEL NUMBER		
L0301200-THY	1	5 IN POSITION NUMBER FOUR OF THE MODEL NUMBER		
L0301300-THY	1	6 IN POSITION NUMBER FOUR OF THE MODEL NUMBER		
ITEM NO. 3: DEFLECTION	N PLATE			
L2100400-FPP	1	4 IN POSITION NUMBER FOUR OF THE MODEL NUMBER		
L2100500-FPP	1	5 IN POSITION NUMBER FOUR OF THE MODEL NUMBER		
L2100600-FPP	1	6 IN POSITION NUMBER FOUR OF THE MODEL NUMBER		
ITEM NO. 7 & 8: PUMP I	HEAD SCRE	WS AND WASHERS KIT (CONTAINS BOLTS AND WASHERS)		
L3900200-000	1	2,3, OR 4 IN POSITION NUMBER FOUR OF THE MODEL NUMBER		
L3900300-000	1	5, 6 OR 7 IN POSITION NUMBER FOUR OF THE MODEL NUMBER		
REPLACEMENT FUSES				
L9707300-000	1	E-PLUS SERIES, AND E SERIES PUMPS WITH FUSE HOLDER		
L9711200-000	1	A -PLUS, C, C-PLUS, AND E SERIES PUMPS WITH PC BOARD MOUNTED FUSE		
L9704700-000	1	SERIES E-DC PUMPS		
L9700700-250	1	SERIES MP PUMP (CIRCUIT BREAKER)		

# **WTC1 WET END PARTS**



#### **EXAMPLE MODEL:**

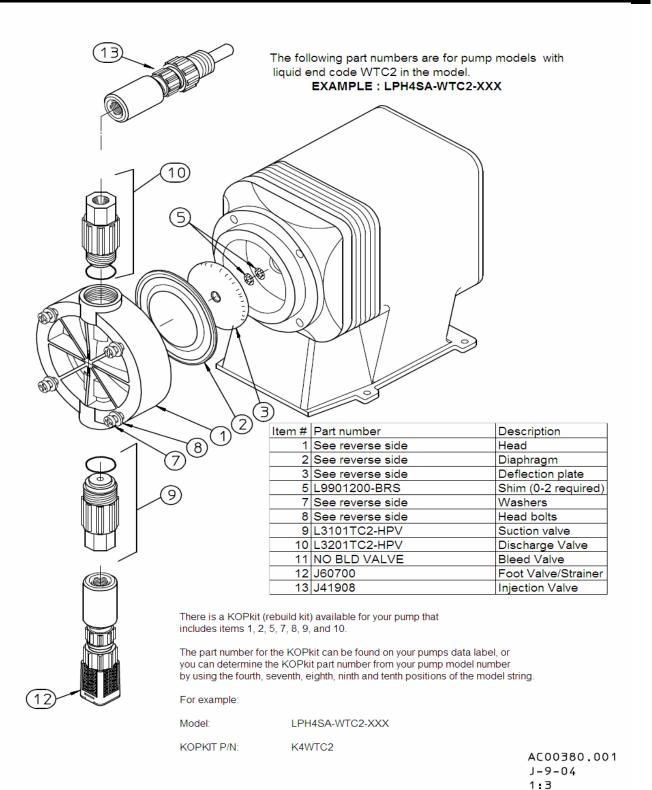
Position	1, 2, 3,4, 5, 6 -7, 8, 9,10-11,12,13
Model:	L PK2SA-WTC1-XXX

## For example the pump head (ITEM #1) for this pump would be:

## P/N L0202400-HPV

<b>PART NUMBER</b>	QTY	DESCRIPTION	
ITEM NO. 1: PUMP HEAD (PVC)			
L0202400-HPV	1	2 IN POSITION NUMBER FOUR OF THE MODEL NUMBER	
L0202500-HPV	1	3 IN POSITION NUMBER FOUR OF THE MODEL NUMBER	
L0200400-HPV	1	4 IN POSITION NUMBER FOUR OF THE MODEL NUMBER	
<b>ITEM NO. 2: DIAPHRAG</b>	M		
L0300900-THY	1	2 IN POSITION NUMBER FOUR OF THE MODEL NUMBER	
L0301000-THY	1	3 IN POSITION NUMBER FOUR OF THE MODEL NUMBER	
L0301100-THY	1	4 IN POSITION NUMBER FOUR OF THE MODEL NUMBER	
ITEM NO. 3: DEFLECTION	ITEM NO. 3: DEFLECTION PLATE		
L2100200-FPP	1	2 IN POSITION NUMBER FOUR OF THE MODEL NUMBER	
L2100300-FPP	1	3 IN POSITION NUMBER FOUR OF THE MODEL NUMBER	
L2100400-FPP	1	4 IN POSITION NUMBER FOUR OF THE MODEL NUMBER	
ITEM NO. 7 & 8: PUMP I	HEAD SCRE	WS AND WASHERS KIT (CONTAINS BOLTS AND WASHERS)	
L3900200-000	1	2,3, OR 4 IN POSITION NUMBER FOUR OF THE MODEL NUMBER	
REPLACEMENT FUSES			
L9707300-000	1	E-PLUS SERIES, AND E SERIES PUMPS WITH FUSE HOLDER	
L9711200-000	1	A -PLUS, C, C-PLUS, AND E SERIES PUMPS WITH PC BOARD MOUNTED FUSE	
L9704700-000	1	SERIES E-DC PUMPS	
L9700700-250	1	SERIES MP PUMP (CIRCUIT BREAKER)	

# **WTC2 WET END PARTS**



#### **EXAMPLE MODEL:**

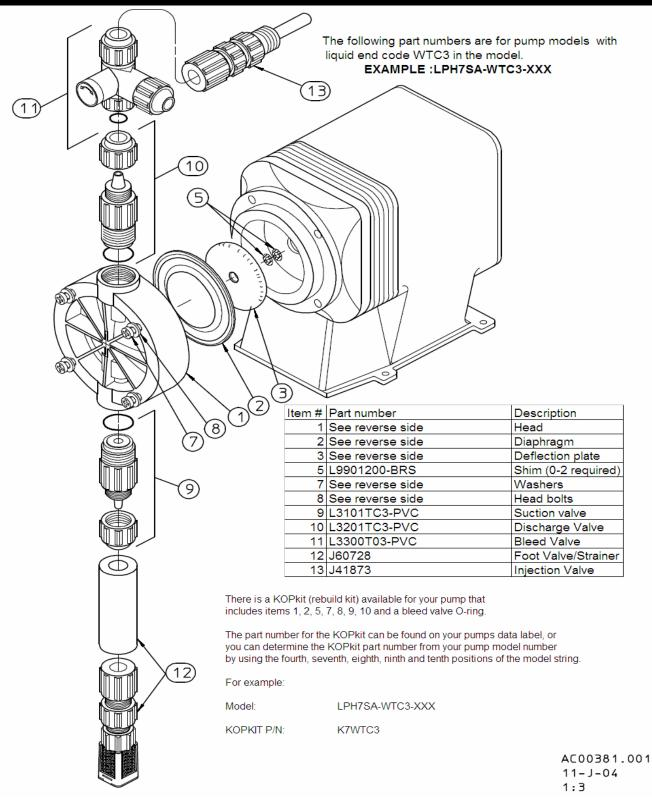
Position	1, 2, 3,4, 5, 6 -7, 8, 9,10-11,12,13
Model:	L PH4 SA- W TC2- XXX

## For example the pump head (ITEM #1) for this pump would be:

#### P/N L0200400-HPV

<b>PART NUMBER</b>	QTY	DESCRIPTION	
ITEM NO. 1: PUMP HEAD (PVC)			
L0202400-HPV	1	2 IN POSITION NUMBER FOUR OF THE MODEL NUMBER	
L0202500-HPV	1	3 IN POSITION NUMBER FOUR OF THE MODEL NUMBER	
L0200400-HPV	1	4 IN POSITION NUMBER FOUR OF THE MODEL NUMBER	
<b>ITEM NO. 2: DIAPHRAG</b>	M		
L0300900-THY	1	2 IN POSITION NUMBER FOUR OF THE MODEL NUMBER	
L0301000-THY	1	3 IN POSITION NUMBER FOUR OF THE MODEL NUMBER	
L0301100-THY	1	4 IN POSITION NUMBER FOUR OF THE MODEL NUMBER	
ITEM NO. 3: DEFLECTION	ITEM NO. 3: DEFLECTION PLATE		
L2100200-FPP	1	2 IN POSITION NUMBER FOUR OF THE MODEL NUMBER	
L2100300-FPP	1	3 IN POSITION NUMBER FOUR OF THE MODEL NUMBER	
L2100400-FPP	1	4 IN POSITION NUMBER FOUR OF THE MODEL NUMBER	
ITEM NO. 7 & 8: PUMP I	HEAD SCRE	WS AND WASHERS KIT (CONTAINS BOLTS AND WASHERS)	
L3900200-000	1	2,3, OR 4 IN POSITION NUMBER FOUR OF THE MODEL NUMBER	
REPLACEMENT FUSES			
L9707300-000	1	E-PLUS SERIES, AND E SERIES PUMPS WITH FUSE HOLDER	
L9711200-000	1	A -PLUS, C, C-PLUS, AND E SERIES PUMPS WITH PC BOARD MOUNTED FUSE	
L9704700-000	1	SERIES E-DC PUMPS	
L9700700-250	1	SERIES MP PUMP (CIRCUIT BREAKER)	

# **WTC3 WET END PARTS**



#### **EXAMPLE MODEL:**

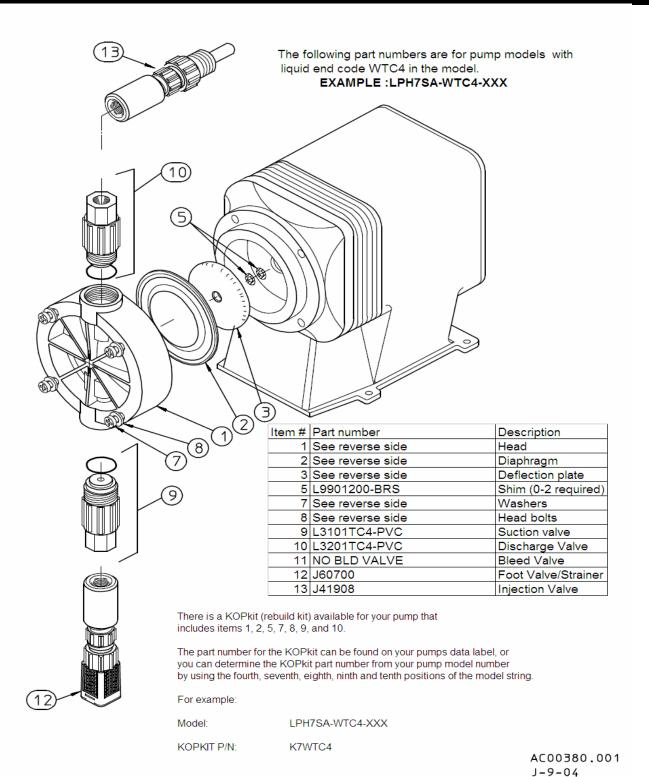
Position	1, 2, 3,4, 5, 6 -7, 8, 9,10-11,12,13
Model:	L PH7 SA- W TC3- XXX

## For example the pump head (ITEM #1) for this pump would be:

## P/N L0200700-HPV

PART NUMBER	QTY	DESCRIPTION		
ITEM NO. 1: PUMP HEAD (FPP)				
L0200400-HPV	1	4 IN POSITION NUMBER FOUR OF THE MODEL NUMBER		
L0200700-HPV	1	7 IN POSITION NUMBER FOUR OF THE MODEL NUMBER		
<b>ITEM NO. 2: DIAPHRAG</b>	ITEM NO. 2: DIAPHRAGM			
L0301100-THY	1	4 IN POSITION NUMBER FOUR OF THE MODEL NUMBER		
L0301400-THY	1	7 IN POSITION NUMBER FOUR OF THE MODEL NUMBER		
ITEM NO. 3: DEFLECTION	ITEM NO. 3: DEFLECTION PLATE			
L2100400-FPP	1	4 IN POSITION NUMBER FOUR OF THE MODEL NUMBER		
L2100700-FPP	1	7 IN POSITION NUMBER FOUR OF THE MODEL NUMBER		
ITEM NO. 7 & 8: PUMP H	HEAD SCRE	WS AND WASHERS KIT (CONTAINS BOLTS AND WASHERS)		
L3900200-000	1	2,3, OR 4 IN POSITION NUMBER FOUR OF THE MODEL NUMBER		
L3900300-000	1	5, 6 OR 7 IN POSITION NUMBER FOUR OF THE MODEL NUMBER		
REPLACEMENT FUSES				
L9707300-000	1	E-PLUS SERIES, AND E SERIES PUMPS WITH FUSE HOLDER		
L9711200-000	1	A -PLUS, C, C-PLUS, AND E SERIES PUMPS WITH PC BOARD MOUNTED FUSE		
L9704700-000	1	SERIES E-DC PUMPS		
L9700700-250	1	SERIES MP PUMP (CIRCUIT BREAKER)		

# **WTC4 WET END PARTS**



1:3

#### **EXAMPLE MODEL:**

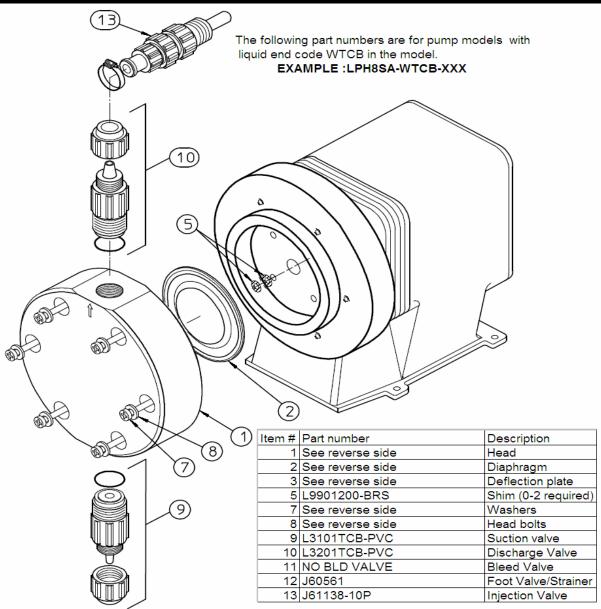
Position	1, 2, 3,4, 5, 6 -7, 8, 9,10-11,12,13
Model:	L PH7 SA- W TC4- XXX

## For example the pump head (ITEM #1) for this pump would be:

## P/N L0200700-HPV

PART NUMBER	QTY	DESCRIPTION		
ITEM NO. 1: PUMP HEAD (FPP)				
L0200400-HPV	1	4 IN POSITION NUMBER FOUR OF THE MODEL NUMBER		
L0200700-HPV	1	7 IN POSITION NUMBER FOUR OF THE MODEL NUMBER		
<b>ITEM NO. 2: DIAPHRAG</b>	ITEM NO. 2: DIAPHRAGM			
L0301100-THY	1	4 IN POSITION NUMBER FOUR OF THE MODEL NUMBER		
L0301400-THY	1	7 IN POSITION NUMBER FOUR OF THE MODEL NUMBER		
ITEM NO. 3: DEFLECTION	ITEM NO. 3: DEFLECTION PLATE			
L2100400-FPP	1	4 IN POSITION NUMBER FOUR OF THE MODEL NUMBER		
L2100700-FPP	1	7 IN POSITION NUMBER FOUR OF THE MODEL NUMBER		
ITEM NO. 7 & 8: PUMP H	HEAD SCRE	WS AND WASHERS KIT (CONTAINS BOLTS AND WASHERS)		
L3900200-000	1	2,3, OR 4 IN POSITION NUMBER FOUR OF THE MODEL NUMBER		
L3900300-000	1	5, 6 OR 7 IN POSITION NUMBER FOUR OF THE MODEL NUMBER		
REPLACEMENT FUSES				
L9707300-000	1	E-PLUS SERIES, AND E SERIES PUMPS WITH FUSE HOLDER		
L9711200-000	1	A -PLUS, C, C-PLUS, AND E SERIES PUMPS WITH PC BOARD MOUNTED FUSE		
L9704700-000	1	SERIES E-DC PUMPS		
L9700700-250	1	SERIES MP PUMP (CIRCUIT BREAKER)		

# **WTCB WET END PARTS**



There is a KOPkit (rebuild kit) available for your pump that includes items 1, 2, 5, 7, 8, 9, and 10.

The part number for the KOPkit can be found on your pumps data label, or you can determine the KOPkit part number from your pump model number by using the fourth, seventh, eighth, ninth and tenth positions of the model string.

For example:

12

Model: LPH8SA-WTCB-XXX

KOPKIT P/N: K8WTCB

AC00382.001 27-J-04 1:3

<b>PART NUMBER</b>	QTY	DESCRIPTION			
ITEM NO. 1: PUMP HEA	ITEM NO. 1: PUMP HEAD (PPL)				
L0200800-HPV	1				
ITEM NO. 2: DIAPHRAGM					
L0301600-THY	1				
ITEM NO. 3: DEFLECTION PLATE					
	0	NOT USED ON THESE MODELS			
ITEM NO. 7 & 8: PUMP H	ITEM NO. 7 & 8: PUMP HEAD SCREWS AND WASHERS KIT (CONTAINS BOLTS AND WASHERS)				
L3900400-000	1				
REPLACEMENT FUSES					
L9707300-000	1	E-PLUS SERIES, AND E SERIES PUMPS WITH FUSE HOLDER			
L9700700-250	1	SERIES MP PUMP (CIRCUIT BREAKER)			



Nov-04