A Gardner Denver Product

CHEMSTE

CHEMSTEEL SERIES R102 METALLIC



GENERAL DESCRIPTION

Chemsteel pumps are designed to handle common and highly corrosive liquids that must be pumped under pressure. Manufactured to extremely precise tolerance, the Chemsteel pump line prevents system contamination while maintaining the purity and integrity of the liquid being pumped. Its rugged, threesection, o-ring sealed thru-bolt construction provides ease of servicing and parts replacement. Helical gearing offers noise reduction by as much as 10db, while the tandem pumps double the output flow for a single fluid, or with isolation, handle other fluids in direct ratio to the first. Additionally, Chemsteel pumps offer bi-directional operation for applications requiring reversing flow.

LIFE CYCLE/COST OF OWNERSHIP

Pump design and materials selection, together provide the longest life available from a gear pump.

Key attributes include:

- Gear & bearing combinations of metallic and nonmetallic wear surfaces.
- Slotted bearings to lubricate shaft and gear surfaces.
- Hydraulic porting to balance axial thrust and to reduce wear.
- Ample port sizing to reduce the likelihood of cavitation when inlet pressure is marginal.
- Effective housing seals with elastic memory prevent leakage of corrosives.

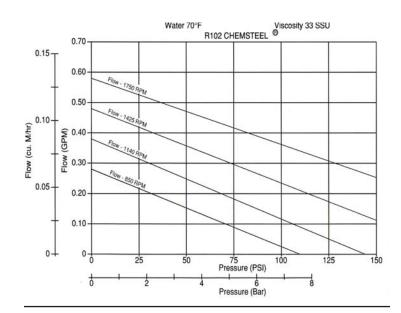
SPECIFIC SOLUTIONS

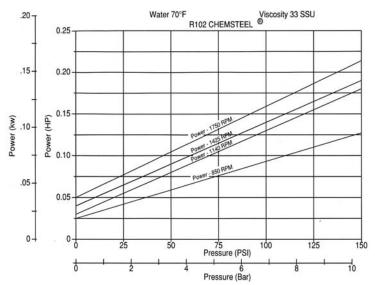
Gear/bearing design allows for "trimming" for optimizing the pump's maximum flow to reach minimum turndown or to match flow to a specific OEM's requirement.

Special materials combinations are available for specific liquids:

- Stainless or Alloy C housing construction.
- Gears available in 316 stainless, Alloy C. Also in Teflon®, and PEEK®.
- Shafts are 316 stainless steel or Alloy C.
- Bearings available in carbon or Teflon®.
- Full range of seal options including lip seal, packing and mechanical designs.

PERFORMANCE





Notes: For continuous service:

Plastic / Plastic gear combinations are limited to 50 psi.

Metal / Plastic gear combinations are limited to 100 psi

FIT

Connections are 1/4" female NPT or BSPT, pump hardware is metric and close couple adapters mount to both NEMA and IEC standard motor frame sizes for world wide acceptance. "Near" dimensional interchangeability offers easy upgrade to Chemsteel pump. The port size is the same as competitive pumps.



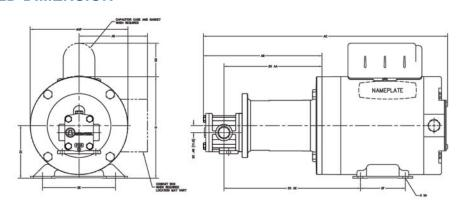
MAINTENANCE

A three-part housing provides easy disassembly and service. Full size bearings match the gear diameter, and eliminate the need for separate wear plates. TFE encapsulating silicone o-ring pump housing seals provide elastic memory to assure an effective long lasting seal and thus avoiding the re-torquing required of pumps using pure TFE. The upper shaft configuration lends itself to in-line pump seal maintenance without the leakage of trapped chemicals from an incompletely drained pump.

To order a CHEMkit®, simply add a "K" to the end of the model number. A repair kit contains the following parts: bearings, gears, o-rings, shafts, keys, c clips, and retaining ring.

MODEL	R102
maximum flow (gpm) @1750 rpm	0.6
theoretical displacement (cc/revolution)	1.9
maximum differential pressure (psig)	110
maximum system pressure (psig)	300
maximum speed (RPM)	1800
maximum fluid temperature	450° F
minimum fluid temperature	-50° F
standard port size	1/4 inch FNPT
weight (lbs)	4

CLOSE-COUPLED DIMENSION

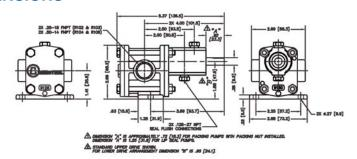


MOUNTED ADAPTER CODE	KIT PART NO.		TOR AME		D1	2E	2	F		н	0	① AP	① xo	AA	AB	① AC	① AD	AE					
C1	M1AD56	MADEO	LH ADEO	MADEO	MADEO	IMADEO	5		Inches	3.50	4.88	3.	00	ø.34	SLOT	6.88	6.63	2.25	6.54	7.92	16.30	-	9.11
		5		millimeters	88.9	124	76	5.2	ø8.6	SLOT	174.8	168.4	57.2	166.1	201.2	414.0	-	231.4					
C2	M1AD45T	M1AD45T	MADAET	MADAET	143TC	145TC	inches	3.50	5.50	4.00	5.00	ø.34	SLOT	6.88	6.63	2.25	6.54	7.92	17.49 18.99	4.57	8.93		
			14310		millimeters	88.9	139.7	102	127	ø8.6	SLOT	174.8	168.4	57.2	166.1	201.2	444.2482.3	116.1	226.8				

MOUNTED ADAPTER CODE	KIT PART NO.	MOTOR FRAME		D1	2E	2F	н	0	① AP	① xo	AA	AB	① AC	① AD	AE
С3	M1AD71E	IEC 71, B14 FACE	inches	2.80	4.41	3.54	ø.28 SLOT	5.14	4.69	-7	6.05	7.43	16.74	4.00	7.82
	MIAD/IE		millimeters	71	112	89.9	ø7 SLOT	130.6	119.1	-	153.7	188.7	425.2	102	198.6
C4	M1AD80E		inches	3.15	4.92	3.94	ø.39 SLOT	6.00	5.69	_	6.05	7.43	16.97	4.51	8.02
			millimeters	80	125	100.1	ø10 SLOT	152.4	144.5	-	153.7	188.7	431	116	203.7

¹ These dimensions vary depending on hp, enclosure, speed and motor manufacturer. Specifications are subject to change without notification

PEDESTAL MOUNT DIMENSIONS



Е G Н J М N 0 R Mechanical Pack Lip Diameter Standard drive Lower drive inches 0.25 0.38 0.92 0.72 1.25 5.36 4.00 3.69 0.63 1.25 0.28 1.88 0.95 2.69 2.69 0.22 2.25 2.88 1.41 millimeters 9.5 23.4 18.3 31.8 136 1 101.6 16.0 31.8 47.6 24 0 68.3 35.8 Notes: Dimension is approximated with packing nut installed

Teflon® is a registered trademark of DuPont, an equivalent fluoropolymer may be used. PEEK® is a trademark of Victrex, an equivalent polyetheretherketone may be used.

* Standard Upper Drive Shown

CH-SP103