
BRONZE ROTARY GEAR PUMPS CARBONATOR MOTOR MOUNTED

MODEL N91060GKC



1/4" NPT PORTS



FEATURES

- n Bronze Body, Stainless Steel Shaft
- n Buna N Mechanical Seal
- n Helical Gears for Quiet Operation
- n Self-lubricating Carbon Bearings
- n Carboantor Motor Mount

GENERAL DESCRIPTION

The carbonator motor mounting uses a circular clamp, similar to a hose clamp, as means of attaching the pump to a specially machined hub on the motor. This concept was first developed for the vending machine industry to pump carbonated beverages in soft drink dispensers. The main advantages are compactness and economy due to the elimination of the adapter casting. Carbonator motors are readily available from electric motor distributors.

The rotary gear pump features an all bronze design and 303 stainless steel shafts with options of non-metallic gears and a variety of shaft seals. The built-in relief valve is available in two options; internal recirculation to suction side or external connection for return line to supply tank.

SUCTION LIFT

For a first start-up, the pump should be primed to avoid dry running. Gear pumps are self-priming, but a foot valve with strainer is recommended at the beginning of the suction line. This will keep the gear chamber primed to insure instant flow when the pump is started. maximum suction lift is 20 feet. The suction line should be as short as possible.

PERFORMANCE

Capacity - Water 60° F 1725 R.P.M.

Pump Series	PSI 2		20 40		60	80	100	
N91	GPM	2.1	1.9	1.8	1.7	1.6	1.5	

LIQUIDS AND TEMPERATURE

Bronze pumps are suitable for water, oil, and mild chemicals in the pH-range from 4-10. Viscous liquids may be handled with carbonator pumps up to a viscosity of 300 SSU. Higher viscosities require a pump speed lower than 1725 RPM, which is currently not available in carbonator motors.

Liquids containing abrasives, solids, powders or pigments are highly detrimental to pump life and must be avoided. The recommended liquid temperature range is from 32°F to 140°F. If more extreme temperature conditions exist, factory should be consulted. Allowing the liquid to freeze in the pump can cause damage.

ROTATION AND RELIEF VALVE

The relief valve is not intended to be a metering or flow control device. Its main purpose is not intended to be a metering or flow control device. Its main purpose is to function as a discharge pressure relief when the spring tension is exceeded by the discharge pressure. Overheating can occur within 5-10 minutes if the discharge line is completely shut off for extended periods.

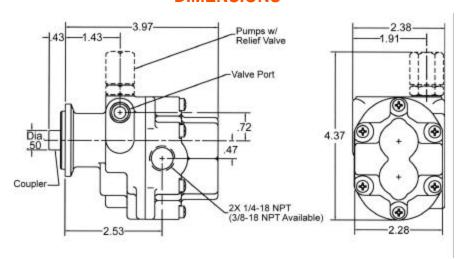
Unless otherwise specified, the pump motor unit is supplied by the factory for shaft rotation clockwise from shaft end. Reversing the motor rotation will reverse the "in" and "out" ports and also requires changing the relief valve location. The relief valve is always on the discharge side in this pump series. The factory pressure setting is 50 PSIG. To increase pressure, turn the relief valve adjusting screw in a clockwise direction.

To reverse single phase motors, find instructions on the inside of the junction box cover or on the name plate of the motor.

BRONZE ROTARY GEAR PUMPS CARBONATOR MOTOR MOUNTED

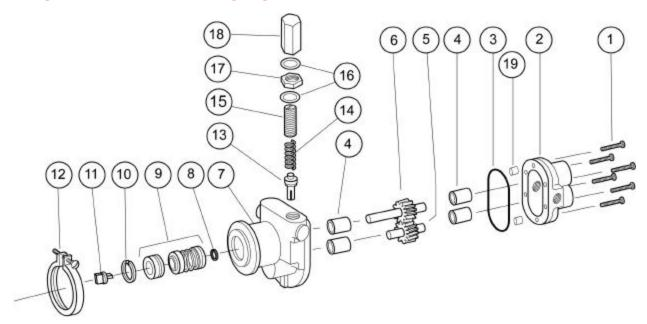


DIMENSIONS



Specifications are subject to change without notice.

EXPLODED VIEW AND PARTS LIST



Pump	1	2	3 ¹	4 ¹	5 ¹	6 ¹	7 ²	8	9 ¹	10	1111	12	13	14	15	16	17	18	19	
No.	Screw	Body	O-Ring	Bearing	ldle	Drive	Cover	Snap	Seal	Snap	Coupler	Clamp	Poppet/	Spring	Adjust.	Fiber	Lock	Valve	Dowel	Repair
					Gear Assy.	Gear Assy.		Ring		Ring			Ball		Screw	Washer	Nut	Nut	Pin	Kit
	6 Req'd	1 Req'd	1 Req'd	4 Req'd	1 Req'd	1 Req'd	1 Req'd	1 Req'd	1 Req'd	1 Req'd	1 Req'd	1 Req'd	1 Req'd	1 Req'd	1 Req'd	2 Req'd	1 Req'd	1 Req'd	2 Req'd	
N91060GKC	5013	9300NB5N-C	9797-033	5024	32979	32977	9305NN4L-C	5373	32584	7639	9175	8840	7640/5809	5806	5766	6966	5774	5767	8885	11969

¹ Repair Kits include items 3, 4, 5, 6, 9 & 11.