


205 SERIES



Features

Handles liquids and solid waste materials up to 2" diameter.

Cast iron pump housing with protective epoxy coating for corrosion resistance

Oil-filled motor housing for lifetime lubrication and rapid heat dissipation

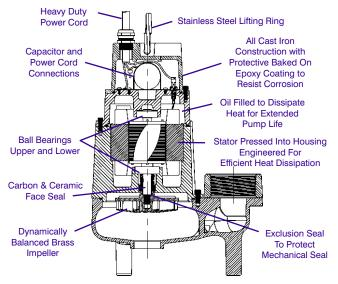
Stainless steel screws, bolts and seal assembly

Mechanical seal (stainless steel spring, nitrile parts, carbon and ceramic faces) for long life and reliability

2 HP ball bearing motor

Exclusion seal

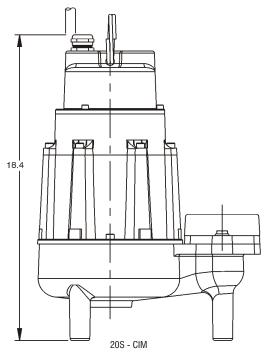
Thermal overload protection on single phase units Capacitor & power cord isolated from oil-filled motor housing for ease of field maintenance Brass impeller

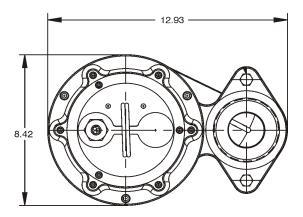


For Residential, Commercial, Industrial and Agricultural use. The Model 20S Series sewage ejector pumps handle liquids and solids up to 2" in diameter. Pumps feature 3" FNPT discharge with a maximum head of 77', heavy duty cast iron construction and stainless steel hardware.



205 Series Sewage Ejector Pump

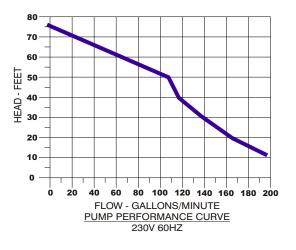




Specifications

										P	UMP P	ERFOR	MANC	E						
MODEL	ITEM	LIST/						MOTOR		(Gallo	ons Per	Minute	@ He	ight)	DISCH. SIZE	SHUT OFF		CRD LGTH	WEIGHT	DIMENSIONS
NO.	NO.	CERT.	HP	VOLTS	Hz	Ph	AMPS	RPM	10'	20'	30'	40'	50'	60'	(Dia. In.)	(Ft.)	PSI	(Ft.)	(Lbs.)	H x L x W (In.)
20S-CIM	520100	UL/CSA	2	230	60	1	17.5	2900	205	168	140	115	90	70	3" FNPT	77	33.3	20	96	19.1 x 13.0 x 8.42
20S-CIM	520130	UL/CSA	2	230	60	1	17.5	2900	205	168	140	115	90	70	3" FNPT	77	33.3	30	98	19.1 x 13.0 x 8.42
20S-CIM	520125	UL/CSA	2	200-208	60	3*	14.5	3100	205	168	140	115	90	70	3" FNPT	77	33.3	20	96	19.1 x 13.0 x 8.42
20S-CIM	520150	UL/CSA	2	230	60	3*	12.6	3100	205	168	140	115	90	70	3" FNPT	77	33.3	20	96	19.1 x 13.0 x 8.42
20S-CIM	520175	UL/CSA	2	460	60	3*	6.1	3200	205	168	140	115	90	70	3" FNPT	77	33.3	20	96	19.1 x 13.0 x 8.42

Continuous Duty Rated — "Little Giant Wastewater pumps arerated continuous duty as long as they are run within the published ratings for thesepumps." *3 phase pumps require control panel



Construction

VUIISLIUULIUII	
Cover	Epoxy CoatedCast Iron
Motor Housing	Epoxy Coated Cast Iron
Impeller Material	Red Brass
Impeller Type	Non-Clog
Volute	Epoxy Coated Cast Iron
Power Cord	14/3, SOW
Mechanical Shaft Seal	Carbon/Ceramic
Fasteners	Stainless Steel
Shaft	Stainless Steel
Bearings	Upper and lower ball
	bearings



Little Giant Pump Co.

PO Box 12010 • Oklahoma City, OK 73157 Phone: 405.947.2511 • Fax: 405.228.1550 E-mail: customerservice@littlegiant.com