# Little GIANT Bump Company

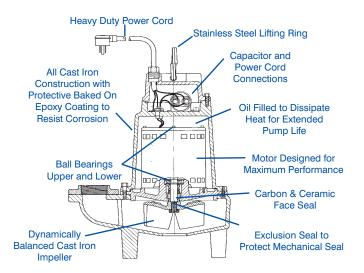
### Dominator Series Sewage Ejector Pump

### 165 SERIES



### **Features**

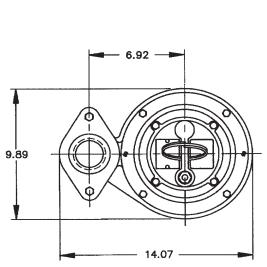
- Handles liquids and solid waste materials up to 2" diameter.
- Cast iron pump housing with protective epoxy coating for corrosion resistance
- Oil-filled motor housing for lifetime lubrication and rapid heat dissipation
- Stainless steel screws, bolts and lifting ring
- Mechanical seals (stainless steel spring, nitrile parts, carbon and ceramic faces) for long life and reliability
- Secondary exclusion seal to help protect mechanical seal
- 1 HP ball bearing motor
- Thermal overload protection
- Permanent split capacitor design on single phase models
- Capacitor & power cord isolated from oil-filled motor housing for ease of field maintenance
- Dynamically balanced two-vane non-clogging impeller with pump-out vanes to protect seal

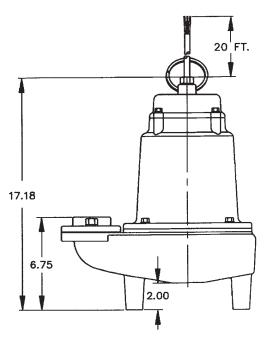


For Residential, Commercial, Industrial and Agricultural use. Pumps feature 3" FNPT discharge with a maximum head of 35', heavy duty cast iron construction and stainless steel hardware.

# Little Clant Pump Co.

## 165 SERIES SEWAGE EJECTOR PUMP



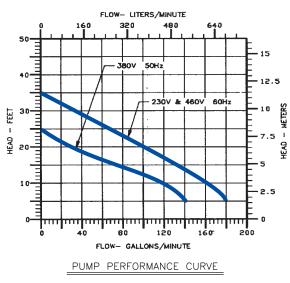


### **Specifications**

MODEL NO.	ITEM NO.	DISCHARGE	SOLIDS SIZE (Dia. In.)	LISTING	HP	VOLTS	PHASE	Hz.	RPM	AMPS/ WATTS	SHUT OFF (Ft.)	P.S.I.	PWR CRD** (Ft.)	WEIGHT (Lbs.)
16S-CIM	514620	3" FNPT	2"	UL/CSA	1	230	1	60	1625	11.0/1900	35'	15.1	20'	88
16S-CIM	514630	3" FNPT	2"	UL/CSA	1	230	1	60	1725	11.0/1900	35'	15.1	40'	88
16S-CIM	514625	3" FNPT	2"	UL/CSA	1	200-208	1	60	1650	11.0/2000	35'	15.1	20'	88
16S-CIM	514720	3" FNPT	2"	UL/CSA	1	230	3*	60	1725	6.3/1550	35'	15.1	20'	88
16S-CIM	514730	3" FNPT	2"	UL/CSA	1	460/380	3*	60/50	1725	3.2/1400	35'	15.1	20'	88
16S-CIM	514740	3" FNPT	2"	CSA	1	575	3*	60	1725	2.5/1400	35'	15.1	20'	88
16S-CIM	514750	3" FNPT	2"	UL/CSA	1	200-208	3*	60	1725	6.8 Amps	35'	15.1	20'	88

Continuous Duty Rated — "Little Giant Wastewater pumps are rated continuous duty as long as they are run within the published ratings for these pumps." \*3 phase pumps require control panel to operate

\*\*Without plug



### Construction

Motor Housing	Epoxy Coated Cast Iron					
Impeller Material	Epoxy Coated Cast Iron					
Impeller Type	Two Vane, non-clog					
Volute	Epoxy Coated Cast Iron					
Power Cord	16/3, STW					
Mechanical Shaft Seal	Nitrile Parts with					
	Carbon/Ceramic Faces					
Fasteners	Stainless Steel					
Shaft	Stainless Steel					
Bearings	Upper and lower ball					
_	bearings					



**ISO 9001 CERTIFIED** 

### Little Giant Pump Co.

PO Box 12010 • Oklahoma City, OK 73157 Phone: 405.947.2511 • Fax: 405.228.1550 E-mail: customerservice@littlegiant.com