


Oscillating Pumps



Product Overview

Oscillating pumps are self-priming, corrosion resistant, have no dynamic seals and are constructed from FDA accepted materials.

Typical applications include film and microfilm processors; litho and graphic arts plate processors; detergent dispensing, chemical mixing, medical, scientific and laboratory equipment.

These pumps are intended for replenishing, transfer and circulating installations.

Oscillating Pump Operation: An elastomeric impeller extends through a spring and armature and into an electric coil. A diode in the circuit feeds DC impulses to the electrical coil 60 times per second. Each pulse draws the armature and impeller forward against the spring, causing the impeller to pump a volume of liquid out through the outlet port. The spring then returns the armature and impeller to their starting position, drawing liquid through the inlet. A valve in the impeller prevents backflow of liquid.

Typical OEM applications include film processors, Laser and x-ray cooling systems, medical, scientific, laboratory and silver recovery equipment. Magnetic drive centrifugal pumps must be used where flooded suction conditions exist.

Pump Specifications:

Flow Rates: Generally range from 0.2 to 0.8 gpm – refer to performance curve. Actual flow may be higher and may vary from pump to pump. Due to this inherent characteristic, these pumps are not normally intended for metering.

Discharge Head: To 8.3 feet (on standard models) **Self-Priming:** To 48 inches (on standard models)

Fluid Temperature: To 104°F (40°C)

Weight: Approximately 1 lb.

Motors: For AC, requires diode (included with listed models). For DC, requires pulsed voltage (on & off approximately 50 to 60 times per second).

Agency Approvals: Most models listed in charts provided herein bear the UL Recognized Component Mark for the United States and Canada (except 14925 Series "Lab" models). Most models also have FDA listed wetted materials of construction for use in food consumable applications. NSF materials are also available. Please consult factory for details on specific models.

Materials in Contact with Solution: EPT/EPDM, FKM, Butyl, and Glass-Reinforced Polypropylene,

Refer to the <u>Chemical Resistance Charts</u> under Product Resources on GRI's website to help determine compatibility. (Use only elastomers with "A" rating for standard oscillating pumps.)

For aggressive-chemistry applications, contact GRI for special Glass-Ball Center Valve Oscillating Pumps (U.S. Patent 5,567,131).

OEM Options:

Valve Styles



To modify the priming or performance characteristics of the pump, two valve options are available: poppet valve or 2-piece valve. The poppet valve provides the best priming capability and more positively prevents backflow through the pump. The 2-piece valve generally delivers higher flows than the poppet valve.

Note: Valves are utilized on the discharge side of the pump. However, to more closely meet a customer's specifications, valves can be used on both the inlet and outlet side.

Tubing Connectors



15467-004 1/8" - 3/16" I.D. Tubing



Tubing Connectors - 15467-006 1/4" I.D. Tubing



11356-000 3/8" I.D. Tubing



117933/8" I.D. Tubing
11973-000 (Polypropylene – Black)
11973-006 (Glass-Filed Noryl® – Gray)



11252-000 1/2" I.D. Tubing



11687 1/2" I.D. Tubing 11687-000 (Polypropylene - Black) 11687-002 (Glass-Filled Noryl® - Gray)



15467-003 1/8" - 3/16" I.D. Tubing



15467 1/4" I.D. Tubing



15467-002 3/8" I.D. Tubing



15467-001 1/2" I.D. Tubing

Coils, Leads and Terminals




Generally, electrical coils are available in 115V or 220V and 60 Hz. However, pumps have been supplied with 115V or 220V, 50 Hz coils, and with 12, 24, and 48 volt AC coils. In addition, coils can be constructed with different power capabilities to more effectively meet customer's duty cycle needs.

Leads can be up to 6 feet long with any termination. Most common are 6 inch leads with 1/4 inch male spade terminals.

Mounting Options

The oscillating pump can be provided with three mounting styles. The rubber mount design is more compact and less expensive; however, flow rate, priming capability and discharge head are lower than the spring mounted pumps. The spring mounted model is more efficient and transmits less vibration to the mounting structure.



Rubber Mount



Spring Mount with Base



Spring Mount

Features:

- Corrosion resistant
- · Dry run capability
- Hydraulically efficient
- Quiet operation

- No shaft seals
- Flexible mounting and body discharge positions
- · Low current draw and heat rise
- NSF certified models available

OEM Options:

GRI's goal is to meet your special needs, whether it's modifying a current product or designing a new pump according to your exact specifications. Our technical sales staff and engineering department are uniquely structured to quickly evaluate your application and create a solution specific to your pumping needs. Please contact us to discuss a custom engineered solution to meet your pumping needs.

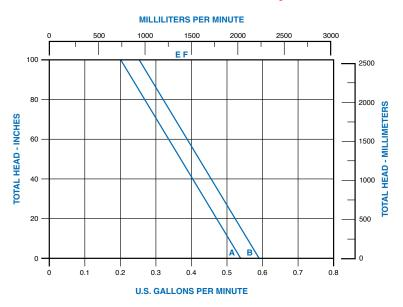


Specifications	
Flow Rates	0.2 to 0.8 gpm. Refer to performance curve. Actual flow may be higher and may vary from pump to pump. Due to this inherent characteristic, these pumps are not normally intended for metering.
Discharge Head	To 8.3 feet (on standard models).
Self-priming	To 48 inches (on standard models).
Fluid Temp. Max	104°F (40°C)
Weight	Approx. 1 lb

Materials in contact with solution / OEM options	
Connectors	Glass-Reinforced Polypropylene.
Impeller	EPT, FKM, Butyl
Discharge Check Valve	EPT, FKM, Butyl

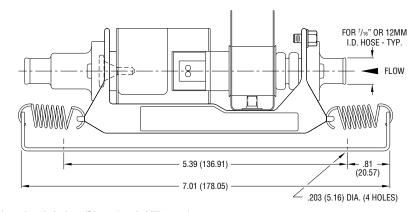
- Refer to the Chemical Resistance Section to help determine compatibility. (Use only elastomers with "A" rating for standard oscillating pumps.)
- For aggressive-chemistry applications, contact GRI for special Glass-Ball Center Valve Oscillating Pumps (U.S. Patent 5,567,131).

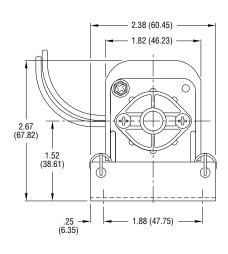
Motor specifications / OEM options	
Motor Specs	 115V, 230V50/60 Hz AC requires diode DC requires pulsed voltage (on & off approximately 50-60 times/sec.
Features	
Self-priming	No dynamic seals
Compact	Lightweight
Economical	Can operate continuously
Moisture & corrosion resistant coiL	Outlet valve styles: Poppet - prevents backflow thru pump
Outlet valve styles: 2-Piece - allows higher flow; no backflow prevention	Leaf Spring - extremely quiet





Leaf Spring Model - Typical Dimensions





Dimensions in Inches (Dimensions in Millimeters)



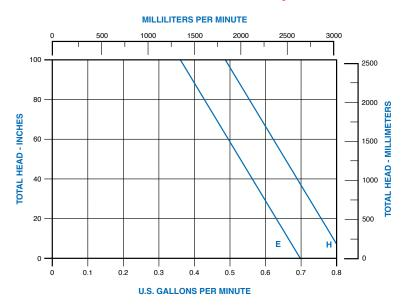
Specifications	
Flow Rates	0.2 to 0.8 gpm. Refer to performance curve. Actual flow may be higher and may vary from pump to pump. Due to this inherent characteristic, these pumps are not normally intended for metering.
Discharge Head	To 8.3 feet (on standard models).
Self-priming	To 48 inches (on standard models).
Fluid Temp. Max	104°F (40°C)
Weight	Approx. 1 lb


Materials in contact with solution / OEM options	
Connectors	Glass-Reinforced Polypropylene.
Impeller	EPT, FKM, Butyl
Discharge Check Valve	EPT, FKM, Butyl

- Refer to the Chemical Resistance Section to help determine compatibility. (Use only
 elastomers with "A" rating for standard oscillating pumps.)
- For aggressive-chemistry applications, contact GRI for special Glass-Ball Center Valve Oscillating Pumps (U.S. Patent 5,567,131).

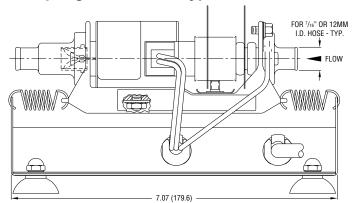
Motor specifications / OEM options	
Motor Specs	 115V, 230V50/60 Hz AC requires diode DC requires pulsed voltage (on & off approximately 50-60 times/sec.
Features	

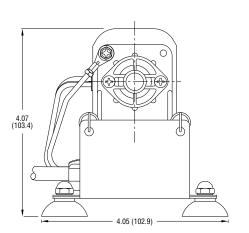
Features	
Self-priming	No dynamic seals
Compact	Lightweight
Economical	Can operate continuously
Moisture & corrosion resistant coiL	Outlet valve styles: Poppet - prevents backflow thru pump
Outlet valve styles: 2-Piece - allows higher flow; no backflow prevention	Leaf Spring - extremely quiet





Leaf Spring Lab Model - Typical Dimensions





Dimensions in Inches (Dimensions in Millimeters)



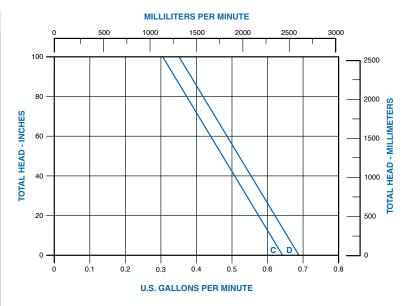
Specifications	
Flow Rates	0.2 to 0.8 gpm. Refer to performance curve. Actual flow may be higher and may vary from pump to pump. Due to this inherent characteristic, these pumps are not normally intended for metering.
Discharge Head	To 8.3 feet (on standard models).
Self-priming	To 48 inches (on standard models).
Fluid Temp. Max	104°F (40°C)
Weight	Approx. 1 lb


Materials in contact with solution / OEM options	
Connectors	Glass-Reinforced Polypropylene.
Impeller	EPT, FKM, Butyl
Discharge Check Valve	EPT, FKM, Butyl

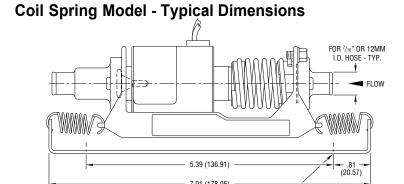
- Refer to the Chemical Resistance Section to help determine compatibility. (Use only elastomers with "A" rating for standard oscillating pumps.)
- For aggressive-chemistry applications, contact GRI for special Glass-Ball Center Valve Oscillating Pumps (U.S. Patent 5,567,131).

Motor specifications / OEM options	
Motor Specs	 115V, 230V50/60 Hz AC requires diode DC requires pulsed voltage (on & off approximately 50-60 times/sec.
Features	
0.16	N 1 1

Features	
Self-priming	No dynamic seals
Compact	Lightweight
Economical	Can operate continuously
Moisture & corrosion resistant coiL	Outlet valve styles: Poppet - prevents backflow thru pump
Outlet valve styles: 2-Piece - allows higher flow; no backflow prevention	Spring styles: Coil Spring - higher flow & efficiency, greater priming ability







2.33 (59.18) 1.52 (38.61) 2.55 (6.35)

2.38 (60.45)

Dimensions in Inches (Dimensions in Millimeters)

∠ .203 (5.16) DIA. (4 HOLES)



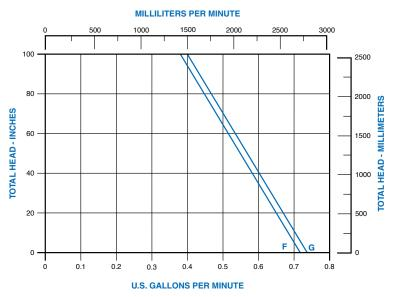
Specifications	
Flow Rates	0.2 to 0.8 gpm. Refer to performance curve. Actual flow may be higher and may vary from pump to pump. Due to this inherent characteristic, these pumps are not normally intended for metering.
Discharge Head	To 8.3 feet (on standard models).
Self-priming	To 48 inches (on standard models).
Fluid Temp. Max	104°F (40°C)
Weight	Approx. 1 lb

Materials in contact with solution / OEM options	
Connectors	Glass-Reinforced Polypropylene.
Impeller	EPT, FKM, Butyl
Discharge Check Valve	EPT, FKM, Butyl

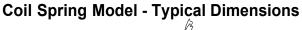
- Refer to the Chemical Resistance Section to help determine compatibility. (Use only
 elastomers with "A" rating for standard oscillating pumps.)
- For aggressive-chemistry applications, contact GRI for special Glass-Ball Center Valve Oscillating Pumps (U.S. Patent 5,567,131).

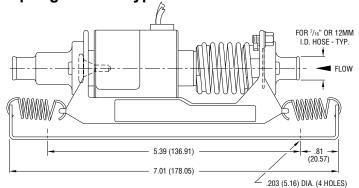
Motor specifications / OEM options		
Motor Specs	 115V, 230V50/60 Hz AC requires diode DC requires pulsed voltage (on & off approximately 50-60 times/sec. 	
Features		

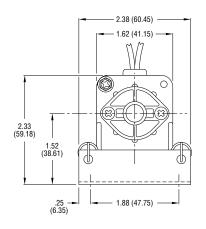
Features	
Self-priming	No dynamic seals
Compact	Lightweight
Economical	Can operate continuously
Moisture & corrosion resistant coiL	Outlet valve styles: Poppet - prevents backflow thru pump
Outlet valve styles: 2-Piece - allows higher flow; no backflow prevention	Spring styles: Coil Spring - higher flow & efficiency, greater priming ability











Dimensions in Inches (Dimensions in Millimeters)