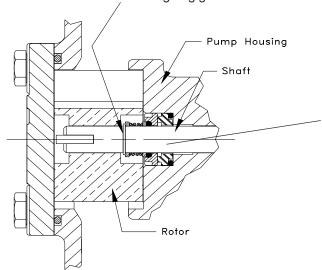
8825 Aviation Drive Fort Wayne, Indiana USA 46809 Tel 260 747-7524 Fax 260 747-3159

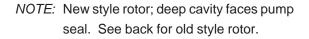
www.tuthill.com

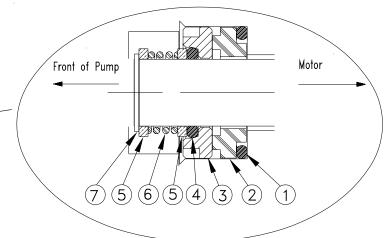
1200KTF6446 SEAL ASSEMBLY

CHECK THE SHAFT ON YOUR PUMP TO DETERMINE IF IT HAS A "FACTORY CUT" GROOVE FOR A RETAINING RING.

A. Yes. Shaft has a retaining ring groove.





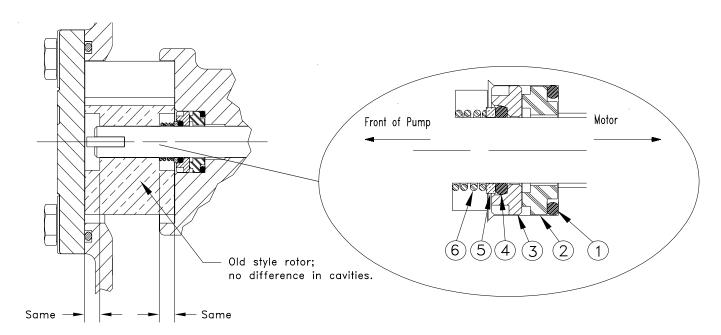


Item	Part No.	Description	Qty.
1	1200F6576	Big O-ring	1
2	1200F6555	Black, Carbon	1
3	1200F6560	White, Ceramic	1
4	800F4449	Small O-ring	1
5	1200H0592	Washer	2
6	1200F6570	Spring	1
7	1200F6669	Retaining Ring	1

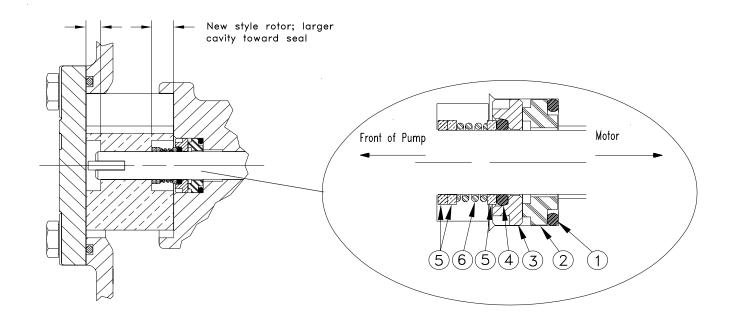
INSTALLATION HINTS

- 1. Pump housing and shaft must be clean and free of defects.
- 2. Mating surfaces of black and white seal pieces must be clean.
- 3. Lubricate O-rings before installation.
- 4. Place big O-ring over shaft into pump housing cavity.
- 5. Place black carbon piece on shaft and push up against big O-ring.
- 6. If pump leaks out the weep hole after installing new seal, remove and inspect shaft, pump cavity and seal components for dirt or damage. Also, make sure big O-ring (1) is positioned correctly. Replace any damaged seal components, clean and reinstall. If leakage still occurs, your shaft or pump housing may be damaged or worn out. Take pump to an authorized service center for repair.

B. No. Shaft has no retaining ring groove (pumps built before 11/92).



Item	Part No.	Description	Qty.
1	1200F6576	Big O-ring	1
2	1200F6555	Black, Carbon	1
3	1200F6560	White, Ceramic	1
4	800F4449	Small O-ring	1
5	1200H0592	Washer	1
6	1200F6570	Spring	1



Item	Part No.	Description	Qty.
1	1200F6576	Big O-ring	1
2	1200F6555	Black, Carbon	1
3	1200F6560	White, Ceramic	1
4	800F4449	Small O-ring	1
5	1200H0592	Washer	3
6	1200F6570	Spring	1