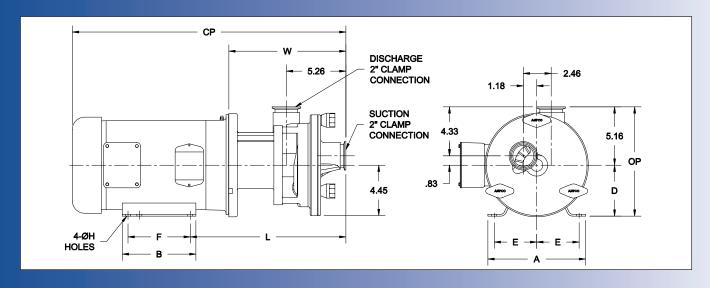
DATA SHEET

MODEL SP-210 2x2





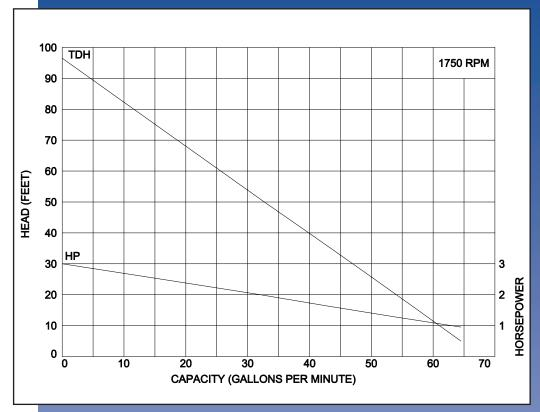
1	TEFC MOTO	R		DIMENSIONS IN INCHES (For Reference Only)							APPROX WEIGHT			
HP	RPM	FRAME	A (typ)	B (typ)	D	E	F	ЮH	L	W	СР	0P	(LBS)	
3	1750	182TC	8-5/8	6-1/2	4-1/2	3-3/4	4-1/2	13/32	13.66	10.28	23.95	9.66	115	
5	1750	184TC	8-5/8	6-1/2	4-1/2	3-3/4	5-1/2	13/32	13.66	10.28	23.95	9.66	125	

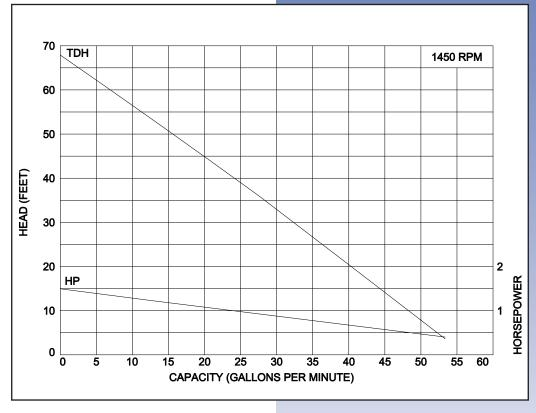
PART NAME	STAINLESS STEEL
Casing, Cover & Impeller	316L Stainless
Stub Shaft	316L Stainless
Adapter	304 Stainless



Curves show approximate characteristics based on clear 68° water.
Rated point is guaranteed.

SP-Series pumps have standard stainless steel adapters and silicon carbide vs. carbon seals.





SP pumps are in conformance with 3A sanitary standards for centrifugal and positive rotary pumps for milk and milk products, Number 02-10.

SP-Series pumps have a standard 32RA (150 grit) finish, on all product contact surfaces.

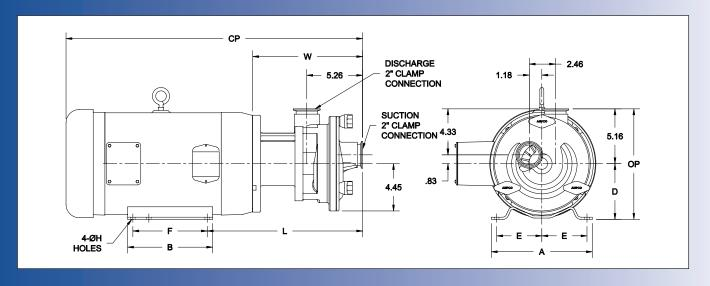
Ampco Pumps Company

Milwaukee, Wisconsin PHONE (414) 643-1852 FAX (414) 643-4452

DATA SHEET

MODEL SP-215 2x2





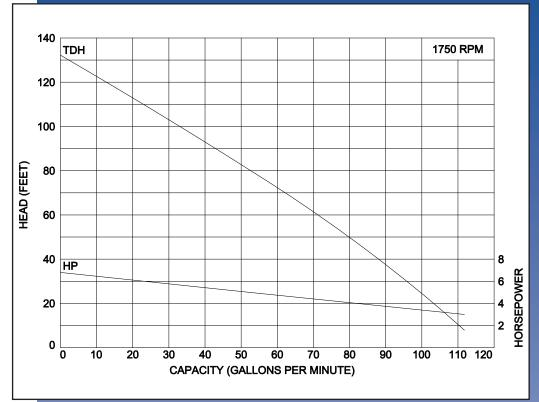
1	TEFC MOTO	R		DIMENSIONS IN INCHES (For Reference Only)							APPROX WEIGHT			
HP	RPM	FRAME	A (typ)	B (typ)	D	E	F	ЮH	L	W	СР	0P	(LBS)	
7.5	1750	213TC	9-1/2	8	5-1/4	4-1/4	5-1/2	13/32	14.53	10.28	25.54	10.76	180	
10	1750	215TC	9-1/2	8	5-1/4	4-1/4	7	13/32	14.53	10.28	26.69	10.76	190	

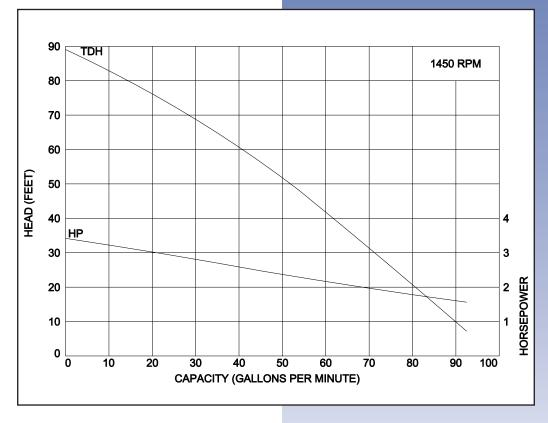
PART NAME	STAINLESS STEEL				
Casing, Cover & Impeller	316L Stainless				
Stub Shaft	316L Stainless				
Adapter	304 Stainless				



Curves show approximate characteristics based on clear 68° water.
Rated point is guaranteed.

SP-Series pumps have standard stainless steel adapters and silicon carbide vs. carbon seals.





SP pumps are in conformance with 3A sanitary standards for centrifugal and positive rotary pumps for milk and milk products, Number 02-10.

SP-Series pumps have a standard 32RA (150 grit) finish, on all product contact surfaces.

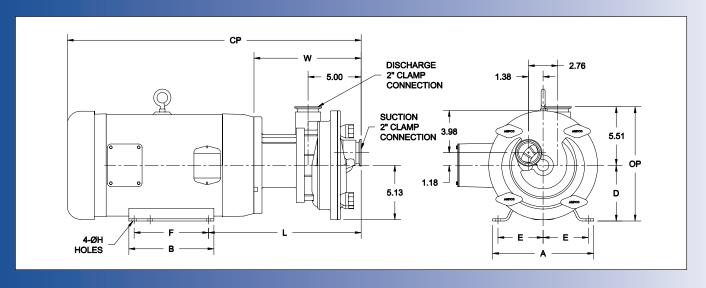
Ampco Pumps Company

Milwaukee, Wisconsin PHONE (414) 643-1852 FAX (414) 643-4452

DATA SHEET

MODEL SP-220 2x2





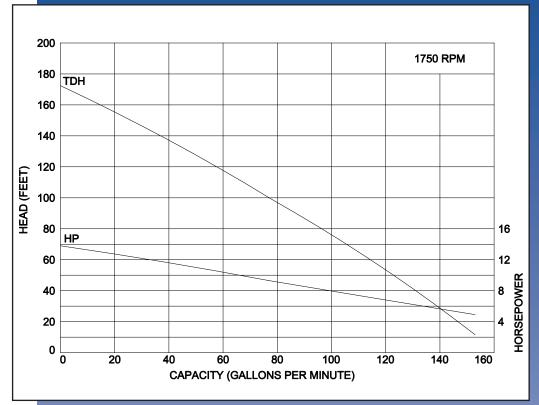
1	TEFC MOTO	R		DIMENSIONS IN INCHES (For Reference Only)							APPROX WEIGHT			
HP	RPM	FRAME	A (typ)	B (typ)	D	E	F	ЮH	L	W	СР	0P	(LBS)	
10	1750	215TC	9-1/2	8	5-1/4	4-1/4	7	13/32	14.34	10.09	26.50	10.84	195	
15	1750	254TC	11-1/2	11-1/2	6-1/4	5	8-1/4	17/32	14.34	10.09	27.66	11.84	305	

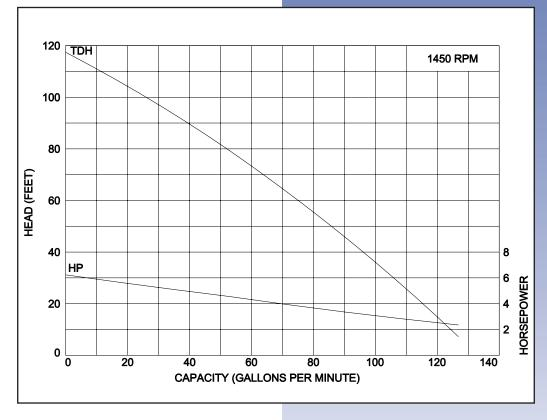
PART NAME	STAINLESS STEEL
Casing, Cover & Impeller	316L Stainless
Stub Shaft	316L Stainless
Adapter	304 Stainless



Curves show approximate characteristics based on clear 68° water.
Rated point is guaranteed.

SP-Series pumps have standard stainless steel adapters and silicon carbide vs. carbon seals.





SP pumps are in conformance with 3A sanitary standards for centrifugal and positive rotary pumps for milk and milk products, Number 02-10.

SP-Series pumps have a standard 32RA (150 grit) finish, on all product contact surfaces.

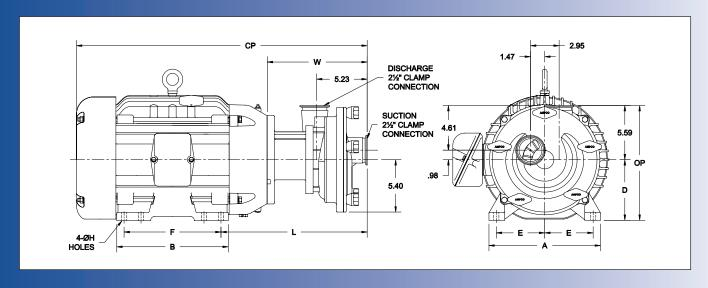
Ampco Pumps Company

Milwaukee, Wisconsin PHONE (414) 643-1852 FAX (414) 643-4452

DATA SHEET

MODEL SP-225 21/2 X 21/2





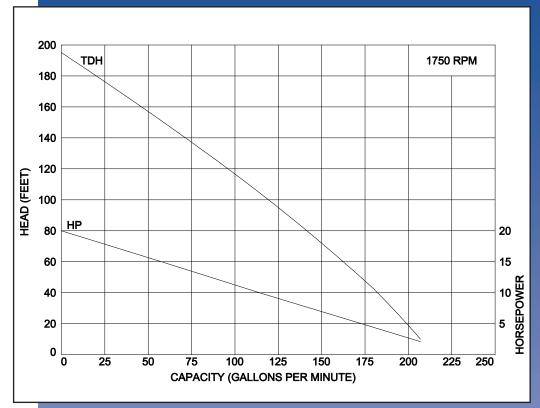
1	TEFC MOTO	R		DIMENSIONS IN INCHES (For Reference Only)							APPROX WEIGHT			
HP	RPM	FRAME	A (typ)	B (typ)	D	E	F	ЮH	L	W	СР	0P	(LBS)	
15	1750	254TC	11-1/2	11-1/2	6-1/4	5	8-1/4	17/32	15.03	10.28	27.85	13.32	345	
20	1750	256TC	11-1/2	11-1/2	6-1/4	5	10	17/32	15.03	10.28	29.94	13.32	368	

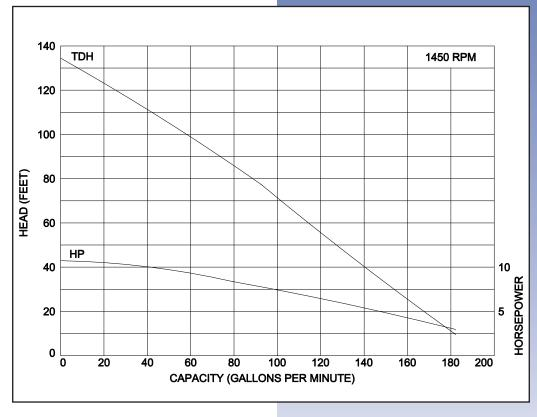
PART NAME	STAINLESS STEEL
Casing, Cover & Impeller	316L Stainless
Stub Shaft	316L Stainless
Adapter	304 Stainless



Curves show approximate characteristics based on clear 68° water.
Rated point is guaranteed.

SP-Series pumps have standard stainless steel adapters and silicon carbide vs. carbon seals.





SP pumps are in conformance with 3A sanitary standards for centrifugal and positive rotary pumps for milk and milk products, Number 02-10.

SP-Series pumps have a standard 32RA (150 grit) finish, on all product contact surfaces.

Ampco Pumps Company

Milwaukee, Wisconsin PHONE (414) 643-1852 FAX (414) 643-4452